

1120

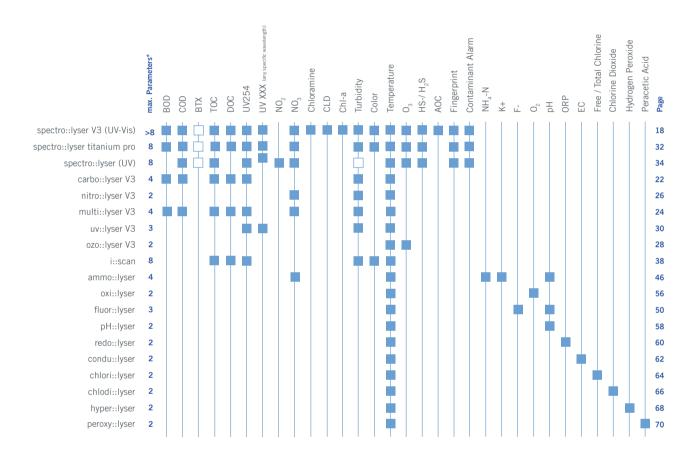
AOC

Fingerprints

Contaminant Alarm

## Parameter & Product Overview

This is an overview of all the products and their respective parameters. Take a look at the parameters that you need to measure and choose the right product for your application. Further information can be found on the stated page number.



<sup>\*</sup> The number of parameters is depending on the specific configuration of the monitoring system.



### **Table of Contents**

peroxy::lyser

Who is s::can	3 – 6	Terminals	72 – 77
Foreword		con::cube V3 con::lyte eco/pro	
		con::nect V3	
Parameter Overview	7 – 13	_	
Why do we measure		Software	78 – 87
How do we measure			
The s::can solution		moni::tool	
		vali::tool	
		ana::tool	
Spectrometer Probes	14 – 35	visu::tool	
		moni::app	
spectro::lyser™ V3			
carbo::lyser™ V3		System Configuration	88-91
multi::lyser™ V3		System Comiguration	86- 91
nitro::lyser™ V3			
ozo::lyser V3		con::cube	
uv::lyser V3		con::lyte	
spectro::lyser™ titanium pro spectro::lyser™ UV		con::nect	
Spectroyser ov			
		pipe::scan	92 – 97
i::scan	36 – 41		
		pipe::scan	
i::scan			
		<b>Monitoring Stations</b>	98 – 107
Ionselective Probes	42 – 51	Monitoring Stations	98 - 107
		micro::station	
ammo::lyser™		nano::station	
fluor::lyser			
		<b>Spare Parts &amp; Accessories</b>	108 – 119
Physical Probes	52 – 71		
		_	
oxi::lyser <sup>TM</sup>		Services & Solutions	100 100
pH::lyser redo::lyser		Services & Solutions	120 – 123
condu::lyser			
chlori::lyser			
chlodi::lyser			
hyper::lyser			



The s::can management team.
Pictured, from left:
Robert Wurm, CSO; Christoph Wagner,
CIO; Michael Steiner, General Manager;
Thomas Lederer, COO.

#### A warm welcome to s::can

You are holding in your hands the catalogue from s::can GmbH - the first complete catalogue of online instruments for water quality monitoring. What makes this catalogue so special? The same thing that makes s::can special: s::can is the only firm in the world that has given its heart and soul to online water quality measurement. Since our foundation, nothing else has come out of our development department, nothing else has come out of our production sites, so now nothing else goes into our catalogue. We only ever become involved in technologies that are in line with this focus. This focus is unique in the world.

We are of the opinion that the time has come for reliable, simple, intelligent and inexpensive submersible probes for online water quality monitoring.

#### s::can GmbH

Founded in Vienna, Austria in 1999, since November 2020 part of Badger Meter, Inc., subsidiaries in the USA, France, Spain and Mexico, offices in China, Italy and Portugal.

#### Focus:

Research, development and production of innovative measuring instruments for online water quality monitoring.

#### Mission:

s::can offers a complete set of accurate, reliable, low-maintenance and inexpensive measuring instruments for comprehensive and time—resolved water quality monitoring. We consider online water quality monitoring the essential basis for the monitoring of any natural water bodies and for the economically and ecologically optimised operation of waste water treatment plants, drinking water works and industrial plants. Such monitoring and optimisation can help minimise the emission of pollution and hazardous substances into the environment thus helping to secure optimum water quality for human consumption at best possible economic efficiency.



### Intelligent. Optical. OnLine.

#### **Our Services & Our Guarantees**

Whether it is a simple pH sensor or a complex spectral probe, s::can measuring instruments are intelligent and compatible with each other in s::can systems and with third-party systems. They can all communicate with all terminals, they can also be operated without a terminal and they can even be integrated directly into your control system without an extra terminal. They are always operated by the same software, viewed on the same display and installed, set up, calibrated and maintained in the same way. They have a comprehensive repertoire of self-diagnosis functions that are always executed automatically and they inform you immediately in plain language if deviations from optimum operation occur. All this is always done in the same way so that you only have to familiarise yourself once with the very intuitive s::can software and then you can operate all s::can instruments.

#### **Optical**

Organically developed, constantly tried and tested, and often proven: Optical works best. It doesn't matter whether it is COD, TOC, NO3, NO2, TSS, turbidity, dissolved oxygen, or many others besides. Whenever an optical method is available, we use it; when not, we develop one. Optical methods are the most reliable, the simplest, have the lowest cost, and, above all, they are usually the most accurate.

If ever a measurement is impossible by optical methods, then we just use the best alternative method that comes closest to our focus. For example, in our ammo::lyser<sup>TM</sup> the ammonium is measured using a combination of electrodes which is acknowledged as the best to date for a pH and potassium compensated ammonium measurement. With the ammo::lyser<sup>TM</sup>, we have also set the standards, won in practically all tests against comparable instruments and ensured that the ammo::lyser<sup>TM</sup> is now regularly used in the biggest projects everywhere in the world.

#### OnLine & InSitu

We postponed the issue of this catalogue until our parameter range was complete, at least regarding typical applications in the areas of water, waste water, environmental monitoring, and industrial applications. We waited until we had developed an absolutely state of the art measuring instrument for each individual parameter. It is our firm conviction that each of those instruments cannot be bettered today in terms of performance, quality and cost.

On top of this there are our fully modular compact measuring stations that combine these instruments into an organic whole. They present a complete solution whose modules the user only has to connect ("plug-and-measure") in order to receive at no extra cost a previously unheard of variety of immediately available information and parameters.

For instance the combination of the parameters COD-BOD-NO3-NH4-NO2-TSS-pH can be measured with only 2 s::can probes and 1 terminal, replacing an entire container of conventional cabinet analysers and thereby revolutionising water and waste water monitoring around the world.

We are proud of having created all this in less than 10 years and also to have set new standards in water monitoring along the way. For example, in 2000 when we brought our first spectro::lyser™ to the market we established online UV spectrometry in sensor format in the marketplace years ahead of the competition. Today, with well over 10000 systems sold, we are the undisputed global market leader in this segment and can continue to call ourselves the technological leader.

#### Our Services & Our Guarantees

#### About our prices

Have you ever been annoyed with a cheap printer that you just bought, only to find that the first time you had to change the ink cartridge it cost almost as much as the printer itself? Unfortunately a similar trend can be detected in the sector of water quality measurement technology - but not at s::can.

s::can does not try to make its profits from the sale of "consumables" such as reagents, consumable parts and the like, thereby hitting the customer with unexpected costs. s::can is not a "consumables company". The consumables strategy contradicts our principles of fairness in the customer relationship and the importance we ascribe to running an ecologically sustainable business. Our business is simpler. We make our living from the sale of our measuring instruments. Most of our instruments are designed in such a way that they need no consumables at all and, if they do (e.g. with ISE probes), then they are designed in such a way that the use of consumables is in the region of the technically feasible minimum, and the consumables required can be purchased in the smallest possible units at the most keenly calculated prices. The advantage is obvious. The operating costs of our instruments are typically close to zero or a small fraction of that of our competitors. In terms of "total cost of ownership", many of our instruments are already the best price to buy, and after 3 years or 5 years at the latest, all of our instruments are unrivalled economically. May we give you an estimated calculation for your application?

#### Cost Guarantee - No surprises over many years

Within the framework of individual service contracts and for an annual fee we will be happy to give you a guarantee to cover all costs that might arise in the operation of our instruments, beyond our comprehensive standard guarantees. For 3 years, 5 years or even 10 years. Whenever you compare our instruments with the instruments of other manufacturers, ask the other manufacturer to give you a guarantee to cover the operating costs over lengthy periods. You will be amazed how much less expensive s::can measuring instruments are to operate.

Our services + Our guarantees

= your benefit

### Quality Guarantee - No one can do more for optimum quality

The effort that we make in controlling quality in production is probably unique. Just visit us at our factory in Vienna, Austria, and we will be happy to show you our production plant and our QS system. As a result of our focus on allowing only reliable, simple and at the same time intelligent sensors be part of our measuring systems, we can give guarantees that were previously unheard of in our sector. For instance, we guarantee our optically operated sensors for up to 3 to 5 years. We give a minimum 2 year full guarantee on all other sensors – apart from consumables, but we can even cover those up to 100% within the Cost Guarantee.

## "CleanData" Guarantee - And you can focus on your own job

Within service contracts we will also be happy to give functionality and availability guarantees. That extends to the "CleanData" concept. Here our local partners handle the installation, setup, calibration and maintenance of your instruments and we send you regular reports about the instruments' performance, and can automatically give you service recommendations if you grant us remote access to the measuring system. Our "Support" department will even inform you about any special features of your application if that is what you want and is available to discuss the causes of any deviations. So you can keep your mind free of the measuring instrument, which is really a side issue for you, and dedicate yourself once more to your central tasks.

## Environmental Guarantee - Monitoring the environment, not polluting it

Our measuring instruments are constructed so as not to use any chemicals or leave any waste. Most s::can instruments operate for many years without consuming any replacement or spare parts. Virtually no environmentally harmful processes or chemicals are used in manufacture. Every one of our instruments and also our entire range of instruments leaves a truly negligible "ecological footprint" compared with traditional laboratory, quick test and analyser technology.

### Water Quality Parameters

#### Correlation with laboratory parameters

It is an understandable requirement of users and also of monitoring bodies with legal duties to check the accuracy of measurement of online sensors compared to standardised reference methods in the laboratory. This check is indispensable – but often not trivial – in particular with measurements that are intended to check the compliance to emission limits.

The total error of measurement results from a) representativity of sample taken, compared to the online sensor, b) changes in the sample as a result of transportation and storage and, c) lab analysis errors, easily adding up to as much as 20% of the true value. This is for sure greatly depending on the parameter and application, but occurs even when the work is done most cleanly. The online measurement value is very often higher than the laboratory value since part of the target substance is often lost during handling. We have documented many examples where, despite the use of quality-controlled reference methods, parameters such as BOD, COD, NO3-N, and TSS or TS were systematically 10 -20% higher compared to laboratory measurements. These values were taken for calibration of the online sensor so as a result all the following measurements were too low by this percentage. Which might not be a major problem for process control, since all that matters there is good dynamics and stability, but is unacceptable for compliance monitoring. In our experience a correlation of 90% to 95% can normally be achieved between the online sensor and the laboratory, but just to achieve this takes a lot of specialist knowledge and experience, not least regarding sample taking and sample transportation. We are very happy to support our customers to achieve the best possible results with our comprehensive experience.

The pioneering (and currently world's only) international standard for assessing online measuring instruments for water quality monitoring is ISO 15839. We see this standard as a major step towards objective assessment of the quality of online water measurement instruments and we are already gradually moving to having all our instruments tested in this manner. As soon as approved research institutes are granted the authority to issue inspection certificates, we will show these in our specifications.

In recent years many countries have witnessed a change of paradigm towards the recognition of online methods and instruments often in acknowledgement of the tremendous operational advantages to be gained from continuously measuring dynamic values.

With more than 20 years of experience in the field of comparative studies, after over 100 technical commissionings and approvals, and with about a dozen tests always in progress in many countries of the world, s::can can offer you the best possible support in your comparative studies. We know what counts, even in the most varied applications that can occur in water management. Our feasibility studies and calibration reports are well known throughout the sector, are worked out meticulously and independently by the scientists in our "Support" department using recognised methods, and turned out to be critical several times because of the commitment of this department to quality and objectivity without the pressure to sell.

#### Parameter Overview

#### "Why do we measure"

The goal of quality monitoring various natural waters and drinking waters is the reduction of harmful effects to our environment and our human health. This aim has to fulfil various guidelines that are defined in official ecological and drinking water quality regulations. Because of the continuous efforts to improve the quality of natural waters, to reduce the health risks of water consumers and to optimise the efficiency of drinking water treatment, the requirements for process technology and for quality control of water are ever increasing.

Therefore reliable monitoring stations that provide continuous data are an essential component in the drinking water supply and the environmental protection - both for the dynamic process control as well as for continuous monitoring of the water quality. In environmental monitoring as well as in drinking water production s::can monitoring stations have been in use for many years. Their technological and methodological quality standards have set new boundaries with regards to measurement performance and have often opened up completely new opportunities for drinking water security and environmental protection.



#### "How do we measure"

All s::can instruments can be operated according to the "plug & measure" principle: With a simple plug connection, which provides power supply and data communication, the s::can sensors are connected to s::can terminals and are ready for use immediately. All s::can instruments are pre-calibrated ex works. The s::can terminals are equipped with the respective connectors (fully compatible interfaces) and the software for operation the s::can probes and sensors.

All s::can measurement systems consisting of standardised s::can products are ready for use without the need for complex initial procedures on site (no wiring, no long settings, no initial calibrations etc.). The "Plug & Measure" principle avoids complex installation procedures on site and thus does not only save time during initial operation, but also reduces avoidable errors.

Manufactured using highly resistant materials and tested according to the highest quality standards, s::can measurement instruments can be used in practically all types of water. The highly optimised design completely eliminates all moving parts in contact with the water. This reduces failures and maintenance dramatically.

Using standardised mounting devices, s::can spectrometer probes can be installed quickly and effortlessly, either submersed (InSitu) or in a flow through setup (by-pass, monitoring station).

All s::can instruments are intelligent - amongst others local calibrations are stored on the instruments and auto-diagnosis procedures are used to ensure best possible operation.

Suitable for a wide range of applications, ranging from very low up to very high concentrations, from sum parameters to measurement of single substances, from ultra pure water to industrial waste waters, s::can monitoring systems provide reliable and accurate readings. Even in such applications, that had remained impossible for other instruments.

#### The spectrometer probe

Let's get out of the laboratory, and into the water. Away from the complicated and high-maintenance cabinet analysers towards reliable and simple online technologies and, above all, submersible spectrometers. A "mega trend" for the future of water management? We are convinced of it. s::can spectrometer probes need practically no maintenance, are extremely robust and durable and keep measuring for years, 24 hours a day, to the complete satisfaction of the operators. The advantages are obvious and are described later in more detail for the individual measurement parameters.

	Spectrometric	Photometric	Cabinet analyser
Accuracy	***	*	****
Stability (drift)	****	***	**
Calibration effort	***	**	****
Maintenance effort	****	****	*
Purchase costs	****	****	*
Operating costs	****	****	*

Comparison of various procedures for monitoring organic chemistry

#### The spectrometer probe ...

- ... provides several crucial advantages over simple photometer probes:
- 1) A practically unlimited amount of parameters can be measured at once. This flexibility also permits expansion of the range of parameters for future applications which you are probably not thinking of at all today.
- 2) Measurement is incomparably more stable with regard to cross-sensitivities and therefore more accurate than photometer probes by entire orders of magnitude, especially in difficult applications.
- 3) Even in special applications, there is almost always a spectral range that correlates well with the substance of interest. In the event of major changes in water composition, only a new spectral calibration is required.
- 4) A large number of individual substances can also be identified against a fluctuating background matrix and separately quantified with the application of chemometric methods (e.g. BTX, phenols, solvents, flavouring agents etc.), which does not work at all with simple photometric probes.
- 5) Distinguishing between total and dissolved substances is possible: s::can uses a sophisticated mathematical algorithm that permits this distinction to be made reliably and usually works even without calibration.
- 6) The intelligent "spectral alarm" permits detection of deviations from a normal composition ("event detection") and provides an associated alarm signal. This method is now acknowledged and in use around the world, e.g. in drinking water and river water alarm systems and in industrial discharge monitoring.

#### Conventional Solutions

#### The traditional cabinet analyser

This type of instrument has been in use for about the last 30 years for measuring most chemical parameters. The advantage of such instruments was always with the manufacturers of consumables and not with the customers. These instruments can often be kept going only by means of comprehensive service contracts, they consume chemicals and spare parts, pollute the environment, and need considerable attention. Frequently they are so expensive and unreliable in operation that users just shut these instruments down again after some period of use.

#### The simple photometric probe

... despite its disadvantages, is still in widespread use today, probably because for a long time there simply was no better replacement available for monitoring organic carbon compounds (by correlation with the UV absorption signal at 254 nm). It is also used for monitoring nitrate (e.g. by correlation at 220 nm).

Since this probe can only ever measure one parameter, the optical filter would have to be changed to measure other substances, creating a great deal of work, and then the probe can in turn monitor only this one parameter: flexibility is very restricted. The measurement of COD can be rendered impossible simply by the discharge of a new industrial emitter into the sewage system.

However, with clear water and completely stable water composition, good results can sometimes be achieved. With fluctuations in turbidity, a second wavelength must also be measured for compensation, still this does not work nearly as well as full spectral compensation (see picture). This alone lifts these sensors up to the price level of s::can spectral instruments.

Since these probes remain restricted to single parameter monitoring, a substantial cost disadvantage compared with a spectral probe arises. These simple probes are just not able to cope with matrix fluctuations and they often provide results that are not sufficiently correlated with the true concentration values, or with the reference method.

s::can spectral instruments capture the major proportion of organic carbon compounds (because they are chemo-physically similar to UV oxidation in a TOC analyser), which as a general rule correlates excellently with the reference measurements. Recovery is estimated to be about 80% in domestic waste water. The correlation with other oxidative methods for TOC analysis is usually also good but, like all methods, it also has certain limits. Our experts can now almost always say from experience how good the expected correlation will be and help you with optimising the results.

The comparison between laboratory COD or laboratory TOC and spectrometrically determined values should always be better than 90% depending on the distribution of your reference samples. If that does not work out or is not satisfactory straight away, please contact s::can Support (email: support@s-can.at).

For many applications the distinction between total COD and dissolved COD, or between TOC and DOC is of major importance. This distinction is based on a physically consistent description of the solids by a spectral algorithm that has now been proven in practice thousands of times. (See diagram on the next page).

In addition here comes another great advantage of spectrometry: Not only can one quantify any change of the concentration of total organic compounds, expressed by COD or TOC, but it is also possible to identify several differentiated groups of organics or even detect individual organic substances that cause this change. It is even possible to distinguish between "normal" and "abnormal" (mostly undesirable) organic composition in "event detection systems". The s::can spectrometer probe is now accepted by public authorities in many countries as a substitute measurement for COD or TOC, and this strong trend is continuing.

Spectral BOD as provided by s::can has nothing to do with the widely used simple correlation of BOD to UV254 that is used by other manufacturers but which seldom works reliably.

In principle it is not the respiration of the bacteria that is tracked the standard measurement - but it is the easily digestible fraction of the organic compounds that is measured directly. To this end spectral algorithms were developed for various waters from thousands of samples, and these are based on the spectral integral of light absorption of biologically easily accessible chromophorous carbon compounds (e.g. proteins, acids etc.) in the wavelength range as pictured in the diagram on the next page.

It is always recommended that the BOD (as opposed to other spectral parameters) be calibrated on initialisation of a measuring station by comparison with a reference method.

The comparison between laboratory BOD and spectrally-determined online values should be better than 85%. If that is not sufficient or does not work straight away, just contact s::can Support and together we will achieve a still better correlation by supporting you with the reference measurements and/or conduct a calibration specifically for you.

#### **Conventional Solutions**

The traditional measurement of COD is conducted after pulping the COD sample with oxidants of varying strength (and varying harm to the environment) such as dichromate (about 90% recovery efficiency in domestic waste water) or manganese III (about 80% recovery efficiency in domestic waste water). In the attempt to come as close as possible to the normative standards, laboratory methods were transferred to field analysers and hardly changed. As these methods are not really practical in process and field applications, these analysers are as a rule expensive to buy and operate, complicated, unreliable and harmful to the environment, and often still do not conform to the legal standards. The quality of measurement actually achieved is then mostly well below the given specification since very few users have the time to invest in these instruments to keep them operating reliably. But even if these instruments worked perfectly, their availability and the accuracy achieved are still well below that of spectral probes since it is not easy to gain control of the incidental and systematic errors that occur because of their complexity.

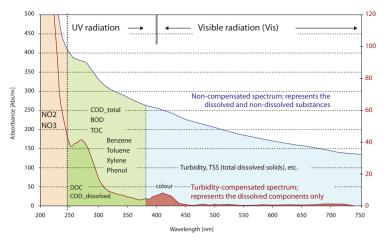
COD |V- dissolved

It is not without reason that the replacement of COD cabinet analy- **dissolved** sers is one of s::can's major areas of business.

The disadvantages of TOC analysers occur in a similar area. In addition, depending on the method used, there is only ever a certain proportion of the organic carbon compounds that is oxidised and, as a result of the method, that fraction may well also detected by the spectral probe as is the case with UV pulping which is popular due to being considered comparatively environmentally friendly.

Although BOD is a very interesting parameter, in particular for the modelling and layout of waste water treatment plants, it is difficult to sample, prepare and also to analyse. The main reason is clear. After all one is working here with living organisms that may behave quite differently depending on the water quality and experimental conditions thus a lot of scattering is introduced. BOD is normally measured by detecting the respiration of bacteria via oxygen content or indirectly via the gas pressure. Among other things, measurement in the low concentration range or in the presence of inhibitors regularly causes problems.

BOD cabinet analysers in particular do not reflect BOD according to the standard and they must therefore first be compared themselves with the "true" BOD method and calibrated accordingly. The maintenance effort may be considerable, which is why BOD is rarely measured online with any enthusiasm.



s::can measuring method - "Fingerprint"

# NO<sub>3</sub>-N Depending on the method, a spectral probe measures the nitrate concentration with much greater accuracy and stability and greater freedom from cross-sensitivities than a simple photometric probe (see diagram below). So an s::can spectral probe, regardless of whether it is a nitro::lyser™, multi::lyser™ or spectro::lyser™, is already widely used as a reference for simple photometric or ISE probes.

The nitrate value is accurately measured and displayed by s::can spectral probes in many applications without calibration. The detection limit in some applications is in the region of 0.005 mg/l (!) and even in a heavily loaded SBR reactor at 15 g/l TS, it is still better than 0.2 mg/l. The recommended measurement path length for the latter highly concentrated waste water is just 1 mm and, despite this, accurate measurements are possible, as is reliable cleaning of the measurement gap.

The nitrate value measured by s::can spectral probes is extremely stable in respect to matrix fluctuations. Thus, for instance, an accurate nitrate value can be measured with one and the same instrument in most flows without local calibration and this is not disturbed by typical daily, weekly or seasonal fluctuations either.

The higher purchase price compared with ISE probes will pay for itself in no more than one or two years of operation, and the many subsequent years of operation are characterised by problem-free, practically free-of-charge measurement, free of worries.

You will soon no longer think about the nitro::lyser™ at all, while the measurement values, on the other hand, will become the basis of your day-to-day work which you take for granted.

#### **Conventional Solutions**

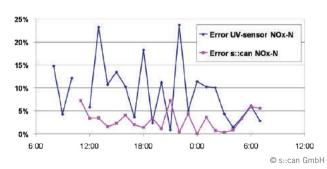
Nitrate is hardly ever measured these days with cabinet analysers since these also create disadvantages (hydraulic sampling, reagent consumption, maintenance effort etc.) and, in any case, recognised alternative methods exist.

Optical probes have been successful and have found acceptance globally, so today there is generally no longer any real reason to use a cabinet analyser for monitoring of nitrate.

Ion-selective (ISE) probes have also recently experienced a renaissance in nitrate measurement based on the lower purchase prices. However, by contrast with ammonium, the nitrate membranes available today are not so practical in use because they require more maintenance and are subject to more drift, re-calibration, and exchanges. In any event, today the ISE method is not suitable for WWTP compliance monitoring or even NO3 monitoring in fresh waters because it is subject to strong drift especially visible at lower concentration levels. However, ISE probes are increasingly being offered as an alternative to control nutrient removal processes, often in combination with ammonium. The capital purchase price advantage compared with optical probes is striking only for a very short period. After just two years of operation the advantage is already lost because of the cost of consumables, and efforts required for calibration and electrode changing. After 10 years of operation, an ISE probe will have cost about two to three times as much in total as an optical probe, considering the total of maintenance hours and consumables.

Comparison of various methods for monitoring NO<sub>3</sub>-N

	Spectrometric	Photometric	ISE
Accuracy	****	***	**
Stability (drift)	****	***	*
Calibration effort	****	***	*
Maintenance effort	****	****	***
Purchase costs	**	***	***
Operating costs	****	****	*



s::can has achieved a breakthrough and can offer nitrite measurement, also in combination with nitrate and COD in a single probe, which correlates perfectly with the reference methods.

This opens up fundamentally new prospects both for treatment plant operators in their control and monitoring of nutrient removal, and for ecologists in their monitoring of the emissionion situation - NO2-N is a poison dangerous to fish. The presence and fluctuation of nitrite concentration are always very informative indicators of disturbances to biological processes, i.e. presence of inhibitors.

For the first time, the combination of COD or TOC, nitrate and nitrite in a single probe for the operation and control of a treatment plant (see adjacent diagram) allows complete and detailed interpretation of the nutrient removal process.

## The ammo::lyser™ is a third generation ion-selective (ISE) probe.

It is not just the concentration of NH4-N in aqueous solution that is recorded but also the potassium concentration and the pH value thus allowing most interferences to be eliminated in a range of concentration of 0.1 to 1,000 mg/l. Optionally, a NO3-N electrode can be added at elevated concentration levels of NO3-N.

The expected effort and cost of installation, maintenance and consumables is considerably reduced with using the s::can ammo::lyser $^{\text{TM}}$ , compared to cabinet analysers and investment costs are also lower by an entire order of magnitude.

With regard to the controller terminal, software, compressed air cleaning and interfaces, the ammo::lyser $^{\text{TM}}$  is fully integrated into s::can measuring systems, so it is simply connected to existing s::can systems and it can start measuring – the s::can "plug-and-measure" principle.

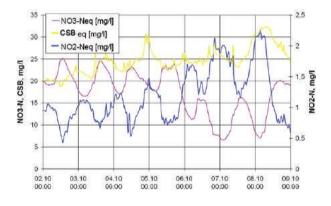
The ammo::lyser™ has several core distinguishing features compared with the ISE ammonium probes of other manufacturers:

#### Free of interference?

The ammo::lyser™ compensates fully for any interference with the ISE ammonium measurement. The superior features of the ammo::lyser™ are to be found in the use of the most highly-developed membranes and in the application of today's most advanced algorithms and calibration methods.

#### **Conventional Solutions**

Until recently nitrite was measured almost exclusively by laborious colorimetric methods using analyser cabinets. Here for example azo dye is added and measurement is done photometrically after the reaction. The disadvantages already mentioned (mechanical sampling, reagent consumption, maintenance effort, environmental pollution, costs etc.) in principle also apply to nitrite analysers. Because of this effort and expense the measurement of nitrite has not been widely used to date although many applications would benefit from the availability of this parameter.



### Ammonium is today still often measured with conventional cabinet analysers.

The disadvantages already mentioned (mechanical sampling, reagent consumption, maintenance effort, environmental pollution, costs etc.) in principle also apply to ammonium analysers.

Here the potentiometric measurement principle is mostly used i.e. conversion into the gaseous phase as ammonia and measurement with a gas-sensitive NH3 electrode. Lately, ammonium was also measured in the gaseous phase by the spectrometric method.

In both cases the conversion to the gaseous phase is achieved with effort, expense, uncertainty and some environmental pollution.

Following the great success of the s::can ammo::lyser™, users worldwide have once more found confidence in ISE technology. For example, in 2007 more than 100 sewage works were fitted out in England alone. As a result, other manufacturers have recently produced other ISE probes which show similarities with the s::can ammo::lyser™ in some cases.

However you should test and compare the original s::can ammo::lyser $^{\text{TM}}$  so that you can judge its superiority for yourself. Contact your s::can sales partner to arrange a test!

10<sub>2</sub>-N

NH₄-N

#### Factory calibration?

With the introduction of innovative calibration methods and new chemometric models as well as with the storage of all data and models "on board" the ammo::lyser™, previously unattainable precise and accurate measurements ex factory have become possible without initialising calibration.

#### Precise and accurate enough, even for compliance monitoring and fresh waters?

The measurement performance of the ammo::lyser™ is unbeaten in all areas of applications, but in particular in applications with both low ammonium concentrations and high relative salt content with its potential for interference: this applies from nutrient removal control on WWTPs, compliance monitoring in WWTP effluents through to the monitoring of fresh water bodies . The s::can ammo::lyser™ has been able to come out ahead in all comparison tests to date - ask us for the details!

#### Cleaning/rinsing integrated?

Connect to the local compressed air source and it's done. The proven automatic compressed air cleaning is always integrated ex works.

#### Lowest operating costs?

The suggested infrequent exchange of individual membranes is easily possible with the s::can ammo::lyser™. In the aeration tank you normally only need to change the NH4 membrane once or twice a year. In WWTP effluents - for compliance monitoring and in fresh waters the exchange might be wanted slightly more

The operating costs for the ammo::lyser™ are a fraction of those of other manufacturers since you can always exchange a single membrane and only when really needed.

#### Conventional Solutions

Most other ISE instruments on the market must be calibrated for initialisation or "adjusted to the medium" and this procedure has to be repeated significantly more often in operation than with the ammo::lvser<sup>TM</sup>.

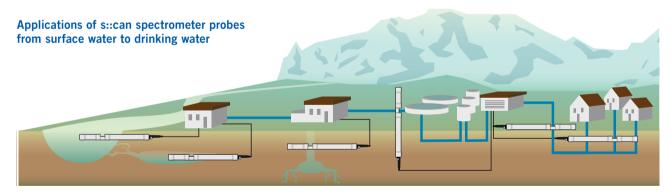
ISE instruments other than the ammo::lyser™ have to date not been successful in the difficult concentration range below 0.3 mg/l. Apart from probably the best membranes on the market we also offer you the experience with applications that is required to deal with this low concentration range, and to keep it stable over long periods of time.

Either an automatic cleaning device is not available at all or you have to pay extra for this important feature.

With other instruments on the market, once you have discovered that the membrane is worn out you have to replace the entire electrode each time or possibly even a cartridge containing all the electrodes. As a result the annual costs are several times those of the ammo::lyser™.

Our tip:

Ask your manufacturer to give you a guarantee for the operating costs over extended periods of time!



#### River monitoring

- Alarm systems
- Early warning system - Turbidity
- UV254 (280, 436 etc.) - TOC
- DOC
- NO3-N - Hydrocarbons
- NH4-N
- pH
- ORP
- 02

#### Monitoring of bank filtration

- Filter efficiency
- Monitoring of turbidity incl.
- Alarms at specific and nonspecific exceedance
- Turbidity
- TOC
- DOC
- NO3-N
- Hydrocarbons - NH4-N
- pH
- EC
- 02

#### Spring monitoring

- General suitability for drin-
- king water
- Turbidity
- Alarms - TOC
- DOC
- NO3-N
- Hydrocarbons
- NH4-N - H2S
- Ha -
- EC - 02
- BTX
- NO2-N

#### Monitoring, operation and control of the treatment plant

- Turbidity
- TOC
- DOC
- Ozone
- Change of OC at Oxidation
- Oxidation-products
- Filter efficiency - Flocculants / turb. / OC
- NO3-N
- Various single substances
- Spectral tracing
- NH4-N
- Free Chlorine
- pH
- ORP

#### Monitoring of distribution network

- TOC
- DOC - NO3
- Turbidity
- Hygienical risk
- Single substance alarm
- IIV254
- Free Chlorine
- 02



## Spectrometer Probes





spectro::lyser



carbo::lyser installed in a buoy

## Spectrometer Probes

#### "Why do we measure"

To quantify the concentration of organic substances in drinking water and natural waters usually sum parameters such as TOC, DOC or SAC are used. These sum parameters can be used because the total organics is composed of a multitude of substances.

As organic substances are on the one hand a source of food for micro-organisms and on the other hand they can be harmful themselves, their removal is an essential step in water treatment. The s::can carbo::lyser™ is used to continuously monitor the individual processes, such as adsorption and flocculation, used for removal of natural organics. Furthermore, the instrument is used in online alarm systems to monitor the drinking water distribution network. Typically, in both applications the turbidity, also provided by the carbo::lyser™, is used as an additional principal indicator for water quality.

The spectro::lyser™, which can measure the entire absorption spectrum, is used by many drinking water utilities worldwide as a pivotal component in their raw water monitoring. The spectro::lyser™ its capability to measure and analyse the absorption spectrum in its entirety allows the detection of a multitude of organic substances, and provide the best possible drinking water security when used to control ground, source and surface waters.

The benefits of using a spectro::lyser™ or multi::lyser™ are even higher as the much greater information content of the data provided by these instruments: two different fractions of the organics can be distinguished (TOC, DOC) and simultaneously the levels of turbidity, nitrate and colour can be determined in a single measurement.

In ground water high nitrate concentrations are the primary source of public health risks. When producing drinking water from such sources it is necessary to reduce the nitrate concentration in the water. Here the nitro::lyser<sup>TM</sup> is used both in the control of such processes (for example mixing of water from different sources or insitu nitrate removal) and in the monitoring of the raw water quality.

The spectro::lyser<sup>TM</sup> can go one step further and resolve nitrate and nitrite concentrations separately. As nitrite is extremely toxic for most aquatic organisms, this feature of the spectro::lyser<sup>TM</sup> allows the real-time detection of conditions that endanger the ecosystems in surface waters.

The spectrum of applications of the spectro::lyser™ in drinking water and natural waters is completed by online measurements of ozone (disinfection of drinking water), hydrogen sulphide (anoxic raw waters), disinfection by-product formation (drinking water) and single substances (for example benzene, toluene, xylene) in customer specific applications (e.g. contaminated ground water).

The use of "delta spectroscopy", the capability to determine many parameters simultaneously and the use of the spectral alarm software ana::larm makes the spectro::lyser™ an ideal tool for drinking water protection. As pivotal monitoring instrument in water quality stations the spectro::lyser™ detects potential threats to drinking water quality and security in real time.

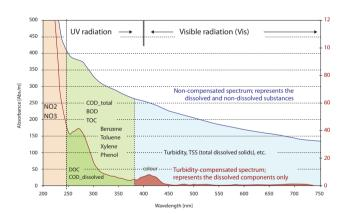


fig. 1: "fingerprint" absorption spectra

## Spectrometer Probes

#### "How do we measure"

All s::can spectrometer probes are multi-parameter instruments that can measure multiple water quality parameters continuously (OnLine) and directly in the water without the need for complex and maintenance intensive sample pre-treatment.

The most important versions of the spectrometer probe are the nitro::lyser™ (nitrate and turbidity/solids), the uv::lyser (UV254 and turbidity/solids), the carbo::lyser™ (COD/TOC/UV254/DOC and turbidity/solids), the multi::lyser™ (nitrate and COD/TOC/UV254/DOC and turbidity/solids) and the versatile spectro::lyser™ (nitrate, solids/turbidity, total and dissolved organics).

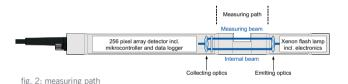
As all s::can instruments the spectrometer probes can be operated according to the "plug & measure" principle. With a simple plug connection, which provides power supply and data communication, the s::can sensors are connected to an s::can terminal and are ready for use. All s::can spectrometer probes are pre-calibrated ex works - specific Global Calibrations are available for a large number of standardised applications. The "plug & measure" principle avoids complex installation procedures on site and thus does not only save time during initial operation, but also reduces avoidable errors.

The highly optimised design completely eliminates all moving parts in contact with the water as well as consumables. This reduces failures, spare part costs and maintenance dramatically. For s::can spectrometer probes we guarantee replacement of spare parts free of charge for the first three years after delivery (upon presenting the warranty card).

Using standardised mounting devices s::can spectrometer probes can be installed quickly and effortlessly, either submersed (InSitu) or in a flow through setup (Bypass, monitoring station).

s::can spectrometer probes utilise an automatic cleaning system that uses compressed air for removal of fouling. This system has proven highly efficient and reliable, even in untreated wastewater. Because of this, regular manual cleaning of the optical windows is not required, thus significantly reducing maintenance for the operator.

Like all other s::can instruments the s::can spectrometer probes are intelligent instruments - using software controlled procedures it is even possible to identify any fouling on the measuring windows. The s::can spectrometer instruments are fully capable spectrometers in the shape of a probe. In the measuring section, which is positioned between emitting and receiving units, the emitted light passes through the medium to be analysed. Substances present in the medium located in between the measuring windows of the probe adsorb visible and UV light. Internally a second light beam is guided across a comparison pathway. This two beam setup (see figure 2) makes it possible to compensate, with each single measurement, any instrumental effects that could influence the quality of the measurement (e.g. ageing of the light source).



s::can spectrometer probes record the complete absorbance spectrum between 190 and 720 nm (UV-Vis) or 190 - 390 nm (UV) resolving it into 256 wavelengths - the result is the "Fingerprint" (absorbance spectrum, see figure 1). Using the information contained in the fingerprint it is possible to monitor multiple parameters simultaneously and at the same time compensate these parameters for possible cross-sensitivities. The correlation with laboratory results reaches a quality that was unknown from the previously used simple optical instruments. Global Calibrations calculate the concentrations of multiple parameters from the Fingerprint and are available as application specific factory settings. Through the Global Calibrations each user benefits from many years of experience in applications similar to his own - in most cases no local calibration on site is required.

s::can spectrometer probes use no replaceable parts or consumables. Therefore, when operated properly there will be no costs for spare parts at all.

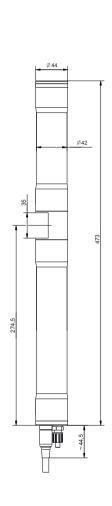
Its unrivalled measurement features in combination with the lowest possible total costs - initial cost and foreseeable operational costs - make the s::can spectrometer probe the most attractive solution available today.

## spectro::lyser V3

spectro::lyser® UV-Vis monitors depending on the application an individual selection of: TSS, TS, turbidity, color, TOC, DOC, BOD, COD, NO<sub>3</sub>-N, NO<sub>3</sub>, HS-, O<sub>3</sub>, CLD, UV254, fingerprints, spectral alarms and temperature

- measuring principle: UV-Vis spectrometry over the total range (190-750 nm)
- web server on board IoT enabled, no user software is needed to configure the probe
- · communicates directly with your mobile device via WLAN
- 8 GB onboard memory capacity for logging data for many years
- · improved optical performance revolutionary precision
- · fast measurement interval every 10 seconds possible
- extremely power efficient sleep mode for low energy consumption
- multiparameter probe with 1 mm, 5 mm or 35 mm optical path length, ideal for waste water, surface water and drinking water
- · long term stable and maintenance free in operation
- · factory precalibrated, local multi-point calibration possible
- · automatic cleaning with compressed air or brush

recommended ac	cessories
part number	article name
B-32-xxx	s::can compressor
B-33-012	con::nect V3
B-44 B-44-2	cleaning valve
C-32-V3	Adapter cable to connect a V3 spectrometer (M12) to V2 Terminal (MIL Plug)
D-330-xxx	con::cube V3
F-110-V3	carrier s::can spectrometer V3 & V2 probe, 45°
F-120-V3	carrier s::can spectrometer V3 & V2 probe, vertical attachment
F-446-V3	flow cell AutoBrush, POM-C (for spectrometer V3 & V2 pathlength 35 mm)
S-11-xx-moni	moni::tool Software





Terminals

measuring principle	UV-Vis spectrometry 190 - 750 nm	internal sensors	supply voltage sensor, tilt sensor,		
measuring principle detail	xenon flash lamp, pixel array		rotation sensor		
measurement interval	detector  10 sec (configurable, depending on	cable length	1 m fixed cable (-010) or 7.5 m fixed cable (-075) or		
	application)		15 m fixed cable (-150)		
automatic compensation instrument	real dual beam measurement	cable type	PU jacket		
	for compensation and detailed diagnostics	housing material window material	stainless steel 1.4404 optical path length 5 and 1 mm:		
automatic compensation cross sensitivities	turbidity / solids / organic substances	Wildow Haterial	sapphire optical path length 35 mm:		
precalibrated ex-works	all parameters		fused silica (UV-grade)		
accuracy standard solution (>1 mg/l)	NO <sub>3</sub> -N: +/- 2% +1/OPL[mg/I]*	weight (min.)	3.4 kg (incl. cable)		
	COD-KHP: +/-2% +10/OPL[mg/l]* (* OPL optical pathlength in mm)	dimensions (Ø x I)	optical path length 35 mm: 44 x 473 mm / 517.5 mm		
access to raw signals	access to spectral information		optical path length 5 mm:		
reference standard	distilled water		44 x 457 mm / 501.5 mm		
onboard memory	8 GB		optical path length 1 mm: 44 x 453 mm / 497.5 mm		
integrated temperature sensor	0 45 °C	an arating tamparatura	0 45 °C		
resolution temperature sensor	0.1 °C	operating temperature operating pressure	0 45 C		
integration via	con::cube V3	high pressure specification	10 bar		
	con::nect V3 con::lyte V5 (D-320-pro2) and	(optional)			
	adapter cable (C-32-V3)	installation / mounting	submersed or in a flow cell		
power supply	10 18 VDC	flow velocity	3 m/s (max.)		
power consumption (typical)	3 W	mechanical stability	30 Nm		
power consumption (sleep model)	60 mW	ingress protection class	IP68		
power consumption (max.)	20 W	automatic cleaning	media: compressed air or autobrush		
interface to s::can terminals	M12 RSTS 8Y (IP67), RS485, Ethernet	storage temperature	permissible pressure: 3 6 bar		
to be affected to the first or only the market of the	con::nect V3 incl. Modbus RTU.	conformity - environmental testing	EN 60721-3		
interface to third party terminals	REST API, Modbus TCP/IP	conformity - EMC	EN 61326-1		
digital interface (for cleaning	1 digital in/out	conformity - RoHS 2	EN 50581		
devices)	1 digital out	standard warranty	2 years		
network connection	100Base-T Ethernet, WLAN	extended warranty (optional)	3 years		
status information	RGB LED ring		-		

## The perfect accuracy for every application

The spectro::lyser V3 is available with three different optical path lengths.



## Optical information ring

The color of the optical information ring signals the state of the sensor.



## Wireless communication - Io::Tool

Intuitive web interface for data visualization and configuration of the spectro::lyser V3.



ground water												
		parameter										
		turbidity [NTU/FTU]	color (app) [Hazen]	color (tru) [Hazen]	TOC [mg/l]	DOC [mg/l]	NO <sub>3</sub> [mg/l]	UV254 [Abs/m]	UV254 f [Abs/m]	BTX [mg/l]	H <sub>2</sub> S [mg/I]	part number
spectro::lyser™ V3	min.	0	0	0	0	0	0	0	0	0	0	SP3-1-35-N0-xxx
(35 mm OPL, UV-Vis)	max.	170	500	300	20	15	88	71	60	51	5	

surface water																	
		parame	cer														
		TSS [mg/l]	turbidity [NTU/FTU]	color (app) [Hazen]	color (tru) [Hazen]	TOC [mg/l]	DOC [mg/l]	BOD [mg/l]	COD [mg/l]	COD f [mg/l]	NO <sub>3</sub> [mg/l]	HS- [mg/l]	Chl-a [µg/l]	UV254 [Abs/m]	UV254 f [Abs/m]	BTX [mg/l]	part number
spectro::lyser™ V3	min.	0	0	0	0	0	0	0	0	0	0	0	0	0	0	0	SP3-1-35-N0-xxx
(35 mm OPL, UV-Vis)	max.	170	200	500	300	30	25	42	71	42	66	5	100	71	60	51	
spectro::lyser™ V3	min.	0	0	0	0	0	0	0	0	0	0	0	0	0	0	0	SP3-1-05-N0-xxx
(5 mm OPL, UV-Vis)	max.	1200	1400	3500	2100	210	180	300	500	300	460	35	700	500	420	360	

drinking water													
		parameter											
		turbidity	color (app)	color (tru)	TOC	DOC	NO <sub>3</sub>	chloramine	03	CLD	UV254	UV254 f	part number
		[NTU/FTU]	[Hazen]	[Hazen]	[mg/l]	[mg/l]	[mg/l]	[mg/l]	[mg/l]	[mg/l]	[Abs/m]	[Abs/m]	
spectro::lyser <sup>TM</sup> V3	min.	0	0	0	0	0	0	0	0	0	0	0	SP3-1-35-N0-xxx
(35 mm OPL, UV-Vis)	max.	170	500	300	22	17	88	42	25	22	71	60	

## bes

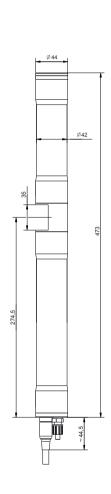
## carbo::lyser<sup>TM</sup> II / III - V3

carbo::lyser™ II monitors 2 of the following parameters: TSS, Turbidity, TOC, DOC, BOD, COD, COD f, UV254 and UV254 f

carbo::lyser™ III monitors 3 of the follwing parameters: TSS, Turbidity, TOC, DOC, BOD, COD, COD f, UV254 and UV254 f

- measuring principle: UV-Vis spectrometry over the total range (190-750 nm)
- web server on board IoT enabled, no user software is needed to configure the probe
- · communicates directly with your mobile device via WLAN
- 8 GB onboard memory capacity for logging data for many years
- · improved optical performance revolutionary precision
- · fast measurement interval every 10 seconds possible
- extremely power efficient sleep mode for low energy consumption
- multiparameter probe with 1 mm, 5 mm or 35 mm optical path length, ideal for waste water, surface water and drinking water
- · long term stable and maintenance free in operation
- · factory precalibrated, local multi-point calibration possible
- · automatic cleaning with compressed air or brush

recommended ac	cessories
part number	article name
B-32-xxx	s::can compressor
B-33-012	con::nect V3
B-44 B-44-2	cleaning valve
C-32-V3	Adapter cable to connect a V3 spectrometer (M12) to V2 Terminal (MIL Plug)
D-330-xxx	con::cube V3
F-110-V3	carrier s::can spectrometer V3 & V2 probe, 45°
F-120-V3	carrier s::can spectrometer V3 & V2 probe, vertical attachment
F-446-V3	flow cell AutoBrush, POM-C (for spectrometer V3 & V2 pathlength 35 mm)
S-11-xx-moni	moni::tool Software





Terminals

measuring principle	UV-Vis spectrometry 190 - 750 nm	cable length	1 m fixed cable (-010) or		
measurement interval	10 sec (configurable, depending on application)		7.5 m fixed cable (-075) or 15 m fixed cable (-150)		
automatic compensation cross	turbidity / solids / organic	cable type	PU jacket		
sensitivities	substances	housing material	stainless steel 1.4404		
precalibrated ex-works	all parameters	window material	optical path length 5 and 1 mm:		
accuracy standard solution (>1 mg/l)	NO <sub>3</sub> -N: +/- 3% +1/0PL[mg/l]* COD-KHP: +/-3% +10/0PL[mg/l]* (* OPL optical pathlength in mm)		sapphire optical path length 35 mm: fused silica (UV-grade)		
access to raw signals	no	weight (min.)	3.4 kg (incl. cable)		
reference standard	distilled water	dimensions (Ø x I)	optical path length 35 mm:		
onboard memory	8 GB		44 x 473 mm / 517.5 mm		
integrated temperature sensor	0 45 °C		optical path length 5 mm: 44 x 457 mm / 501.5 mm		
resolution temperature sensor	0.1 °C		optical path length 1 mm:		
integration via	con::cube V3		44 x 453 mm / 497.5 mm		
	con::lyte V5 (D-320-pro2) and	operating temperature	0 45 °C		
	adapter cable (C-32-V3)	operating pressure	0 3 bar		
power supply	10 18 VDC	high pressure specification (optional)	10 bar		
power consumption (typical)	3 W	installation / mounting	submersed or in a flow cell		
power consumption (sleep model)	60 mW	flow velocity	3 m/s (max.)		
power consumption (max.)	20 W	mechanical stability	30 Nm		
interface to s::can terminals	M12 RSTS 8Y (IP67), RS485, Ethernet	ingress protection class	IP68		
interface to third party terminals	con::nect V3 incl. Modbus RTU, REST API, Modbus TCP/IP	automatic cleaning	media: compressed air or autobrush permissible pressure: 3 6 bar		
digital interface (for cleaning	1 digital in/out	storage temperature	-10 65 °C		
devices)	1 digital out	conformity - environmental testing	EN 60721-3		
network connection	100Base-T Ethernet, WLAN	conformity - EMC	EN 61326-1		
status information	RGB LED ring	conformity - RoHS 2	EN 50581		
internal sensors	supply voltage sensor, tilt sensor,	standard warranty	2 years		
	rotation sensor	extended warranty (optional)	3 years		

surface water											
		parame	ter								
		TSS [mg/l]	turbidity [NTU/ FTU]	TOC [mg/l]	DOC [mg/l]	BOD [mg/l]	COD [mg/l]	COD f [mg/l]	UV254 [Abs/m]	UV254 f [Abs/m]	part number
carbo::lyser™ II	min.	0	0	0	0	0	0	0	0	0	G3-C2-R-05-N0-xxx
(2 parameters, 5 mm OPL)	max.	1200	1400	210	180	300	500	300	500	420	-
carbo::lyser™ III (3 parameters, 5 mm OPL)	min.	0	0	0	0	0	0	0	0	0	G3-C3-R-05-N0-xxx
	max.	1200	1400	210	180	300	500	300	500	420	

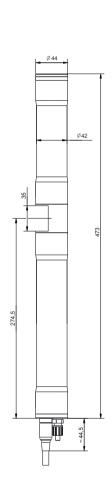
drinking water													
	parameter												
		turbidity [NTU/FTU]	TOC [mg/I]	DOC [mg/l]	UV254 [Abs/m]	UV254 f [Abs/m]	part number						
carbo::lyser™ II	min.	0	0	0	0	0	G3-C2-D-35-NO-xxx						
(2 parameters, 35 mm OPL)	max.	170	22	17	71	60							
carbo::lyser™ III	min.	0	0	0	0	0	G3-C3-D-35-NO-xxx						
(3 parameters, 35 mm OPL)	max.	170	22	17	71	60							

## multi::lyser™ IV - V3

multi::lyser™ IV monitors 4 of the following parameters: TSS, Turbidity, TOC, DOC, BOD, COD, COD f, NO3, UV254 and UV254 f

- measuring principle: UV-Vis spectrometry over the total range (190-750 nm)
- web server on board IoT enabled, no user software is needed to configure the probe
- · communicates directly with your mobile device via WLAN
- 8 GB onboard memory capacity for logging data for many years
- · improved optical performance revolutionary precision
- · fast measurement interval every 10 seconds possible
- extremely power efficient sleep mode for low energy consumption
- multiparameter probe with 1 mm, 5 mm or 35 mm optical path length, ideal for waste water, surface water and drinking water
- · long term stable and maintenance free in operation
- · factory precalibrated, local multi-point calibration possible
- · automatic cleaning with compressed air or brush

part number	article name
B-32-xxx	s::can compressor
B-33-012	con::nect V3
B-44 B-44-2	cleaning valve
C-32-V3	Adapter cable to connect a V3 spectrometer (M12) to V2 Terminal (MIL Plug)
D-330-xxx	con::cube V3
F-110-V3	carrier s::can spectrometer V3 & V2 probe, 45°
F-120-V3	carrier s::can spectrometer V3 & V2 probe, vertical attachment
F-446-V3	flow cell AutoBrush, POM-C (for spectrometer V3 & V2 pathlength 35 mm)
S-11-xx-moni	moni::tool Software





Terminals

measuring principle	UV-Vis spectrometry 190 - 750 nm	cable length	1 m fixed cable (-010) or	
measurement interval	10 sec (configurable, depending on application)		7.5 m fixed cable (-075) or 15 m fixed cable (-150)	
automatic compensation cross	turbidity / solids / organic	cable type	PU jacket	
sensitivities	substances	housing material	stainless steel 1.4404	
precalibrated ex-works	all parameters	window material	optical path length 5 and 1 mm:	
accuracy standard solution (>1 mg/l)	NO <sub>3</sub> -N: +/- 3% +1/OPL[mg/I]* COD-KHP: +/-3% +10/OPL[mg/I]* (* OPL optical pathlength in mm)		sapphire optical path length 35 mm: fused silica (UV-grade)	
access to raw signals	no	weight (min.)	3.4 kg (incl. cable)	
reference standard	distilled water	dimensions (Ø x I)	optical path length 35 mm:	
onboard memory	8 GB		44 x 473 mm / 517.5 mm	
integrated temperature sensor	0 45 °C		optical path length 5 mm: 44 x 457 mm / 501.5 mm	
resolution temperature sensor	0.1 °C		optical path length 1 mm:	
integration via	con::cube V3		44 x 453 mm / 497.5 mm	
	con::lyte V5 (D-320-pro2) and	operating temperature	0 45 °C	
	adapter cable (C-32-V3)	operating pressure	0 3 bar	
power supply	10 18 VDC	high pressure specification (optional)	10 bar	
power consumption (typical)	3 W	installation / mounting	submersed or in a flow cell 3 m/s (max.)	
power consumption (sleep model)	60 mW	flow velocity		
power consumption (max.)	20 W	mechanical stability	30 Nm	
interface to s::can terminals	M12 RSTS 8Y (IP67), RS485,	ingress protection class	IP68	
interface to third party terminals	Ethernet con::nect V3 incl. Modbus RTU, REST API, Modbus TCP/IP	automatic cleaning	media: compressed air or autobrush permissible pressure: 3 6 bar	
digital interface (for cleaning	1 digital in/out	storage temperature	-10 65 °C	
devices)	1 digital involt	conformity - environmental testing	EN 60721-3	
network connection	100Base-T Ethernet, WLAN	conformity - EMC	EN 61326-1	
status information	RGB LED ring	conformity - RoHS 2	EN 50581	
internal sensors	supply voltage sensor, tilt sensor,	standard warranty	2 years	
	rotation sensor	extended warranty (optional)	3 years	

surface water													
		parame	eter										
		TSS [mg/l]	turbidity [NTU/ FTU]	TOC [mg/I]	DOC [mg/l]	BOD [mg/l]	COD [mg/l]	COD f [mg/l]	NO <sub>3</sub> -N [mg/l]	NO <sub>3</sub> [mg/l]	UV254 [Abs/m]		part number
multi::lyser™ IV	min.	0	0	0	0	0	0	0	0	0	0	0	G3-M4-R-05-N0-xxx
(4 parameters, 5 mm OPL)	max.	1200	1400	210	180	300	500	300	100	460	500	420	_

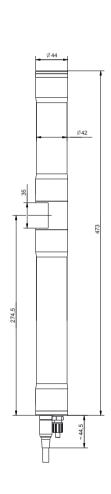
drinking water									
		parameter							
		turbidity [NTU/FTU]	TOC [mg/l]	DOC [mg/l]	NO <sub>3</sub> -N [mg/l]	NO <sub>3</sub> [mg/l]	UV254 [Abs/m]	UV254 f [Abs/m]	part number
multi::lyser™ IV	min.	0	0	0	0	0	0	0	G3-M4-D-35-NO-xxx
(4 parameters, 35 mm OPL)	max.	170	22	17	20	88	71	60	

## nitro::lyser<sup>TM</sup> II - V3

nitro::lyser  $^{\text{TM}}$  II monitors 2 of the following parameters: Turbidity, NO $_3\text{-N}$  and NO $_3$ 

- measuring principle: UV-Vis spectrometry over the total range (190-750 nm)
- web server on board IoT enabled, no user software is needed to configure the probe
- · communicates directly with your mobile device via WLAN
- 8 GB onboard memory capacity for logging data for many years
- · improved optical performance revolutionary precision
- · fast measurement interval every 10 seconds possible
- extremely power efficient sleep mode for low energy consumption
- multiparameter probe with 1 mm, 5 mm or 35 mm optical path length, ideal for waste water, surface water and drinking water
- · long term stable and maintenance free in operation
- · factory precalibrated, local multi-point calibration possible
- · automatic cleaning with compressed air or brush

part number	article name
B-32-xxx	s::can compressor
B-33-012	con::nect V3
B-44 B-44-2	cleaning valve
C-32-V3	Adapter cable to connect a V3 spectrometer (M12) to V2 Terminal (MIL Plug)
D-330-xxx	con::cube V3
F-110-V3	carrier s::can spectrometer V3 & V2 probe, 45°
F-120-V3	carrier s::can spectrometer V3 & V2 probe, vertical attachment
F-446-V3	flow cell AutoBrush, POM-C (for spectrometer V3 & V2 pathlength 35 mm)
S-11-xx-moni	moni::tool Software





Terminals

Spare Parts & Accessories

measuring principle	UV-Vis spectrometry 190 - 750 nm	cable length	1 m fixed cable (-010) or	
measurement interval	10 sec (configurable, depending on application)		7.5 m fixed cable (-075) or 15 m fixed cable (-150)	
automatic compensation cross	turbidity / solids / organic	cable type	PU jacket	
sensitivities	substances	housing material	stainless steel 1.4404	
precalibrated ex-works	all parameters	window material	optical path length 5 and 1 mm:	
accuracy standard solution (>1 mg/l)	NO <sub>3</sub> -N: +/- 3% +1/OPL[mg/l]* COD-KHP: +/-3% +10/OPL[mg/l]* (* OPL optical pathlength in mm)		sapphire optical path length 35 mm: fused silica (UV-grade)	
access to raw signals	no	weight (min.)	3.4 kg (incl. cable)	
reference standard	distilled water	dimensions (Ø x I)	optical path length 35 mm:	
onboard memory	8 GB		44 x 473 mm / 517.5 mm	
integrated temperature sensor	0 45 °C		optical path length 5 mm: 44 x 457 mm / 501.5 mm	
resolution temperature sensor	0.1 °C		optical path length 1 mm:	
ntegration via	con::cube V3		44 x 453 mm / 497.5 mm	
	con::lyte V5 (D-320-pro2) and	operating temperature	0 45 °C	
	adapter cable (C-32-V3)	operating pressure	0 3 bar	
power supply	10 18 VDC	high pressure specification	10 bar	
power consumption (typical)	3 W	(optional)		
power consumption (sleep model)	60 mW	installation / mounting	submersed or in a flow cell	
power consumption (max.)	20 W	flow velocity	3 m/s (max.)	
interface to s::can terminals	M12 RSTS 8Y (IP67), RS485,	mechanical stability	30 Nm	
	Ethernet	ingress protection class	IP68	
interface to third party terminals	con::nect V3 incl. Modbus RTU, REST API, Modbus TCP/IP	automatic cleaning	media: compressed air or autobrus permissible pressure: 3 6 bar	
digital interface (for cleaning	1 digital in/out	storage temperature	-10 65 °C	
devices)	1 digital out	conformity - environmental testing	EN 60721-3	
status information	RGB LED ring	conformity - EMC	EN 61326-1	
internal sensors	supply voltage sensor, tilt sensor,	conformity - RoHS 2	EN 50581	
	rotation sensor	standard warranty	2 years	
		extended warranty (optional)	3 years	

surface water					
		parameter			
		turbidity [NTU/FTU]	NO <sub>3</sub> -N [mg/l]	NO <sub>3</sub> [mg/l]	part number
nitro::lyser™ II	min.	0	0	0	G3-N2-R-05-N0-xxx
(2 parameters, 5 mm OPL)	max.	1400	100	460	

ground water					
		parameter			
		turbidity [NTU/FTU]	NO <sub>3</sub> -N [mg/l]	NO <sub>3</sub> [mg/I]	part number
nitro::lyser™ II	min.	0	0	0	G3-N2-G-35-N0-xxx
(2 parameters, 35 mm OPL)	max.	170	20	88	

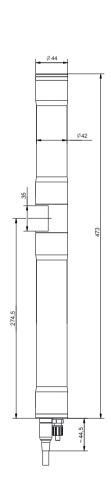
drinking water					
		parameter			
		turbidity [NTU/FTU]	NO <sub>3</sub> -N [mg/l]	NO <sub>3</sub> [mg/I]	part number
nitro::lyser™ II	min.	0	0	0	G3-N2-D-35-N0-xxx
(2 parameters, 35 mm OPL)	max.	170	20	88	

## ozo::lyser II - V3

#### ozo::lyser II monitors turbidity & ozone

- measuring principle: UV-Vis spectrometry over the total range (190-750 nm)
- web server on board IoT enabled, no user software is needed to configure the probe
- · communicates directly with your mobile device via WLAN
- · 8 GB onboard memory capacity for logging data for many years
- · improved optical performance revolutionary precision
- · fast measurement interval every 10 seconds possible
- extremely power efficient sleep mode for low energy consumption
- multiparameter probe with 1 mm, 5 mm or 35 mm optical path length, ideal for waste water, surface water and drinking water
- · long term stable and maintenance free in operation
- · factory precalibrated, local multi-point calibration possible
- · automatic cleaning with compressed air or brush

recommended accessories				
part number	article name			
B-32-xxx	s::can compressor			
B-33-012	con::nect V3			
B-44	cleaning valve			
B-44-2				
C-32-V3	Adapter cable to connect a V3 spectrometer (M12) to V2 Terminal (MIL Plug)			
D-330-xxx	con::cube V3			
F-110-V3	carrier s::can spectrometer V3 & V2 probe, 45°			
F-120-V3	carrier s::can spectrometer V3 & V2 probe, vertical attachment			
F-446-V3	flow cell AutoBrush, POM-C (for spectrometer V3 & V2 pathlength 35 mm)			
S-11-xx-moni	moni::tool Software			





Terminals

Spare Parts & Accessories

measuring principle	UV-Vis spectrometry 190 - 750 nm	cable length	1 m fixed cable (-010) or	
measurement interval	10 sec (configurable, depending on application)		7.5 m fixed cable (-075) or 15 m fixed cable (-150)	
automatic compensation cross	turbidity / solids / organic	cable type	PU jacket	
sensitivities	substances	housing material	stainless steel 1.4404	
precalibrated ex-works	all parameters	window material	optical path length 5 and 1 mm:	
accuracy standard solution (>1 mg/l)	NO <sub>3</sub> -N: +/- 3% +1/0PL[mg/l]* COD-KHP: +/-3% +10/0PL[mg/l]* (* OPL optical pathlength in mm)		sapphire optical path length 35 mm: fused silica (UV-grade)	
access to raw signals	no	weight (min.)	3.4 kg (incl. cable)	
reference standard	distilled water	dimensions (Ø x I)	optical path length 35 mm:	
onboard memory	8 GB		44 x 473 mm / 517.5 mm	
integrated temperature sensor	0 45 °C		optical path length 5 mm: 44 x 457 mm / 501.5 mm	
resolution temperature sensor	0.1 °C		optical path length 1 mm:	
integration via	con::cube V3		44 x 453 mm / 497.5 mm	
	con::lyte V5 (D-320-pro2) and	operating temperature	0 45 °C	
	adapter cable (C-32-V3)	operating pressure	0 3 bar	
power supply	10 18 VDC	high pressure specification (optional)	10 bar	
power consumption (typical)	3 W	installation / mounting	submersed or in a flow cell	
power consumption (sleep model)	60 mW	flow velocity	3 m/s (max.)	
power consumption (max.)	20 W	mechanical stability	30 Nm	
interface to s::can terminals	M12 RSTS 8Y (IP67), RS485, Ethernet	ingress protection class	IP68	
interface to third party terminals	con::nect V3 incl. Modbus RTU, REST API, Modbus TCP/IP	automatic cleaning	media: compressed air or autobrush permissible pressure: 3 6 bar	
digital interface (for cleaning	1 digital in/out	storage temperature	-10 65 °C	
devices)	1 digital out	conformity - environmental testing	EN 60721-3	
network connection	100Base-T Ethernet, WLAN	conformity - EMC	EN 61326-1	
status information	RGB LED ring	conformity - RoHS 2	EN 50581	
internal sensors	supply voltage sensor, tilt sensor,	standard warranty	2 years	
	rotation sensor	extended warranty (optional)	3 years	

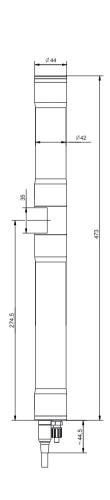
drinking water				
		parameter		
		turbidity [NTU/FTU]	O <sub>3</sub> [mg/l]	part number
ozo::lyser II	min.	0	0	G3-02-D-35-N0-xxx
(2 parameters, 35 mm OPL)	max.	170	25	

## uv::lyser V - V3

uv::lyser V monitors turbidity and up to 4 freely selectable wavelengts

- measuring principle: UV-Vis spectrometry over the total range (190-750 nm)
- web server on board IoT enabled, no user software is needed to configure the probe
- · communicates directly with your mobile device via WLAN
- 8 GB onboard memory capacity for logging data for many years
- · improved optical performance revolutionary precision
- · fast measurement interval every 10 seconds possible
- · extremely power efficient sleep mode for low energy consumption
- multiparameter probe with 1 mm, 5 mm or 35 mm optical path length, ideal for waste water, surface water and drinking water
- · long term stable and maintenance free in operation
- · factory precalibrated, local multi-point calibration possible
- · automatic cleaning with compressed air or brush

recommended ac	recommended accessories						
part number	article name						
B-32-xxx	s::can compressor						
B-33-012	con::nect V3						
B-44	cleaning valve						
B-44-2							
C-32-V3	Adapter cable to connect a V3 spectrometer (M12) to V2 Terminal (MIL Plug)						
D-330-xxx	con::cube V3						
F-110-V3	carrier s::can spectrometer V3 & V2 probe, 45°						
F-120-V3	carrier s::can spectrometer V3 & V2 probe, vertical attachment						
F-446-V3	flow cell AutoBrush, POM-C (for spectrometer V3 & V2 pathlength 35 mm)						
S-11-xx-moni	moni::tool Software						





Terminals

measuring principle	UV-Vis spectrometry 190 - 750 nm	cable length	1 m fixed cable (-010) or
measurement interval	10 sec (configurable, depending on application)		7.5 m fixed cable (-075) or 15 m fixed cable (-150)
automatic compensation cross	turbidity / solids / organic	cable type	PU jacket
sensitivities	substances	housing material	stainless steel 1.4404
precalibrated ex-works	all parameters	window material	optical path length 5 and 1 mm:
accuracy standard solution (>1 mg/l)	NO <sub>3</sub> -N: +/- 3% +1/OPL[mg/l]* COD-KHP: +/-3% +10/OPL[mg/l]* (* OPL optical pathlength in mm)		sapphire optical path length 35 mm: fused silica (UV-grade)
access to raw signals	no	weight (min.)	3.4 kg (incl. cable)
reference standard	distilled water	dimensions (Ø x I)	optical path length 35 mm:
onboard memory	8 GB		44 x 473 mm / 517.5 mm
integrated temperature sensor	0 45 °C		optical path length 5 mm:
resolution temperature sensor	0.1 °C		44 x 457 mm / 501.5 mm
integration via	con::cube V3		optical path length 1 mm: 44 x 453 mm / 497.5 mm
	con::lyte V5 (D-320-pro2) and	operating temperature	0 45 °C
	adapter cable (C-32-V3)	operating pressure	0 3 bar
power supply	10 18 VDC	high pressure specification (optional)	10 bar
power consumption (typical)	3 W	installation / mounting	submersed or in a flow cell
power consumption (sleep model)	60 mW	flow velocity	3 m/s (max.)
power consumption (max.)	20 W	mechanical stability	30 Nm
interface to s::can terminals	M12 RSTS 8Y (IP67), RS485, Ethernet	ingress protection class	IP68
interface to third party terminals	con::nect V3 incl. Modbus RTU, REST API, Modbus TCP/IP	automatic cleaning	media: compressed air or autobrush permissible pressure: 3 6 bar
digital interface (for cleaning	1 digital in/out	storage temperature	-10 65 °C
devices)	1 digital out	conformity - environmental testing	EN 60721-3
network connection	100Base-T Ethernet, WLAN	conformity - EMC	EN 61326-1
status information	RGB LED ring	conformity - RoHS 2	EN 50581
internal sensors	supply voltage sensor, tilt sensor,	standard warranty	2 years
	rotation sensor	extended warranty (optional)	3 years

surface water					
		parameter			
		turbidity [NTU/FTU]	UV254 [Abs/m]	UV254 f [Abs/m]	part number
uv::lyser V	min.	0	0	0	G3-U5-R-05-N0-xxx
(5 parameters, 5 mm OPL)	max.	1400	500	420	

drinking water					
		parameter			
		turbidity [NTU/FTU]	UV254 [Abs/m]	UV254 f [Abs/m]	part number
uv::lyser V (5 parameters, 35 mm OPL)	min.	0	0	0	G3-U5-D-35-NO-xxx
	max.	170	71	60	

## spectro::lyser™ titanium pro

spectro::lyser™ titanium pro monitors depending on the application an individual selection of: TSS, turbidity, NO<sub>3</sub>-N, COD, BOD, TOC, DOC, UV254, NO<sub>2</sub>-N, color, BTX, O<sub>3</sub>, HS-, AOC, fingerprints, spectral alarms and temperature

- · s::can plug & measure
- · measuring principle: UV-Vis spectrometry over the total range (190-750 nm)
- · ideal for desalination and sea water
- · rugged design with titanium grade 2 housing
- · factory precalibrated, with advanced calibration service included
- · long term stable and maintenance free in operation
- · automatic cleaning with compressed air or brush
- · mounting and measurement directly in the media (InSitu) or in a flow cell (monitoring station)
- · multiparameter probe with adjustable open path length
- · adaption of optical path lengths to 35 mm, 5 mm, 2 mm or 0.5 mm possible



up to 10 bar operating pressure

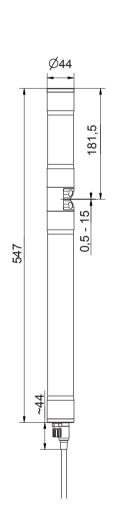


up to 50 °C operating temperature



highly resistant titanium grade 2

recommended accessories					
part number	article name				
B-32-xxx	s::can compressor				
B-44	cleaning valve				
B-44-2					
D-315-xxx	con::cube				
F-120-V3	carrier s::can spectrometer V3 & V2 probe, vertical attachment				
S-11-xx-moni	moni::tool Software				





Software

measuring principle	UV-Vis spectrometry 190 - 750 nm	interface to third party terminals	con::nect incl. gateway modbusRTU	
	UV spectrometry 190 - 390 nm	cable length	7.5 m fixed cable (-075) or	
measuring principle detail	xenon flash lamp, 256 photo diodes		1 m fixed cable (-010)	
automatic compensation instrument	two beam measurement, complete	cable type	PU jacket	
	spectrum	housing material	titanium grade 2 (3.7035)	
automatic compensation cross sensitivities	turbidity / solids / organic substances	window material	optical path length 5 0.5 mm: sapphire	
precalibrated ex-works	all parameters		optical path length 35 mm:	
accuracy standard solution (>1 mg/l)	NO <sub>3</sub> -N: +/- 2% +1/OPL[mg/I]*		fused silica (UV-grade)	
	COD-KHP: +/-2% +10/OPL[mg/l]*	weight (min.)	2.8 kg (incl. cable)	
	(* OPL optical pathlength in mm)	dimensions (Ø x I)	44 mm x 547 mm / 591 mm	
access to raw signals	access to spectral information	operating temperature	0 50 °C	
reference standard	distilled water	operating pressure	0 10 bar	
onboard memory	656 KB	installation / mounting	submersed or in a flow cell	
integrated temperature sensor	-10 50 °C	flow velocity	3 m/s (max.)	
resolution temperature sensor	0.1 °C	mechanical stability	30 Nm	
integration via	con::cube	ingress protection class	IP68	
	con::lyte	automatic cleaning	media: compressed air or autobrush	
	con::nect	storage temperature	-10 50 °C	
power supply	11 15 VDC	conformity - EMC	EN 61326-1, EN 61326-2-3	
power consumption (typical)	4.2 W	conformity - safety	EN 61010-1	
power consumption (max.)	20 W	standard warranty	2 years	
interface to s::can terminals	MIL connector, RS485	extended warranty (optional)	3 years	

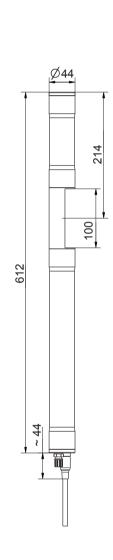
sea water										
		parameter	parameter							
		turbidity [NTU/FTU]	TOC [mg/l]	DOC [mg/l]	NO <sub>3</sub> -N [mg/l]	UV254 [Abs/m]	UV254 f [Abs/m]	part number		
(T. 1.11) TOO DOO NO NO	min.	0	0	0	0	0	0	SP-1-015-p0-s-TI-010 / -075		
	max.	400	60	45	45	165	140	(incl. Global Calibration o1)		
spectro::lyser <sup>TM</sup> UV-Vis	min.	0	0	0	0	0	0	SP-1-035-p0-s-TI-010 / -075		
(Turbidity, TOC, DOC, NO <sub>3</sub> -N)	max.	170	25	20	20	70	60	(incl. Global Calibration o1)		
spectro::lyser™ UV-Vis (Turbidity, TOC, DOC, NO <sub>3</sub> -N)	min.	0	0	0	0	0	0	SP-1-005-p0-s-TI-010 / -075		
	max.	1200	180	140	140	500	420	(incl. Global Calibration o1)		

## spectro::lyser™ (UV)

spectro::lyser™ UV monitors depending on the application an individual selection of: NO<sub>2</sub>-N, TSS (est), turbidity (est) NO<sub>3</sub>-N, COD, BOD, TOC, UV254, BTX, fingerprints and spectral alarms, temperature and pressure

- · s::can plug & measure
- measuring principle: spectrometry over the UV range (190-390 nm)
- · multiparameter probe with adjustable open path length
- · ideal for surface water, ground water, drinking water and waste water
- · long term stable and maintenance free in operation
- · factory precalibrated, local multi-point calibration possible
- · automatic cleaning with compressed air or brush/ruck::sack
- mounting and measurement directly in the media (InSitu) or in a flow cell (monitoring station)
- · operation via s::can terminals & s::can software
- robust and precise adaption of optical path lengths to 35 mm, 15 mm or 5 mm possible
- · easy mounting without clogging

part number	article name
A-005-s	Inserts for optical pathlength 5 mm, stainless steel
A-015-s	Inserts for optical pathlength 15 mm, stainless steel
B-32-xxx	s::can compressor
B-44	cleaning valve
B-44-2	
D-330-xxx	con::cube V3
F-120-V3	carrier s::can spectrometer V3 & V2 probe, vertical attachment
F-446-2	flow cell autobrush - for spectro::lyser™ pathlength 100 mm
S-11-xx-moni	moni::tool Software





Spare Parts & Accessories

measuring principle	UV spectrometry 190 - 390 nm	window material	optical path length 15 0.5 mm:
measuring principle detail xenon flash lamp, 256 photo diodes automatic compensation instrument two beam measurement, complete spectrum			sapphire
			optional: optical path length 100 5 mm: fused silica (UV-grade)
automatic compensation cross sensitivities	turbidity / solids / organic substances	weight (min.)	3.4 kg (incl. cable)
precalibrated ex-works	all parameters	dimensions (Ø x I)	optical path length 100 mm:
accuracy standard solution (>1 mg/l)	NO <sub>3</sub> -N: +/- 2% +1/OPL[mg/l]* COD-KHP: +/-2% +10/OPL[mg/l]* (* OPL optical pathlength in mm)		44 x 612 mm / 656 mm optical path length 35 0.5 mm: 44 x 547 mm / 591 mm
access to raw signals	access to spectral information	operating temperature	0 45 °C
reference standard	distilled water	operating pressure	0 5 bar
	656 KB	high pressure specification	10 bar
integrated temperature sensor	-10 50 °C	(optional)	
resolution temperature sensor	0.1 °C	explosion proof specification	RL 2014/34/EU, TÜV-A16 ATEX 3001Q ATEX Marking:
integrated pressure sensor (optional)	0 1.2/2/11 bar	(optional)	
resolution pressure sensor	1:1000 of measuring range		II 2 G Ex db IIC T6 Gb
integration via	con::cube	installation / mounting	submersed or in a flow cell
	con::lyte_	flow velocity	3 m/s (max.)
	con::nect	mechanical stability	30 Nm
power supply	11 15 VDC	ingress protection class	IP68
power consumption (typical) power consumption (max.)	4.2 W 20 W	automatic cleaning	media: compressed air or autobrush
			permissible pressure: 3 6 bar
interface to s::can terminals	MIL connector, RS485	storage temperature	-10 50 °C
interface to third party terminals	con::nect incl. gateway modbusRTU	conformity - EMC	EN 61326-1, EN 61326-2-3
cable length	7.5 m fixed cable (-075) or	conformity - safety	EN 61010-1
	1 m fixed cable (-010)	standard warranty	2 years
cable type housing material	PU jacket stainless steel 1.4404	extended warranty (optional)	3 years

ground water							
		parameter					
		turbidity est [NTU/FTU]	TOC [mg/l]	NO <sub>2</sub> -N [mg/l]	NO <sub>3</sub> -N [mg/l]	UV254 [Abs/m]	part number
spectro::lyser™ UV	min.	0	0	0	0	0	SP-2-035-p0-s-N0-010 / -075
(turbidity est, NO <sub>3</sub> -N, TOC, UV254, NO <sub>2</sub> -N)	max.	85	20	5	20	70	(incl. Global Calibration g2)

surface water											
		parameter	parameter								
		turbidity est [NTU/FTU]	TOC [mg/I]	NO <sub>2</sub> -N [mg/l]	NO <sub>3</sub> -N [mg/l]	UV254 [Abs/m]	part number				
spectro::lyser™ UV	min.	0	0	0	0	0	SP-2-035-p0-s-N0-010 / -075				
(turbidity est, NO <sub>3</sub> -N, TOC, UV254, NO <sub>2</sub> )	max.	85	30	5	15	70	(incl. Global Calibration r2)				
spectro::lyser™ UV	min.	0	0	0	0	0	SP-2-015-p0-s-N0-010 / -075 (incl. Global Calibration r2)				
(turbidity est, NO <sub>3</sub> -N, TOC, UV254, NO <sub>2</sub> )	max.	200	60	15	35	165					
spectro::lyser™ UV (turbidity est, NO <sub>3</sub> -N, TOC, UV254, NO <sub>2</sub> -N)	min.	0	0	0	0	0	SP-2-005-p0-s-N0-010 / -075				
	max.	600	180	40	100	500	(incl. Global Calibration r2)				

drinking water								
		parameter						
		turbidity est [NTU/FTU]	TOC [mg/l]	NO <sub>2</sub> -N [mg/I]	NO <sub>3</sub> -N [mg/I]	UV254 [Abs/m]	part number	
spectro::lyser™ UV	min.	0	0	0	0	0	SP-2-100-p0-sN0-010 / -075	
(turbidity est, NO <sub>2</sub> -n, NO <sub>3</sub> -N, TOC, DOC, UV254)	max.	30	8	2	7	25	(incl. Global Calibration d2)	








## i::scan

i::scan monitors depending on the application an individual selection of: turbidity, TOC, DOC, UV254, UV254 f, color, UVT10, UVT10 f, UVT100 f and temperature

- · s::can plug & measure
- turbidity: measurement according to EPA 180.1 and ISO 7027, 90° scattering (35 mm path length)
- · new light emitting technology
- $\cdot$  no consumables, no moving parts
- · special, non-fouling optical window material
- · low power consumption (less than 1 W typical)
- · dual-beam compensated optics
- optional automatic cleaning compressed air (InSitu, only for version -075 with fixed cable) or autobrush
- · long term stable, 100 % corrosion free
- · plug connection or fixed cable
- · 5000 hours maintenance free operation
- mounting and measurement directly in the media (InSitu) or in a flow cell (monitoring station)
- · can be mounted directly in a mains pipe / pressure pipe
- · operation via s::can terminals & s::can software

recommended accessories	
part number	article name
B-32-xxx	s::can compressor
D-315-xxx	con::cube
F-110-iscan	carrier i::scan, for easy horizontal attachment
F-446-m-iscan	Brush unit AutoBrush, Pom-C (for i::scan)
S-11-xx-moni	moni::tool Software











© s::can GmbH

Terminals

technical specification measuring principle	35 mm optical path length:	power supply	10 18 VDC
OF THE	spectrometry	power consumption (typical)	20 mA @ 12V
	combined 180° absorption and 90°	power consumption (max.)	200 mA @ 12V
	scattering	interface to s::can terminals	RS485, MODBUS
	turbidity: according to EPA 180.1	cable length	7.5 m fixed cable (-075) or
	and ISO 7027 5 mm optical path length:	<u> </u>	plug connection (-000)
	absorption	housing material	PEEK, POM-C
resolution	turbidity (35 mm): 0.001 NTU/FTU	weight (min.)	approx. 330 g
resolution	turbidity (5 mm): 0.01 NTU/FTU (0.1 above 1000 NTU/FTU) color: 0.01 Hazen	dimensions (Ø x I)	35 mm path length: 38.5 x 325 mm
	UV254: 0.015 Abs/m		5 mm path length:
	TOC: 0.01 mg/l		38.5 x 295 mm
accuracy (standard solution)	turbidity submersed (5 mm): 2 NTU/	operating temperature	0 45 °C
	FTU or +/- 5 %*	operating pressure	0 8 bar
	turbidity in flow cell (35 mm): 0.02 NTU/FTU or +/- 2.5 %*	installation / mounting	submersed or in a flow cell
		flow velocity	3 m/s (max.)
	color: 1 Hazen or +/- 2.5 %* TOC: 0.1 mg/l or +/- 2.5 %* UV254: 0.1 Abs/m or +/- 2.5 %* (*whichever is greater)	automatic cleaning	with autobrush or compressed air (only possible for version (-075) with fixed cable) permissible pressure: 3 6 bar
automatic compensation instrument	dual-beam and 180° path	storage temperature	-20 60 °C
precalibrated ex-works	all parameters	conformity - EMC	EN 61326-1
reference standard	distilled water		EN 61326-2-3
onboard memory	512 MB	conformity - safety	EN 61010-1
integrated temperature sensor	-20 70 °C	protection class (-000)	IP67
resolution temperature sensor	0.06 °C	protection class (-075)	IP68
integration via	con::cube con::lyte con::nect	·	





i::scan installed in-pipe



The i::scan can be mounted and removed in the pipe without shutting of the nano::station with i::scan water flow.



		parameter	rameter							
		turbidity [NTU/FTU]	color (app) [Hazen]	color (tru) [Hazen]	TOC [mg/l]	DOC [mg/l]	UV254 [Abs/m]	UV254 f [Abs/m]	UVT10 [%]	part number
::scan_NTU/FTU	min.	0								Y01-1-r-000 / -075
	max.	800								
::scan_NTU/FTU+Color	min.	0	0	0						Y02-1-r-000 / -075
	max.	800	500	500						
::scan_NTU/FTU+UV254	min.	0					0	0	25	Y03-2-r-000 / -075
	max.	800					70	70	100	
::scan_NTU/	min.	0	0	0			0	0	25	Y04-2-r-000 / -075
FTU+UV254+Color	max.	800	500	500			70	70	100	
::scan_NTU/FTU+TOC_	min.	0			0	0	0			Y05-3-r-000 / -075
eq+UV254	max.	800			25	25	70			
::scan_NTU/FTU+TOC_	min.	0	0	0	0	0	0			Y06-3-r-000 / -075
eq+UV254+Color	max.	800	500	500	25	25	70			
::scan_NTU/FTU	min.	0								Y13-1-c-075
5 mm path length)	max.	3000								

drinking water										
		parameter	ırameter							
		turbidity [NTU/FTU]	color (app) [Hazen]	color (tru) [Hazen]	TOC [mg/l]	DOC [mg/l]	UV254 [Abs/m]	UV254 f [Abs/m]	UVT10 [%]	part number
i::scan_NTU/FTU	min.	0								Y01-1-d-000 / -075
	max.	800								
::scan_NTU/FTU+Color	min.	0	0	0						Y02-1-d-000 / -075
n	max.	800	500	500						
::scan_NTU/FTU+UV254	min.	0					0	0	25	Y03-2-d-000 / -075
	max.	800					70	70	100	
::scan_NTU/	min.	0	0	0			0	0		Y04-2-d-000 / -075
FTU+UV254+Color	max.	800	500	500			70	70		
::scan_NTU/FTU+TOC_	min.	0			0	0	0			Y05-3-d-000 / -075
eq+UV254	max.	800			25	25	70			
::scan_NTU/FTU+TOC_	min.	0	0	0	0	0	0			Y06-3-d-000 / -075
eq+UV254+Color	max.	800	500	500	25	25	70			1



# Ionselective Probes









ammo::lyser in aquarium

© s::can GmbH

### **ISE-Probes**



fig.1: ammo::lyser $^{\text{TM}}$  - electrodes

#### "Why do we measure"

#### ammo::lyser™

Due to human activities (primarily agriculture, industry and insufficient waste water treatment) many natural waters suffer from a surplus of nutrients which severely impairs water quality and ecology. Using the ammo∷lyser™ the essential nutrient ammonium can be measured continuously and accurately down to the low concentrations encountered in natural waters.

Ammonium is always present in water in equilibrium with ammonia, the latter being especially toxic to fish even at very low concentrations. The equilibrium between ammonium and ammonia is pH driven. As the ammo::lyser™ provides pH together with ammonium it is used in natural waters as well as in fish farms to detect harmful conditions in real time.

When drinking water is disinfected with chloramines, formed In-Situ by reaction of chlorine with ammonium, a continuous ammonium measurement is critical for efficient control of the disinfection process - the ammo::lyser $^{\text{TM}}$  is capable to succeed also this application.

In addition, the ammo::lyser can be equipped with a ISE-nitrate electrode in order to be able to monitor the most common nitrogen parameters NO3-N and NH4-N simultaneously. Drinking water suppliers (source water quality) and also environmental agencies have already been using ammo::lysers for years now.

#### fluor::lvser

The fluor::lyser is a version of the s::can ion selective probe that can be used for the online measurement of fluoride. It is used for continuous monitoring and online process control by water utilities that fluoridate their drinking water.



### **ISE-Probes**

#### "How do we measure"

All s::can ISE probes are ion selective multiparameter probes that can measure multiple water quality parameters continuously (On-Line) and directly in the water without the need for complex and maintenance intensive sample pre-treatment.

All s::can ISE probes can be operated according to the "plug & measure" principle. With a simple plug connection, which provides power supply and data communication. The s::can sensors are connected to an s::can terminal and are ready for use. All s::can ISE probes are pre-calibrated ex works. The "plug & measure" principle avoids complex installation procedures on site and thus does not only save time during initial operation, but also reduces avoidable errors to a minimum.

The highly optimised design completely eliminates all moving parts in contact with the water. This reduces failures, spare part costs and maintenance dramatically.

Using standardised mounting devices, s::can ISE probes can be installed quickly and effortlessly, either submersed (InSitu) or in a flow through setup (Bypass, monitoring station).

s::can ISE probes utilise an automatic cleaning system that uses compressed air for removal of fouling. This system has proven highly efficient and reliable, even in untreated wastewater. Because of this, regular manual cleaning is not required, thus significantly reducing maintenance for the operator.

Like all other s::can instruments, s::can ISE probes are intelligent instruments and recognise and communicate all measurement related and technical issues as soon as they occur.

Although typically not or not often required, it is possible to adjust the calibration of the ammo::lyser™ to the actual matrix in which it is operated, in case deviations between online readings and reference analyses should be observed. Even the validation of the accuracy of the local calibration can be performed without taking the instrument out of the water.

The robust ion selective membrane has a typical lifetime of 6 months in applications with low NH4-N concentrations, e.g. in river water. In applications with higher ammonium loads, as in waste water influent, the typical lifetime of the membrane increases to as much as  $1\ \text{to}\ 2\ \text{years}.$ 

In order to compensate possible interferences online and automatically the ammo::lyser™ can measure potassium, pH and temperature all together with ammonium. In some applications substantial changes in these parameters can be observed, which interfere with the ammonium measurement. Thus online measurements are used to eliminate this influence and allow an ammonium measurement with the highest possible accuracy. The results of these additional sensors (see figure 1: ammo::lyser™ electrodes) can be displayed as well. When applying the ammo::lyser™ in waters of stable compositions or high concentrations of ammonium, the need to perform such compensations is much reduced. Under such circumstances the unique selectivity of the ammonium membrane is sufficient to achieve reliable measurement results.

Using the combination of innovative algorithms that model the Nernst equation and extensive compensation of possible interferences makes it possible to apply the ammo::lyser  $^{\text{TM}}$  also in low concentration ranges (below 0.5 mg/L), throughout applications where ion selective sensors of other manufacturers do not function satisfactory.

The durable membranes of the ammo::lyser<sup>TM</sup> can be exchanged individually when necessary - without the need to replace expensive electrodes or even complete cartridges. The unique non-porous, solid-state reference electrode ensures long lifetime in this way the regular costs for spare parts are reduced to a minimum.

Its unrivalled measurement features in combination with the lowest possible total costs - initial cost and foreseeable operational costs - make the s::can ISE probe the most attractive solution available today.


© s::can GmbH

### ammo::lyser™ eco

ammo::lyser<sup>TM</sup> II eco: monitors  $NH_4$ -N and temperature ammo::lyser<sup>TM</sup> III eco+pH additionally monitors pH ammo::lyser<sup>TM</sup> III eco+ $NO_3$ -N additionally monitors  $NO_3$ -N ammo::lyser<sup>TM</sup> III eco+ $NO_3$ -N additionally monitors pH and  $NO_3$ -N ammo::lyser<sup>TM</sup> IV eco+pH+ $NO_3$ -N additionally monitors pH and  $NO_3$ -N ammo::lyser<sup>TM</sup> VI eco+pH+ $NO_3$ -N additionally monitors pH and chloride

- · s::can plug & measure
- · measuring principle: ISE (ionselective electrodes) without potassium compensation
- · multiparameter probe
- · long term stable, factory precalibrated
- · minimal maintenance, automatic cleaning with compressed air
- · unique, non-porous / non-leaking reference electrode for technically unrivalled and consistent performance
- · ISE refurbishment the easy way to minimise maintenance
- easy & quick mounting and measurement directly in the media (InSitu) or in a flow cell (monitoring station)
- automatic temperature compensation and pH compensation possible
- ideal for surface water, ground water, drinking water and waste water
- $\cdot$  life time of ISE: typically 6 month (for applications <1mg/l NH $_4$ -N), resp. 1 to 2 years (for applications >1mg/l NH $_4$ -N)
- · plug connection or fixed cable

recommended accessories				
part number	article name			
B-44 B-44-2	cleaning valve			
C-1-010-sensor	1 m connection cable for s::can physical and ISE probes			
F-11-oxi-ammo	carrier oxi::lyser / soli::lyser / s::can ISE probes			
F-45-ammo	flow cell for ammo::lyser™			









© s::can GmbH

technical specification			
measuring principle	ISE	power consumption (typical)	0.72 W
measuring principle detail	NH4-N: ionophore membrane	interface to s::can terminals	sys plug (IP67), RS485
	pH: non-porous reference electrode NO3-N: ionophore membrane	cable length	7.5 m fixed cable (-075) or plug connection (-000)
	CI-: ionophore membrane	cable type	PU jacket
resolution	NH4-N, K, NO3-N, CI, F:	housing material	stainless steel 1.4571, POM-C
	0.01 at 0.0219.99 mg/l	weight (min.)	2.7 kg
	0.1 at 20.0 99.9 mg/l 1 at 100 1000 mg/l	dimensions (Ø x I)	60 x 326 mm
	T: 0.1 °C	operating temperature	0 60 °C
accuracy (standard solution)	NH4-N: +/-3% or +/-0.5mg/l*	operating pressure	0 1 bar
accuracy (Standard Solution)	(*whichever is greater)	installation / mounting	submersed or in a flow cell
automatic compensation cross	E-532-eco-xxx: temp	process connection	bayonet
sensitivities	E-532-eco-pH-xxx: temp, pH	flow velocity	0.01 m/s (min.), 3 m/s (max.)
	E-532-eco-NO <sub>3</sub> -N-xxx: temp E-532-eco-NO <sub>3</sub> -N-pH-xxx: temp, pH	automatic cleaning	media: compressed air permissible pressure: 2 4 bar
	E-532-eco-CL-xxx: temp	storage temperature (electrode)	2 40 °C
	E-532-eco-CL-pH-xxx: temp, pH	storage temperature (sensor)	2 40 °C
precalibrated ex-works	all parameters	conformity - EMC	EN 50081-1, EN 50082-1, EN
response time (T90)	0 60 sec.		60555-2, EN 60555-3
integration via	con::cube	conformity - safety	EN 61010-1
	con::lyte	protection class (-000)	IP67
	con::nect	protection class (-075)	IP68
power supply	10 30 VDC	·	

measuring range								
		parameter						
		NH <sub>4</sub> -N [mg/l]	NO <sub>3</sub> -N [mg/l]	pH [pH]	CI- [mg/I]	temperature [°C]	part number	
ammo::lyser™ II eco	min.	0.1				0	E-532-eco-000 / -075	
(NH <sub>4</sub> -N, temp)	max.	1000				60		
ammo::lyser™ III eco+Cl- (NH <sub>4</sub> -N, temp, Cl-)	min.	0.1			1	0	E-532-eco-CL-000 / -075	
	max.	1000			1000	60		
ammo::lyser™ III eco+NO <sub>3</sub> -N	min.	0.1	0.3			0	E-532-eco-NO <sub>3</sub> -N-000 / -075	
NH <sub>4</sub> -N, temp, NO <sub>3</sub> -N)	max.	1000	1000			60		
mmo::lyser™ III eco+pH	min.	0.1		2		0	E-532-eco-pH-000 / -075	
NH <sub>4</sub> -N, temp, pH)	max.	1000		12		60		
ammo::lyser™ IV eco+Cl- (NH <sub>4</sub> -N, temp, Cl-, pH)	min.	0.1		2	1	0	E-532-eco-CL-pH-000 / -075	
	max.	1000		12	1000	60		
mmo::lyser™ IV eco+NO <sub>3</sub> -N+pH	min.	0.1	0.3	2		0	E-532-eco-NO <sub>3</sub> -N-pH-000 / -075	
(NH <sub>4</sub> -N, temp, NO <sub>3</sub> -N, pH)	max.	1000	1000	12		60		

## ammo::lyser™ pro

ammo::lyser™ III pro monitors NH<sub>4</sub>-N and temperature
ammo::lyser™ IV pro+pH monitors NH<sub>4</sub>-N, temperature and pH
ammo::lyser™ IV pro+NO<sub>2</sub>-N monitors NH<sub>4</sub>-N, temperature and NO<sub>2</sub>-N

- · s::can plug & measure
- · measuring principle: ISE (ionselective electrodes) with potassium compensation
- · multiparameter probe
- · long term stable, factory precalibrated
- · automatic cleaning with compressed air
- easy & quick mounting and measurement directly in the media (InSitu) or in a flow cell (monitoring station)
- · ISE refurbishment the easy way to minimise maintenance
- unique, non-porous / non-leaking reference electrode for technically unrivalled and consistent performance
- · operation via s::can terminals & s::can software
- automatic temperature and potassium compensation, pH compensation possible
- · ideal for surface water, ground water, drinking water and waste water
- · minimal maintenance
- · life time of ISE: typically 6 month (for applications <1mg/l NH<sub>4</sub>-N), resp. 1 to 2 years (for applications >1mg/l NH<sub>4</sub>-N)
- · plug connection or fixed cable

recommended accessories					
part number	article name				
B-44	cleaning valve				
B-44-2					
C-1-010-sensor	1 m connection cable for s::can physical and ISE probes				
F-11-oxi-ammo	carrier oxi::lyser / soli::lyser / s::can ISE probes				
F-45-ammo	flow cell for ammo::lyser™				
F-45-process	process connection 1/4" G				









© s::can GmbH

Terminals

measuring principle	ISE	cable length	7.5 m fixed cable (-075) or
measuring principle detail	NH4-N: ionophore membrane		plug connection (-000)
	K: ionophore membrane	cable type	PU jacket
	pH: non-porous reference electrode	housing material	stainless steel 1.4571, POM-C
	NO3-N: ionophore membrane	weight (min.)	2.7 kg
resolution	NH4-N, K, NO3-N, CI, F:	dimensions (Ø x I)	60 x 326 mm
	0.01 at 0.0219.99 mg/l	operating temperature	0 60 °C
	0.1 at 20.0 99.9 mg/l 1 at 100 1000 mg/l	operating pressure	0 1 bar
	T: 0.1 °C	installation / mounting	submersed or in a flow cell
accuracy (standard solution)	NH4-N: +/-3% or +/-0.1mg/I*	process connection	bayonet
	(*whichever is greater)	flow velocity	0.01 m/s (min.)
automatic compensation cross	E-532-pro-xxx: temp, K		3 m/s (max.)
sensitivities	E-532-pro-pH-xxx: temp, pH, K	automatic cleaning	media: compressed air
	E-532-pro-NO <sub>3</sub> -N-xxx: temp, K		permissible pressure: 2 4 ba
precalibrated ex-works	all parameters	storage temperature (electrode)	2 40 °C
response time (T90)	60 0 sec.	storage temperature (sensor)	2 40 °C
integration via	con::cube	conformity - EMC	EN 50081-1
S	con::nect		EN 50082-1
	con::lyte		EN 60555-2
power supply	10 30 VDC		EN 60555-3
power consumption (typical)	0.72 W	conformity - safety	EN 61010-1
interface to s::can terminals	sys plug (IP67), RS485	protection class (-000)	IP67
	1,7.1.10.1.17	protection class (-075)	IP68


		parameter	parameter					
		NH <sub>4</sub> -N [mg/l]	NO <sub>3</sub> -N [mg/l]	K [mg/l]	pH [pH]	temperature [°C]	part number	
ammo::lyser™ III pro (NH <sub>4</sub> -N, K, temp)	min.	0.1		1		0	E-532-pro-000 / -075	
	max.	1000		1000		60		
ammo::lyser <sup>TM</sup> IV pro+NO <sub>3</sub> -N (NH <sub>4</sub> -N, NO <sub>3</sub> -N, K, temp)	min.	0.1	0.3	1		0	E-532-pro+NO <sub>3</sub> -N-000 / -075	
	max.	1000	1000	1000		60		
ammo::lyser™ IV pro+pH (NH <sub>4</sub> -N, pH, K, temp)	min.	0.1		1	2	0	E-532-pro+pH-000 / -075	
	max.	1000		1000	12	60		

# fluor::lyser II

#### fluor::lyser II monitors fluoride and temperature

- · s::can plug & measure
- · measuring principle: ISE (ionselective electrodes)
- · no cross sensitivities in typical drinking water applications
- · multiparameter probe
- · long term stable, factory precalibrated
- · automatic cleaning with compressed air
- easy and quick mounting and measurement directly in the media (InSitu) or in a flow cell (monitoring station)
- · operation via s::can terminals & s::can software
- · ideal for drinking water
- · minimal maintenance
- · plug connection or fixed cable

recommended accessories					
part number	article name				
B-44 B-44-2	cleaning valve				
C-1-010-sensor	1 m connection cable for s::can physical and ISE probes				
F-11-oxi-ammo	carrier oxi::lyser / soli::lyser / s::can ISE probes				
F-45-ammo	flow cell for ammo::lyser™				
F-45-process	process connection 1/4" G				









© s::can GmbH

Software

measuring principle	ISE	operating temperature	0 60 °C	
measuring principle detail	F: ionophore membrane	installation / mounting	submersed or in a flow cell	
	reference electrode	process connection	G 1 1/2" outside	
automatic compensation instrument	temperature	flow velocity	0.01 m/s (min.)	
potential interfering ions	OH- (at >pH8), AI3+, Ca2+, Fe3+,		3 m/s (max.)	
	Si4+	pH range	4.5 7.5	
precalibrated ex-works	all parameters	ingress protection class	IP68	
integration via	con::cube	automatic cleaning	media: compressed air	
	con::lyte		permissible pressure: 2 4 bar	
	con::nect	storage temperature	0 60 °C	
power supply	10 30 VDC	storage temperature (electrode)	2 40 °C	
power consumption (typical)	0.72 W	storage temperature (sensor)	2 40 °C	
nterface to s::can terminals	sys plug (IP67), RS485	conformity - EMC	EN 50081-1	
cable length	7.5 m fixed cable (-075) or	, and the second second	EN 50082-1	
	plug connection (-000)		EN 60555-2	
cable type	PU jacket		EN 60555-3	
nousing material	stainless steel 1.4571, POM-C	conformity - safety	EN 61010-1	
veight (min.)	2.7 kg	protection class (-000)	IP67	
dimensions (Ø x I)	60 x 326 mm	protection class (-075)	IP68	

measuring range						
		parameter				
		F [mg/l]	temperature [°C]	part number		
fluor::lyser II	min.	0.1	0	E-542-000 / -075		
	max.	1000	60			



# **Physical Probes**









oxi::lyser

© s::can GmbH

# **Physical Probes**

#### "Why do we measure"

#### $oxi::lyser^{TM}$

In drinking water applications the oxi::lyser™ is mainly used in early warning systems detecting problems in raw water quality: Reduced dissolved oxygen concentrations are often an indicator for harmful microbial or chemical contaminations of the water. Applied in natural waters or on fish farms the oxi::lyser™ can detect anaerobic conditions, which are life threatening aquatic organisms, and thus it helps to prevent ecological as well as economic damage.

#### pH::lyser

Drinking water suppliers use the pH::lyser for the continuous process monitoring and control of chemical and physical treatment steps that are characterised by changes in pH, such as neutralisation, flocculation or mixing of source waters. Furthermore, the pH::lyser is applied in early warning systems that monitor source water quality, both in ground and surface water.

#### redo::lyser

In drinking water treatment the redo::lyser is used mainly for process monitoring and control of treatment steps that result in significant changes of the oxidation-reduction potential. Besides this, the redo::lyser is also applied as a component in early warning systems that monitor source water quality, both in ground and surface water.

#### condu::lyser

The condu::lyser is used for quality control in drinking water production and distribution. From source to tap the electrical conductivity of the drinking water is an essential parameter indicating the level of salts dissolved and thus the purity of the water.

#### chlori::lyser

When drinking water is disinfected through chlorination it is necessary to continuously control the actual free chlorine level. This is crucial in the first place to ensure efficient disinfection and secondly to prevent regrowth of microorganisms in the finished water. For these two tasks it is necessary to carefully process control the level of free chlorine, also in order to prevent the concentration of harmful disinfection byproducts that can be formed in the presence of chlorine.



fig.1: oxi::lyser™



fig.2: condu::lyser



fig.3: pH::lyser



# Physical Probes

#### "How do we measure"

Just as all other s::can instruments the s::can physical probes can be operated according to the "plug & measure" principle. With a simple plug connection, which provides power supply and data communication, the s::can probes are connected to an s::can terminal and are ready for use. All s::can probes are pre-calibrated ex works and do not require any conditioning before they can be used - all can be used continuously (OnLine) and directly in the water (InSitu). The "plug & measure" principle avoids complex installation procedures on site and thus does not only save time during initial operation, but also reduces avoidable errors.

The highly optimised design completely eliminates all moving parts in contact with the water. This reduces failures and maintenance dramatically.

Using standardised mounting devices s::can physical probes can be installed quickly and effortlessly, either submersed (InSitu) or in a flow through setup (by-pass, monitoring station).

Like all other s::can instruments s::can physical probes are intelligent instruments - amongst others local calibrations are stored on the probes and auto-diagnosis procedures are used to ensure best possible operation.

#### oxi::lyser<sup>TM</sup> (see fig.1)

is an optical multi-parameter probe that measures the concentration of dissolved oxygen and the temperature directly in the water. The oxi::lyser™ does not need a minimum flow to produce accurate readings and integrates the temperature measurement for On-Line correction. The sensing element, which uses the principle of fluorescence for the oxygen measurement, is neither affected nor damaged by direct exposure to sunlight. Under normal conditions, fouling of the sensing element will not affect the results. However, to be sure that fouling is kept to a minimum, the oxi::lyser™ can be cleaned automatically with compressed air. The oxi::lyser uses no replaceable parts or consumables. Therefore, when operated properly there will be no costs for spare parts at all. For the oxi::lyser™ we guarantee replacement of spare parts free of charge for the first three years after delivery (upon presenting the warranty card).

#### condu::lyser (see fig.2)

is a multi-parameter probe that measures conductivity and temperature directly in the water. The condu::lyser does not require a minimum flow to produce accurate readings and uses the temperature to correct the conductivity measurement online. The 4-electrode measurement of the electrical conductivity produces results that are practically independent of possible fouling. The condu::lyser uses no replaceable parts or consumables. Therefore, when operated properly there will be no costs for spare parts at all.

#### pH::lyser (see fig.3)

is a multi-parameter probe that measures the pH value and temperature directly in the water. The pH::lyser uses the temperature to correct the result of the pH measurement online. The non-porous, solid-state reference electrode ensures excellent pH readings and a long lifetime of the electrode.

#### redo::lyser

is a probe that measures the oxidation-reduction potential (also known as redox potential) and temperature directly in the water. The non-porous, solid state reference electrode ensures excellent ORP readings and a long lifetime of the electrode.

#### chlori::lyser

chlori::lyser monitors free or total chlorine - mounted in a flow cell setup. Due to the membrane covered amperometric measuring principle, flow and pH fluctuations of the water do not influence the measurement result. Additionally, the integrated temperature compensation and the special, third electrode completely eliminates potential interferences.

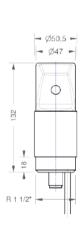
Their unrivalled measurement features in combination with the lowest possible total costs - initial cost and foreseeable operational costs - make s::can sensors the most attractive solution available today.

## oxi::lyser<sup>TM</sup>

#### oxi::lyser™ monitors disolved oxygen & temperature

- · s::can plug & measure
- · measuring principle: optical / fluorescence
- · multiparameter sensor
- · ideal for surface water, ground water, drinking water and waste water
- · long term stable and maintenance free in operation
- · factory precalibrated
- · automatic cleaning with compressed air
- · mounting and measurement directly in the media (InSitu) or in a flow cell
- · no flow necessary
- · operation via s::can terminals & s::can software
- · minimal maintenance (no consumables)

recommended accessories			
part number	article name		
B-44 B-44-2	cleaning valve		
C-1-010-sensor	1 m connection cable for s::can physical and ISE probes		
D-315-xxx	con::cube		
D-320-xxx	con::lyte		
F-45-oxi	flow cell for oxi::lyser™ and soli::lyser		





Terminals

measuring principle	fluorescence	housing material	CPVC, stainless steel, epoxy
resolution	0.01 mg/l O <sub>2</sub>	weight (min.)	540 g
accuracy (standard solution)	O <sub>2</sub> : +/- 0.02 mg/l or +/- 1 %*	dimensions (Ø x I)	50.5 mm x 132 mm
	(*whichever is greater)	operating temperature	0 60 °C
response time (T90)	60 0 sec.	operating pressure	0 7 bar
reference standard	saturated sodium sulfite solution	installation / mounting	submersed or in a flow cell
integrated temperature sensor	0 50 °C	process connection	R 1 1/2"
resolution temperature sensor	0.2 °C	pH range	2 10
integration via	con::cube	ingress protection class	IP68
	con::lyte con::nect	automatic cleaning	media: compressed air permissible pressure: 2 4.5 bar
power supply	6 16 VDC	storage temperature	0 60 °C
power consumption (max.)	0.32 W	conformity - EMC	EN 50081-2, EN55011
interface to s::can terminals	sys plug (IP67), RS485	conformity - safety	EN 61000-4, EN61010-1
cable length	10 m	extended warranty (optional)	3 years


measuring range				
		parameter		
		O <sub>2</sub> [mg/l]	temperature [°C]	part number
oxi::lyser (O <sub>2</sub> , temp)	min.	0	0	E-501-075
(O <sub>2</sub> , temp)	max.	25	50	

## pH::lyser

pH::lyser eco monitors pH & temperature pH::lyser pro: high temperature range

- · s::can plug & measure
- measuring principle: unique, non-porous / non-leaking combined reference electrode for technically unrivalled and consistent pH performance
- · multiparameter sensor
- · ideal for surface water, ground water, drinking water and waste water
- · long term stable and maintenance free in operation
- · factory precalibrated
- · mounting and measurement directly in the media (InSitu) or in a flow cell
- · operation via s::can terminals & s::can software
- · optional: automatic cleaning with compressed air
- · plug connection or fixed cable

part number	article name
C-1-010-sensor	1 m connection cable for s::can physical and ISE probes
D-315-xxx	con::cube
D-320-xxx	con::lyte
F-12-sensor	carrier s::can physical probes
F-45-four	flow cell for four s::can physical probes
F-46-four-iscan	i::scan flow cell for up to 3 additional s::can probes
F-45-sensor	flow cell for s::can sensor
S-11-xx-moni	moni::tool Software







© s::can GmbH

technical specification			
measuring principle	potentiometric	housing material	stainless steel 1.4404/1.4401,
measuring principle detail	combined, non-porous reference electrode		POM-C or
resolution	0.01 pH		stainless steel 1.4404/1.4401, PVC
accuracy (standard solution)	0.1 pH		(E-514-4-075)
automatic compensation instrument	temperature	weight (min.)	400 g
response time (T90)	30 0 sec.	dimensions (Ø x I)	33 x 257 mm
integrated temperature sensor	0 90 °C	operating pressure	0 10 bar
integration via	con::cube	installation / mounting	submersed or in a flow cell
mtogration tia	con::lyte	process connection	quick connect
	con::nect	flow velocity	3 m/s (max.)
power supply	9 18 VDC		0.01 m/s (min.)
power consumption (typical)	0.8 W	automatic cleaning	media: compressed air
power consumption (max.)	1 W		permissible pressure: 3 6 bar
interface to s::can terminals	sys plug (IP67), RS485	storage temperature (electrode)	-5 30 °C
cable length	7.5 m fixed cable (-075) or	storage temperature (sensor)	-10 60 °C
00010 10119111	plug connection (-000)	conformity - EMC	EN 61326-1
cable type	PU jacket	conformity - safety	EN 61010-1
	, , , , , , , , , , , , , , , , , , , ,	operating temperature (eco)	0 70 °C
		operating temperature (pro)	0 90 °C
		protection class (-000)	IP67
		protection class (-075)	IP68

measuring range						
		parameter	parameter			
		pH [pH]	temperature [°C]	part number		
pH::lyser eco	min.	2	0	E-514-2-000 / -075		
(pH, temp)	max.	12	70			
pH::lyser pro	min.	0	0	E-514-3-000 / -075		
(pH, temp)	max.	13	90			

### redo::lyser

redo::lyser monitors ORP and temperature redo::lyser pro: high temperature range

- · s::can plug & measure
- measuring principle: unique, non-porous / non-leaking combined reference electrode for technically unrivalled and consistend ORP performance
- · multiparameter sensor
- · ideal for surface water, ground water and drinking water, also waste water
- · long term stable and maintenance free in operation
- · factory precalibrated
- · mounting and measurement directly in the media (InSitu) or in flow cell
- · operation via s::can terminals & s::can software
- · plug connection or fixed cable

recommended accessories			
part number	article name		
C-1-010-sensor	1 m connection cable for s::can physical and ISE probes		
D-315-xxx	con::cube		
D-320-xxx	con::lyte		
F-12-sensor	carrier s::can physical probes		
F-45-four	flow cell for four s::can physical probes		
F-46-four-iscan	i::scan flow cell for up to 3 additional s::can probes		
F-45-sensor	flow cell for s::can sensor		
S-11-xx-moni	moni::tool Software		







© s::can GmbH

technical specification			
measuring principle	potentiometric	weight (min.)	400 g
measuring principle detail	combined, non-porous reference	dimensions (Ø x I)	33 x 257 mm
	electrode	operating pressure	0 10 bar
resolution	1 mV	installation / mounting	submersed or in a flow cell
accuracy (standard solution)	+/- 10 mV	process connection	quick connect
response time (T90)	30 0 sec.	flow velocity	0.01 m/s (min.)
integrated temperature sensor	0 90 °C		3 m/s (max.)
integration via	con::cube	automatic cleaning	media: compressed air
	con::lyte		permissible pressure: 3 6 bar
	con::nect	storage temperature (electrode)	-5 30 °C
power supply	9 18 VDC	storage temperature (sensor)	-10 60 °C
power consumption (typical)	0.8 W	conformity - EMC	EN 61326-1
power consumption (max.)	1 W	conformity - safety	EN 61010-1
interface to s::can terminals	sys plug (IP67), RS485	operating temperature (eco)	0 70 °C
cable length	7.5 m fixed cable (-075) or	operating temperature (pro)	0 90 °C
	plug connection (-000)	protection class (-000)	IP67
housing material	stainless steel 1.4404/1.4401, POM-C	protection class (-075)	IP68

measuring range				
		parameter		
		redox [mV]	temperature [°C]	part number
redo::lyser eco	min.	-2000	0	E-513-2-000 / -075
(ORP, temp)	max.	2000	70	
redo::lyser pro	min.	-2000	0	E-513-3-000 / -075
(ORP, temp)	max.	2000	90	

## condu::lyser

#### condu::lyser monitors conductivity, temperature & salinity\*

- · s::can plug & measure
- measuring principle condu::lyser: 4-electrode, direct-contact measurement
- · multiparameter sensor
- · ideal for surface water, ground water, drinking water and waste water
- · long term stable and maintenance free in operation
- · factory precalibrated
- · mounting and measurement directly in the media (InSitu) or in a flow cell
- · operation via s::can terminals & s::can software
- $\cdot$  plug connection or fixed cable

part number	article name
C-1-010-sensor	1 m connection cable for s::can physical and ISE probes
D-315-xxx	con::cube
D-320-xxx	con::lyte
F-12-sensor	carrier s::can physical probes
F-45-four	flow cell for four s::can physical probes
F-46-four-iscan	i::scan flow cell for up to 3 additional s::can probes
F-45-sensor	flow cell for s::can sensor
S-11-xx-moni	moni::tool Software







© s::can GmbH

technical specification			
measuring principle	4-electrode, direct-contact	weight (min.)	240 g
resolution	1 μS/cm	dimensions (Ø x I)	33 x 237 mm
accuracy (standard solution)	1% of reading	operating temperature	0 70 °C
automatic compensation instrument	temperature	operating pressure	0 20 bar
integrated temperature sensor	-20 130 °C	installation / mounting	submersed or in a flow cell
integration via	con::cube	process connection	quick connect
	con::lyte con::nect	flow velocity	0.01 m/s (min.) 3 m/s (max.)
power supply	7 30 VDC	automatic cleaning	media: compressed air
power consumption (typical)	0.06 W		permissible pressure: 2 6 bar
power consumption (max.)	0.15 W	storage temperature	0 60 °C
interface to s::can terminals	sys plug (IP67), RS485	conformity - EMC	EN 61326-1
cable length	7.5 m fixed cable (-075) or	protection class (-000)	IP67
	plug connection (-000)	protection class (-075)	IP68
housing material	Stainless steel 1.4435, FDA-approved PEEK, POM-C	<u> </u>	·

measuring range						
		parameter				
		conductivity [µS/cm]	temperature [°C]	salinity* [PSU]	part number	
condu::lyser	min.	0	0	2	E-511-2-000 / -075	
	max.	500000	70	42		

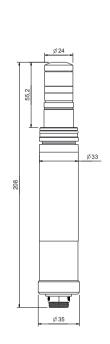
<sup>\*</sup> Salinity measurement ist only possible in combination with con::cube terminal

### chlori::lyser

chlori::lyser monitors free chlorine (CI2 + HOCI + OCI-) or total chlorine (free chlorine + combined chlorine)

- · s::can plug & measure
- · measuring principle: amperometric (membrane covered)
- · ideal for drinking and pool
- · long term stable and lowest maintenance in operation
- · replacement of membrane only once a year
- · readings stable even at high fluctuations of pH, temperature and flow
- compensates fluctuations of pH in an unmatched way pH range from 4 to 9 FCI; pH range from 4 to 12 TCI
- · low cross sensitivity to many surfactants
- · factory precalibrated
- · mounting and measurement in a flow cell
- · operation via s::can terminals & s::can software
- · additionally also measures temperature

recommended accessories			
part number	article name		
D-315-xxx	con::cube		
S-11-xx-moni	moni::tool Software		
F-45-four	flow cell for four s::can physical probes		
C-1-010-sensor	1 m connection cable for s::can physical and ISE probes		
E-525-1/2-KIT	Total Chlorine electrolyte and membrane cap (spare parts)		
E-520-1/2-KIT	Free Chlorine electrolyte and membrane cap (spare parts)		





Software

Spare Parts & Accessories

technical specification			
measuring principle	amperometric	interface to s::can terminals	sys plug (IP67), RS485
measuring principle detail	potentiostatic 3-electrode system	housing material	PVC
resolution	E-520-1 and E-525-1: 0.001 mg/l		Stainless steel 1.4571
	E-520-2 and E-525-2: 0.01 mg/l)	weight (min.)	150 g
automatic compensation instrument	temperature	dimensions (Ø x I)	35 x 208 mm
automatic compensation cross	pH	operating temperature	0 45 °C
sensitivities		operating pressure	0 3 bar
response time (T90)	2 min.	installation / mounting	flow cell
integration via	con::cube	process connection	quick connect
	con::lyte	recomended flow	15 30 l/h (in s::can flow cell)
	con::nect	pH range FCI	4 9
power supply	9 30 VDC	pH range TCI	4 12
power consumption (typical)	0.5 W	storage temperature	0 45 °C
power consumption (max.)	0.6 W	conformity - EMC	EN 61326-1

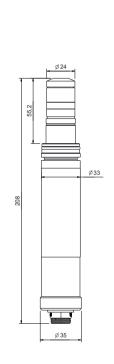
measuring range					
			parameter		
		free chlorine [mg/l]	total chlorine [mg/l]	temperature [°C]	part number
chlori::lyser	min.	0		0	E-520-1-000
(FCI)	max.	2		45	
chlori::lyser	min.	0		0	E-520-2-000
(FCI)	max.	20		45	
chlori::lyser	min.		0	0	E-525-1-000
(FCI)	max.		2	45	
chlori::lyser (FCI)	min.		0	0	E-525-2-000
	max.		20	45	

# chlodi::lyser

#### chlodi::lyser monitors chlorine dioxide (CLD)

- · s::can plug & measure
- · measuring principle: amperometric (membrane covered)
- · ideal for all kinds of water treatment
- · long term stable and lowest maintenance in operation
- · replacement of membrane only once a year
- · readings stable even at high fluctuations of pH, temperature and flow
- · strong surfactants are tolerated
- · not cross sensitive to chlorine
- · factory precalibrated
- · mounting and measurement in a flow cell
- · operation via s::can terminals & s::can software
- · additionally also measures temperature

mank mumakan	article name
part number	article name
C-1-010-sensor	1 m connection cable for s::can physical and ISE probes
E-508-1/2-EL	Chlorine Dioxide electrolyte (spare part)
E-508-1/2-SET	Chlorine Dioxide membrane cap (spare part)
D-315-xxx	con::cube
F-45-four	flow cell for four s::can physical probes
F-45-sensor	flow cell for s::can sensor
S-11-xx-moni	moni::tool Software





Terminals

measuring principle	amperometric	housing material	PVC
neasuring principle detail	potentiostatic 2-electrode system,		Stainless steel 1.4571
	membrane covered	weight (min.)	150 g
resolution	0.1 mg/l for 0 - 200 mg/l	dimensions (Ø x I)	35 x 208 mm
automatic compensation instrument	temperature	operating temperature	0 50 °C
response time (T90)	1 min.	operating pressure	0 1 bar
integration via	con::cube	installation / mounting	flow cell
	con::lyte	process connection	quick connect
	con::nect	recomended flow	15 30 l/h (in s::can flow cell)
power supply	9 30 VDC	pH range	2 11
power consumption (typical)	0.5 W	storage temperature	0 45 °C
power consumption (max.)	0.6 W	conformity - EMC	EN 61326-1
interface to s::can terminals	sys plug (IP67), RS485	protection class (-000)	IP67

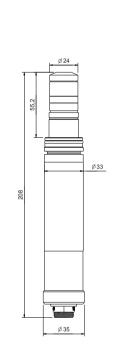
measuring range					
	parameter				
		chlorine dioxide [mg/l]	temperature [°C]	part number	
chlodi::lyser	min.	0	0	E-508-1-000	
	max.	2	50		
chlodi::lyser	min.	0	0	E-508-2-000	
	max.	20	50		

## hyper::lyser

hyper::lyser monitors hydrogen peroxide (H2O2)

- · s::can plug & measure
- · measuring principle: amperometric (membrane covered)
- · ideal for all kinds of water treatment
- · long term stable and lowest maintenance in operation
- · replacement of membrane only once a year
- · readings stable even at high fluctuations of pH, temperature and flow
- · strong surfactants are tolerated
- · factory precalibrated
- · mounting and measurement in a flow cell
- · operation via s::can terminals & s::can software
- · additionally also measures temperature

part number	article name
C-1-010-sensor	1 m connection cable for s::can physical and ISE probes
D-315-xxx	con::cube
E-509-1/2-EL	Hydrogen Peroxide electrolyte (spare part)
E-509-1/2-SET	Hydrogen Peroxide membrane cap (spare part)
F-45-four	flow cell for four s::can physical probes
F-45-sensor	flow cell for s::can sensor
S-11-xx-moni	moni::tool Software





Software

technical specification			
measuring principle	amperometric	housing material	PVC
measuring principle detail	potentiostatic 2-electrode system,		Stainless steel 1.4571
	membrane covered	weight (min.)	150 g
resolution	0.1 mg/l for 0 - 200 mg/l	dimensions (Ø x I)	35 x 208 mm
	1 mg/l for 0 - 2000 mg/l	operating temperature	0 45 °C
automatic compensation instrument	temperature	operating pressure	0 1 bar
response time (T90)	5 10 min.	installation / mounting	flow cell
integration via	con::cube con::lyte	process connection	quick connect
		recomended flow	15 30 I/h (in s::can flow cell)
	con::nect	pH range	2 11
power supply	9 30 VDC	storage temperature	0 45 °C
power consumption (typical)	0.5 W	conformity - EMC	EN 61326-1
power consumption (max.)	0.6 W	protection class (-000)	IP67
interface to s::can terminals	sys plug (IP67), RS485	proteotion diaco ( dee,	07

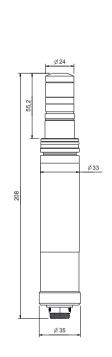
measuring range					
	parameter				
		hydrogen peroxide [mg/l]	temperature [°C]	part number	
hyper::lyser	min.	0	0	E-509-1-000	
	max.	200	45		
hyper::lyser	min.	0	0	E-509-2-000	
	max.	2000	45		

### peroxy::lyser

#### peroxy::lyser monitors peracetic acid (PAA)

- · s::can plug & measure
- · measuring principle: amperometric (membrane covered)
- · ideal for all kinds of water treatment
- · long term stable and lowest maintenance in operation
- · replacement of membrane only once a year
- $\cdot\,$  readings stable even at high fluctuations of pH, temperature and flow
- · strong surfactants are tolerated
- not cross sensitive to high concentrations of hydrogen peroxide
- · factory precalibrated
- · mounting and measurement in a flow cell
- · operation via s::can terminals & s::can software
- · additionally also measures temperature

part number	article name
C-1-010-sensor	1 m connection cable for s::can physical and ISE probes
D-315-xxx	con::cube
F-45-four	flow cell for four s::can physical probes
F-45-sensor	flow cell for s::can sensor
S-11-xx-moni	moni::tool Software
E-515-1/2-SET	Peracetic Acid membrane cap (spare part)
E-515-1/2-EL	Peracetic Acid electrolyte (spare part)





Software

technical specification			
measuring principle	amperometric	housing material	PVC
measuring principle detail	potentiostatic 2-electrode system,		Stainless steel 1.4571
	membrane covered	weight (min.)	150 g
resolution	0.1 mg/l for 0 - 200 mg/l	dimensions (Ø x I)	35 x 208 mm
	1 mg/l for 0 - 2000 mg/l	operating temperature	0 45 °C
automatic compensation instrument	temperature	operating pressure	0 1 bar
response time (T90)	1.5 5 min.	installation / mounting	flow cell
integration via	con::cube	process connection	quick connect
	con::lyte	recomended flow	15 30 l/h (in s::can flow cell)
	con::nect	pH range	1 6
power supply	9 30 VDC	storage temperature	0 45 °C
power consumption (typical)	0.5 W	conformity - EMC	EN 61326-1
power consumption (max.)	0.6 W	protection class (-000)	IP67
interface to s::can terminals	sys plug (IP67), RS485	,	'

measuring range					
		parameter			
		PAA [mg/l]	temperature [°C]	part number	
peroxy::lyser	min.	0	0	E-515-1-000	
	max.	200	45		
peroxy::lyser	min.	0	0	E-515-2-000	
	max.	2000	45		



# **Terminals**









con::lyte

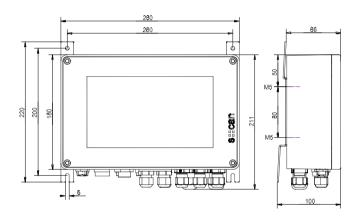
© s::can GmbH

### con::cube V3

- · s::can high-end IoT (Internet of Things) terminal based on an industrial PC, IP65
- widescreen color graphical display (9") and touch screen
- highly intuitive use, informative visualization & easy operation: time series, optical spectra and all events in clear text
- sensor and station management of up to 64 parameters: automatic cleaning, data logging, sample & calibration including history and multipoint calibration, sensor function check, user management and easy data transfer via USB-stick
- · low power operation with less than 3 watts (@ 15 min. measuring interval): wide range AC and DC variants available
- IoT (Internet of Things) and M2M (Machine to Machine) connectivity: 100 Mb/s Ethernet, 300 Mb/s WLAN and optional worldwide WCDMA 4G interface, remote control (http) and data transfer into "Cloud" via FTP, SSH and TML
- process interface to SCADA via Modbus RTU/TCP, SDI-12, Profibus DP, analog 0/4-20 mA and relay outputs (state)
- integration of third-party sensors via analog 0/4-20 mA and digital (solid state) inputs, Modbus RTU/TCP
- easily extendable & all moni::tool features available: 8 slots to customize I/Os, moni::tool software pre-installed, additional software features like online data validation and event detection optional

standard accesso	ries
part number	article name
S-11-04-moni	moni::tool - Basic s::can monitoring station software for 4 parameters
D-315-out-relay	4 digital outputs (output module), provides 4 configurable relay contacts 1A
D-303-LX	Linux Application Licence (obligatory to D-330)





integration of	1 x s::can spectrometer probe and 4 x s::can sensors or ISE probes
display	color-display 9" TFT
function indicator	4 x LED
operation via	integrated touch-screen (optional) Ethernet - Browser or VNC WIFI - Browser or VNC USB (keyboard, mouse) 3G modem (optional)
operating system	Linux
main memory	2 GB RAM
onboard memory	16 GB
interface to s::can spectrometric probes	M12 RSTS 8Y (IP67), RS485, Ethernet
interface to s::can sensors	4 x sys plug, RS485
interface to third party sensors	Modbus RTU/TCP, analog inputs
network connection	802.11n a/b/g WIFI 300Mb/s Ethernet LAN 1 Gb/s worldwide 3G HSPA+
interface to SCADA	Modbus RTU/TCP, Profibus DP (optional), SDI-12 (optional), analog outputs
data transfer	via SSH, FTP, TML (XML) and USB stick
remote control	via http

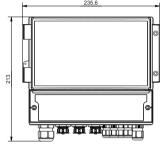
part number	article name
C-31-eu	Optional 2 m power cable
C-31-us	Optional 2 m power cable
C-32-MIL	Cable to connect a V2 spectrometer probe to a con::cube V3 terminal
D-315-3GLX	Worldwide 3D internet connection via Quad-band HSPA (up to 5.7 Mbps/21 Mbps)
D-315-in-mA	2 analogue inputs (input module), provides 2 analogue inputs (4-20mA) for integration of 3rd party readings
D-315-in-relay	2 digital inputs (input module), provides 2 digital IN (5-24V) for integration of 3rd party readings
D-315-out-mA	2 analogue outputs (output module), provides data transfer to PLC systems
D-315-out-Profibus	provides Profibus DPV0 for data transfer to PLC systems
D-315-out- SDI12	SDI 12 (output module), provides SDI 12 for data transfer to PLC systems
D-315-anten- na-pro	External, high range antenna option for con::cube, incl. 10 m extension cable
D-315-anten- na-plug	Internal antenna adapter cable and connector, option for con::cube
S-11-autosam- pler	moni::tool - auto sampler feature
S-11-basic-PLC	moni::tool - basic PLC functionality (time control, pulsing, custom bits)
S-11-camera	moni::tool - camera input
S-11-data-export	moni::tool - automatic data transfer (via SSH, FTP, TML)
S-11-free-for- mula	moni::tool - configureable mathematic formula
S-11-SMS	moni::tool - SMS notification
S-14-vali	vali::tool - s::can data validation software
S-15-ana	ana::tool - s::can event detection software
F-51	weather shield for s::can terminals
S-20-MVA	Complete license of all moni::tool modules, vali::tool and ana::tool

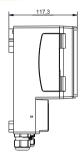
power supply	D-330-230: 100 240 VAC D-330-024: 10 36 VDC
power consumption (typical)	1.5 W (in sleep mode) 10 W (no analogue ports) 30 W (fully equipped)
power consumption (max.)	20 W (no analogue ports) 60 W (fully equipped)
grounding	<0.5 Ohm to process media
analog outputs	up to 8x2 x 0/4-20 mA
analog inputs	up to 8x2 x 0/4-20 mA
outputs for automatic cleaning	2
digital inputs	up to 8x2 x 14 VDC
relay outputs	4 x 2A (500 VAC)
system error relay	1 x 2A (500 VAC)
dimensions (width x height x depth)	280 x 209 x 85 mm
housing material	aluminium alloy, powder coated
weight (min.)	4 kg
operating temperature	-20 50 °C
storage temperature	-20 60 °C
storage humidity	5 90 %
ingress protection class	IP65
conformity - EMC	EN 61326-1
conformity - safety	IEC/EN/UL/CSA 61010-1 IEC/EN/UL/CSA 61010-2-201 IEC/EN 60529
part number 24V	D-330-024
part number 230V	D-330-230

### con::lyte

- · low-cost terminal for control applications
- · power efficient LCD display and ergonomic UI
- sensor and station management of up to 2 (eco) or 6 (pro) parameters
- control of automatic cleaning, data logging, sample & calibration, sensor function check and easy data transfer via USB-stick
- process interface to SCADA or con::cube via Modbus RTU, Profibus DP, analog 4-20 mA and relay outputs (state/PWM/Pulse)
- · integration of third-party sensors via analog and digital I/Os
- outstanding control features: easy threshold and alarm limits with hysteresis, 3 opt. PID or 2-point controllers
- · certifications: CE, UL, CSA and RCM







data transfer USB stick power supply 100-240 VAC (50-60 Hz) power consumption (max.) 25 W analog inputs 1 x 0/4-20 mA outputs for automatic cleaning 1 (2nd cleaning device via relay output) digital inputs 2 digital input flow detector 1 relay outputs 2 x 6A (600 VAC) system error relay 1 x 6A (600 VAC) dimensions (width x height x depth) 235.6 x 213 x 117.3 mm housing material	technical specification	
operation via keypad onboard memory 512 MB interface to SCADA Modbus RTU (optional), Profibus DP (optional), analog outputs data transfer USB stick power supply 100-240 VAC (50-60 Hz) power consumption (max.) 25 W analog inputs 1 x 0/4-20 mA outputs for automatic cleaning 1 (2nd cleaning device via relay output) digital inputs 2 digital input flow detector 1 relay outputs 2 x 6A (600 VAC) system error relay 1 x 6A (600 VAC) dimensions (width x height x depth) 235.6 x 213 x 117.3 mm housing material	display	LCD
onboard memory 512 MB interface to SCADA Modbus RTU (optional), Profibus DP (optional), analog outputs  data transfer USB stick power supply 100-240 VAC (50-60 Hz) power consumption (max.) 25 W analog inputs 1 x 0/4-20 mA outputs for automatic cleaning 1 (2nd cleaning device via relay output)  digital inputs 2 digital input flow detector 1 relay outputs 2 x 6A (600 VAC) system error relay 1 x 6A (600 VAC) dimensions (width x height x depth) 235.6 x 213 x 117.3 mm housing material	function indicator	2 x LED
interface to SCADA Modbus RTU (optional), Profibus DP (optional), analog outputs  data transfer USB stick power supply 100-240 VAC (50-60 Hz) power consumption (max.) 25 W analog inputs 1 x 0/4-20 mA outputs for automatic cleaning 1 (2nd cleaning device via relay output)  digital inputs 2 digital input flow detector 1 relay outputs 2 x 6A (600 VAC) system error relay 1 x 6A (600 VAC) dimensions (width x height x depth) 235.6 x 213 x 117.3 mm housing material PC	operation via	keypad
data transfer USB stick power supply 100-240 VAC (50-60 Hz) power consumption (max.) 25 W analog inputs 1 x 0/4-20 mA outputs for automatic cleaning 1 (2nd cleaning device via relay output) digital inputs 2 digital input flow detector 1 relay outputs 2 x 6A (600 VAC) system error relay 1 x 6A (600 VAC) dimensions (width x height x depth) 235.6 x 213 x 117.3 mm housing material PC	onboard memory	512 MB
power supply 100-240 VAC (50-60 Hz) power consumption (max.) 25 W analog inputs 1 x 0/4-20 mA outputs for automatic cleaning 1 (2nd cleaning device via relay output) digital inputs 2 digital input flow detector 1 relay outputs 2 x 6A (600 VAC) system error relay 1 x 6A (600 VAC) dimensions (width x height x depth) 235.6 x 213 x 117.3 mm housing material PC	interface to SCADA	Modbus RTU (optional), Profibus DP (optional), analog outputs
power consumption (max.)  analog inputs  1 x 0/4-20 mA  outputs for automatic cleaning  digital inputs  2 digital input flow detector  relay outputs  2 x 6A (600 VAC)  system error relay  dimensions (width x height x depth)  housing material  25 W  2 x 0/4-20 mA  1 (2nd cleaning device via relay output)  2 x 6A (600 VAC)  1 x 6A (600 VAC)  235.6 x 213 x 117.3 mm	data transfer	USB stick
analog inputs  1 x 0/4-20 mA  outputs for automatic cleaning  1 (2nd cleaning device via relay output)  digital inputs  2 digital input flow detector  relay outputs  2 x 6A (600 VAC)  system error relay  1 x 6A (600 VAC)  dimensions (width x height x depth)  housing material  1 x 0/4-20 mA  2 (2nd cleaning device via relay output)  1 x 6A (600 VAC)  235.6 x 213 x 117.3 mm	power supply	100-240 VAC (50-60 Hz)
outputs for automatic cleaning  1 (2nd cleaning device via relay output)  digital inputs  2 digital input flow detector  1 relay outputs  2 x 6A (600 VAC)  system error relay  1 x 6A (600 VAC)  dimensions (width x height x depth)  235.6 x 213 x 117.3 mm  housing material	power consumption (max.)	25 W
digital inputs 2 digital input flow detector 1 relay outputs 2 x 6A (600 VAC) system error relay 1 x 6A (600 VAC) dimensions (width x height x depth) 235.6 x 213 x 117.3 mm housing material PC	analog inputs	1 x 0/4-20 mA
digital input flow detector 1 relay outputs 2 x 6A (600 VAC) system error relay 1 x 6A (600 VAC) dimensions (width x height x depth) 235.6 x 213 x 117.3 mm housing material PC	outputs for automatic cleaning	
relay outputs 2 x 6A (600 VAC) system error relay 1 x 6A (600 VAC) dimensions (width x height x depth) 235.6 x 213 x 117.3 mm housing material PC	digital inputs	2
system error relay 1 x 6A (600 VAC) dimensions (width x height x depth) 235.6 x 213 x 117.3 mm housing material PC	digital input flow detector	1
dimensions (width x height x depth) 235.6 x 213 x 117.3 mm housing material PC	relay outputs	2 x 6A (600 VAC)
housing material PC	system error relay	1 x 6A (600 VAC)
	dimensions (width x height x depth)	235.6 x 213 x 117.3 mm
	housing material	PC
weight (min.) 1300 g	weight (min.)	1300 g
operating humidity 5 90 %	operating humidity	5 90 %
storage temperature -20 50 °C	storage temperature	-20 50 °C
storage humidity 5 90 %	storage humidity	5 90 %
ingress protection class IP65	ingress protection class	IP65
conformity - EMC EN 61326-1	conformity - EMC	EN 61326-1
conformity - safety EN 61010-1	conformity - safety	EN 61010-1
conformity - RoHS 2 EN 50581	conformity - RoHS 2	EN 50581

integration of	1 x i::scan, s::can sensor or s::can ISE probe
interface to s::can sensors	1 x sys plug, RS485
analog outputs	2 x 4-20 mA
operating temperature (eco)	-20 45 °C
part number 230V	D-320-eco-230
con::lyte pro (6 parameters)	
integration of	pro1: i::scan, s::can sensors/ISE probes; pro2: s::can G::series, i::scan, s::can sensors/ISE probes
interface to s::can spectrometric probes	D320-pro2: 1 x MIL, RS485
interface to s::can sensors	D-320-pro1: 3 x sys plug, RS485 D-320-pro2: 2 x sys plug, RS485
analog outputs (optional license)	3 x 4-20 mA
analog outputs (optional module)	2 x 4-20 mA / 4 x 4-20 mA
operating temperature (pro1)	-20 45 °C
operating temperature (pro2)	-20 50 °C
part number 230V	D-320-pro1-230, D-320-pro2-23

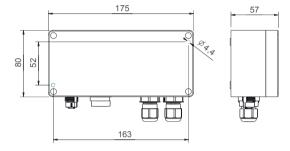
recommended access	pries
part number	article name
C-31-eu	Optional 2 m power cable
C-32-V3	Adapter cable to connect a V3 spectrometer (M12) to V2 Terminal (MIL Plug)
D-319-logger	Datalogger option for con::lyte
D-319-out-profibus	Profibus (output module for con::lyte)
D-319-out-modbus	Modbus/RTU (output module for con::lyte)
D-320-PID	3 x PID control output for con::lyte D-320
D-320-out-mA	License for 3 analog outputs (4-20 mA) for con::lyte pro

© s::can GmbH

### con::nect V3

- · s::can connection device for one spectrometer V3 probe and one cleaning device
- expand con::cube/con::lyte sensors networks (longer distances and higher number of sensors)
- · operation of one s::can spectrometer V3 probe
- · RJ45 connector for wired network access





technical specification	
integration of	1 x s::can spectrometer V3 probe with one cleaning device
operation via	via PC / notebook / any third party device
interface to s::can spectrometric probes	M12 RSTS 8Y (IP67), RS485, Ethernet
interface to PC	Ethernet (RJ45)
interface to SCADA	REST API / RS485
data transfer	via PC (visu::tool)
power supply	12 VDC

recommended accessories	
part number	article name
S-31-visu (visu::tool lyte) S-34-visu (visu::tool pro)	visu::tool lyte/pro - Data Visualisation and Analysis Tool
C-31-eu	Optional 2 m power cable
C-31-us	Ontional 2 m nower cable

power consumption (max.)	passive device
outputs for automatic cleaning	1
dimensions (width x height x depth)	80 x 175 x 57 mm (w/o cable
	bushing)
housing material	AISi12, powder coated
weight (min.)	600 g
operating temperature	-20 50 °C
storage temperature	-20 50 °C
ingress protection class	IP65
part number	B-33-012



## Software



moni::tool<sup>TM</sup>

A true software revolution that changes the face of water quality monitoring, data validation and event detection!

## Why use monitoring station software?

The rising popularity of online sensors means that ever increasing amounts of data are collected. Online results increase the understanding of water quality, but the amount of data can be so enormous that it is impossible to manually verify and interpret the data. Automatic validation and event detection is therefore crucial to exploit the potential of online monitoring.

## What is special about moni::tool?

s::can has developed a modular software package to improve data availability and quality. The concept looks at the whole system: hardware, software and operator. Only this all enveloping approach can guarantee that operational control and / or event detection work reliably. Using raw, unvalidated information for control or event detection will result in a high false alarm rate or in poor sensitivity.

## The modular approach:

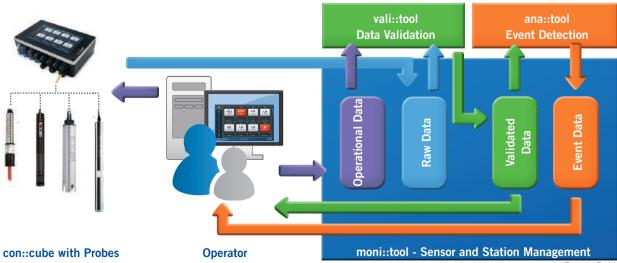
The s::can software package for water quality monitoring is split into three modules:

- moni::tool™ Sensor and Station Management
  - Provides management of probes and stations. It documents critical manipulations, from user login to maintenance and logbook keeping. It also has intuitive visualization tools to display all information in a clear and easy to understand format.
- vali:.tool Data Validation

Automatically detects, marks and (optionally) corrects untrustworthy data. It ensures only high quality data are fed into the event detection module. It also provides the user with indications on sensor maintenance requirements, as well as automatic detection of malfunctions.

• ana::tool - Event Detection

With ana::tool your existing simple water quality monitoring station morphs into a fail-safe EDS-system!

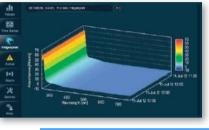


## **Sensor and Station Management**

moni::tool™

moni::tool™ is a revolutionary new platform for the management of an almost unlimited number of stations, online probes, analyzers and parameters. Intuitive operation - on site or remote - and reams of valuable features make moni::tool™ essential for state of the art sensor and station management.







## moni::tool™ - Basic Features



- Management for an almost unlimited number of stations, sensors and parameters
- Automatic installation of all s::can
- Open platform talks to any sensor type (analog 0/4-20 mA, MODBUS RTU/ TCP, solid state)



- Impressive real-time zoomable, scrollable graphical visualization of all historical data including 3D-optical spectra
- · Optimal display readability with Classic-, Day- and Night-Mode



- Easy customization of tools, devices and protocols
- Clear text help messages
- Available languages: German, English, Chinese, Japanese, Spanish, France and Turkish



- Smart-phone-style, easy to use touch interface allows intuitive operation by non-expert staff
- Minimal user input necessary, Few input options = few input mistakes
- User management: Basic / Advanced / Expert user level



- Quality controlled and documented status management of probes and stations eliminates the need for paper log books
- Station and probe management for 100% transparent documentation



- Can be used in a small monitoring station as well as in the heart of a large central data collection system
- Large local database for collection and management of all incoming data
- Secure, automatic Data export



- Data Integration into any modern data exchange system
- Probes and stations can be accessed from any suitable device
- Can be run from any standard web browser e.g. via PC, Tablet, Notebook or Smart Phone



 Protected by a user-configurable firewall



Automatic probe cleaning



- Any parameter input of any type of probe can be fed in - managed and analyzed in real time
- Multi sample function to calibrate all installed probes with minimal effort

## moni::tool™ - Additional Features

## **Automatic File Transfer**

## Automatic transfer of all relevant information from con::cube to your cloud and servers

- Customizable ASCII format (csv supported)
- Import to any spreadsheet application or database (e. g. Excel)
- SSH-Transfer, FTP-Transfer and TML-Interface (XML-Based).







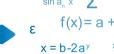
## Free Formula

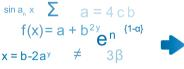
## Offers to use virtual parameters based on online measurement results using a custom "free formula" (FF)

- Converts parameters/units, example: NO3-N can be converted to NO3
- Combines monitored parameters, example: COD and flow can be used to calculate load
- Long list of supported functions, example: multiple parameters including single wavelenghts from a spectro::lyser fingerprint can be combined to create a custom Water Quality Index











## **SMS Notification**

## Sends a SMS in case a configurable condition occurs (this function uses the optional con::cube internal modem)

- Every digital output function can be used to trigger a SMS notification
- Example conditions: parameter reading over limit, event detected, failure with installation or sensor detected, etc.
- Customizable SMS message text





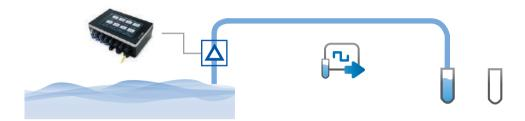


## moni::tool™ - Additional Features

## Auto Sampler

## Create your own Auto-Sampler!

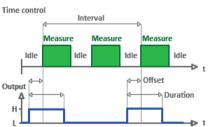
- Complete and flexible sample system
- Configure the conditions for taking samples
- Combine different conditions and program delays
- Control sample capacity either by a fill level detector or by a timer



## PLC Tools

## Enhance the process control functionality for the con::cube digital outputs

- Time Control
- Value Hysteresis downwards
- Pulsing



The output is time controlled by the the measurement cycle. Interval defines how often, Offset defines the relative position to the start of measurement and Duration defines how long the output is 'HIGH'.

## Camera Integration

## Automatically collect snapshots and watch live video stream

- Effective surveillance against vandalism
- Choose the interval of snapshots freely
- Review stored snapshots in a gallery
- Can be used with INSTAR and AXIS cameras







## **Data Validation**

## vali::tool

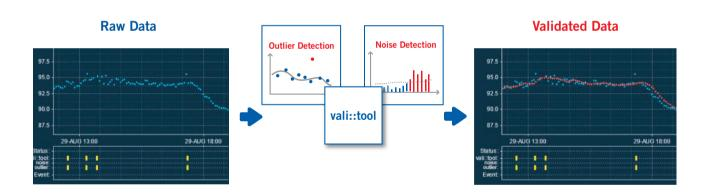
Automatic data validation makes sure that only unmarked, "clean" data are used for further analysis, training and alarms. Any non-event-related deviating data must be identified and marked before feeding them into the following event detection module.

## Why is Data Validation before Event Detection important?

vali::tool automatically detects, marks and (optionally) corrects untrustworthy data, not by using mean average - it detects outliers, noise and checks for discontinuous data. It ensures only high quality data are fed into the event detection module (ana::tool). It also provides the user with indications on sensor maintenance requirements, as well as automatic detection of malfunctions.

## How does vali::tool work?

The basic steps in the data validation are: outlier detection, noise detection and check for discontinuous data. The results of the data validation are presented as status information with the respective parameter and sensor. A station status symbol as well as a change in background color in the parameter display indicate that data quality is sub-optimal. Detailed notifications, including suggestions to remedy the issue or for maintenance, can be called up.



## vali::tool - Highlights

- Provides self-adaptive, self-controlled data validation in real time
- Ensures both sensitive and reliable alarm limits respectively setpoints for process control
- Analyzes noise, outliers and other combinations in real time to reliably detect any malfunction at an early stage
- Considers user interventions in real-time

- Application-specific training period considers normal fluctuations of individual water matrix and typical process dynamics
- Helps to dramatically reduce false alarm rates
- Configurable auto-correction of data based on threshold, outlier and noise analysis

## **Event Detection for everyone**

## ana::tool

- Affordable for everyone
- Best available EDS
- Simple, easy to use and automatic

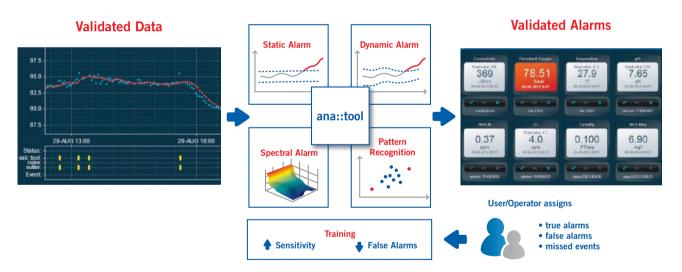
## ana::tool turns your monitoring station into an Event Detection System!

ana::tool identifies unknown and unusual conditions and enables operators to react timely to faults in the monitored system, determines normality of these data and triggers an alarm when a significant deviation from normality is detected.

## How does ana::tool work?

ana::tool evaluates measurement data that have been cleaned by the validation module. It identifies unknown and unusual conditions and enables operators to react timely to faults in the monitored system, determines normality of these data and triggers an alarm when a significant deviation from normality is detected. It combines Static Alarms, Dynamic Alarms, Pattern Recognition and Spectral Alarms.

Once an alarm is detected, the user has to provide feedback, so the system can learn what alarms are real and which ones represented normal changes in water quality. This will increase system performance over time. Gradual composition changes (e.g. seasonal variations) are accounted for by automatic training on a moving time window.



## ana::tool - Highlights

- Unmatched event detection tools based on proven algorithms for real-time event detection that use data streams from all connected probes separately or in combination
- The only software developed by the market leader to be specifically capable of exploiting the enormous information contained in UV spectra which provide the most sensitive and stable data source for event detection
- ana::tool is optimized for use of multi-dimensional spectral data, but will also work with single or multiple one-dimensional inputs
- So far the only one commercial software package that was tested and found suitable by US-EPA water security division
- All event information is automatically aggregated into a "traffic light" output and a "% deviation from normal" output. Furthermore, analogue and digital outputs as well as text notifications can be triggered
- Trains itself on any type of data streams coming in, and will learn automatically which data are useful for event detection, and which ones not

free\* one time license fee S-11-free-formula S-11-autosampler moni::tool S-11-data-export S-11-basic-PLC S-11-04-moni S-11-08-moni S-11-24-moni S-11-64-moni S-11-camera **License Options** S-11-SMS S-20-MVA S-14-vali Basic Features 4 Parameters 8 Parameters 24 Parameters 64 Parameters Automatic data transfer (via SSH, FTP, TML) Configurable mathematical formula SMS notification Auto sampler feature Basic PLC functionality (time control, pulsing, custom bits) Camera input vali::tool ana::tool (includes vali:.tool) Affordable license for all moni::tool features, vali::tool and ana::tool

## **Upgrade**

S-19-subscription s::can annual upgrade package for moni::tool

## Services

data::care packages	
S-18-data-4	data::care - quarterly data check and basic report (annual fee, online access required)
S-18-data-12	data::care - monthly data check and basic report (annual fee, online access required)
S-18-data-52	data::care - weekly data check and basic report (annual fee, online access required)
S-VPN-hosting	vpn::host - one year secure remote access from customer PC to con::cube via s::can VPN server
S-VPN-hosting-36	vpn::host - 36 months secure remote access from customer PC to con::cube via s::can VPN server

custom packages	
S-12-custom-tab	Custom moni::tool TAB, individual screen within moni::tool, completely adapted to customers requirements and applications, price on request after exact specification
S-12-custom-formula	Custom formula, individual sophisticated mathematical formulas and algorithms, price on request after exact specification

setup+training packages	
A-vf	vali::tool - setup & evaluation
A-af	ana::tool - training & evaluation

<sup>\*</sup> The basic features for 4 parameters come free of cost with every con::cube terminal

## visu::tool lyte/pro - Data Visualisation and Analysis Tool

- · visu::tool is a fast and easy-to-use data visualization software for PCs and notebooks
- in 3 simple steps you can visualize huge amounts of data from con::cube or con::lyte into single or multiple graphs
- the visu::tool "lyte" version is available for free download
- the advanced visu::tool "pro" version includes a vast amount of additional useful offline features such as data aggregation, fingerprint plots, parameter correlation
- · read s::can files (.log, .par, .csv, .xlsx and .fp files)
- · graphical user interface for parameter selection
- · save data as Excel

technical specification	
part number	S-31-visu (visu::tool lyte) S-34-visu (visu::tool pro)

# The second secon

## moni::app

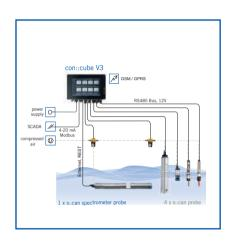
- moni::app is an app that allows you to have an overview of your data from the s::can terminal con::cube on your smartphone
- get the current state of your s::can monitoring station and analyze the data history
- check all parameters, time series, the water's spectral fingerprint and even the status of all your sensors
- wherever you are, simply open the app and immediately find out what is going on in real-time
- you can download moni::app for free for Android via Google Play and iOS via the Apple Store



echnical specification	
part number	S-50-moni-app

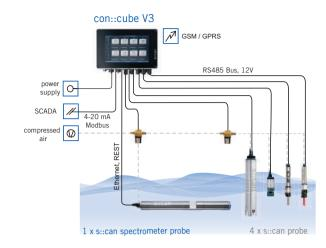


## System Configuration



## Plug & Measure - System Configuration for con::cube

- s::can high-end IoT (Internet of Things) terminal based on an industrial PC, IP65
- widescreen color graphical display (9") and touch screen
- highly intuitive use, informative visualization & easy operation: time series, optical spectra and all events in clear text
- sensor and station management of up to 64
   parameters: automatic cleaning, data logging,
   sample & calibration including history and
   multipoint calibration, sensor function check, user
   management and easy data transfer via USB-stick
- low power operation with less than 3 watts (@ 15 min. measuring interval): wide range AC and DC variants available
- IoT (Internet of Things) and M2M (Machine to Machine) connectivity: 100 Mb/s Ethernet, 300 Mb/s WLAN and optional worldwide WCDMA 4G interface, remote control (http) and data transfer into "Cloud" via FTP, SSH and TML
- process interface to SCADA via Modbus RTU/TCP, SDI-12, Profibus DP, analog 0/4-20 mA and relay outputs (state)
- integration of third-party sensors via analog 0/4-20 mA and digital (solid state) inputs, Modbus RTU/TCP
- easily extendable & all moni::tool features available: 8 slots to customize I/Os, moni::tool software pre-installed, additional software features like online data validation and event detection optional
- process software moni::tool pre-installed; additional software tools (e.g. data validation or event detection) optional
- · optional: operation in flow cell





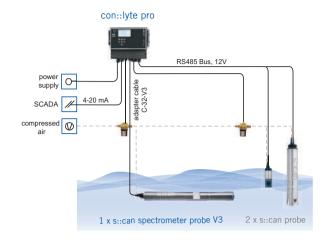
moni::app



visu::tool

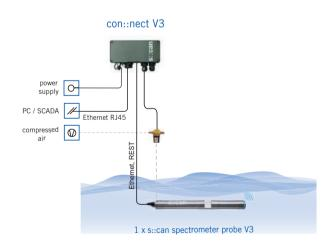
## Plug & Measure - System Configuration for con::lyte pro

- s::can low-cost terminal designed for control applications
- power efficient LCD display and ergonomic user interface
- sensor and station management of up to 6 parameters
- control of automatic cleaning, data logging, sample & calibration, sensor function check and easy data transfer via USB-stick
- process interface to SCADA or con::cube via Modbus RTU, Profibus DP, analog 4-20 mA and relay outputs (state/PWM/Pulse)
- integration of third-party sensors via analog 0/4-20 mA input and digital (solid state/count) inputs
- outstanding control features: easy threshold and alarm limits with hysteresis, 3 optional PID or 2-point controllers
- · certifications: CE, UL, CSA and RCM
- · optional: operation in flow cell



## Plug & Measure - System Configuration for con::nect V3

- s::can connection device for one spectrometer V3 probe and one cleaning device
- · operation of one s::can spectrometer V3 probe
- expand con::cube/con::lyte sensors networks (longer distances and higher number of sensors)
- · RJ45 connector for wired network access
- spectrometer probe V3 communicates directly with your mobile device via WLAN
- · optional: operation in flow cell














pipe::scan



pipe::scan for monitoring of drinking water quality

## pipe::scan

The pipe::scan is a sensor system for monitoring drinking water quality in pipes under pressure. It measures up to 10 parameters in one device: TOC, DOC, UV254, Turbidity, Color, UVT, Chlorine, pH/ Redox, Conductivity, Temperature and Pressure. The water quality data can be sent to any central database via almost any protocol. Multiple pipe::scans are the ideal solution to monitor drinking water at any point in the network.



TOC DOC UV254 Turbidity Color Chlorine

> pH/Redox Conductivity Temperature

Pressure

for i::scan

cleaning for

the i::scan.

automatic brush

Pipe saddle

2" pipe saddle for hot tap

from DN80 to DN600.

installation. Available for pipes

Provides

i::scan

Multi-parameter spectrophotometer probe.

Parameters: FTU/NTU, UV254, UVT, Color, TOC, DOC

Enclosure

Additional security for sensors and operator.

## Physical sensors

One chlori::lyser and two additional sensors (condu::lyser, pH::lyser or redo::lyser) can be installed.

Parameters: Conductivity, Free Chlorine, pH, Redox and Temperature

Optional autobrush

Base unit

Flow cell for up to 4 sensors with retractable insertion nozzle, filter, sample valve, automatic bleeder valve, pressure sensor and flow sensor (optional).

## Nano-pump

For water flow even during





Software

technical specification			
measurement interval	1 min (minimal)	operating pressure	1 10 bar
precalibrated ex-works	all parameters	installation / mounting	on 2" Hawle pipe saddle (to be
reference standard	distilled water		ordered separately)
integration via	con::cube	other operating limits	pipeline must be vented
power supply	via con::cube		installation must be on top of pipe
power consumption (typical)	14 W		no direct sunlight
power consumption (max.)	35 W	pH range	4 12
wetted materials	POM	automatic cleaning	autobrush (for i::scan)
wetted materials	stainless steel	storage temperature	0 45 °C
	fine brass EN12165 and EN12164	conformity - EMC	EN 61326-1
dimensions (width x height x depth)	220 x 450 x 340 mm	conformity - safety	EN 61010-1
weight (min.)	approx. 8 kg		RoHS
operating temperature	0 40 °C	drinking water safety certificate	ACS (Attestation de conformité
storage humidity	0 95 %		Sanitaire)
Storage namety	0 30 /0	protection class (-000)	IP67

		parameter								
		turbidity [NTU/FTU]	color (app) [Hazen]	color (tru) [Hazen]	TOC [mg/l]	DOC [mg/l]	UV254 [Abs/m]	UV254 f [Abs/m]	UVT10 [%]	part number
::scan_NTU/FTU	min.	0								Y01-1-d-000 / -075
	max.	800								
::scan_NTU/FTU+Color	min.	0	0	0						Y02-1-d-000 / -075
	max.	800	300	200						
::scan_NTU/FTU+UV254	min.	0					0	0	25	Y03-2-d-000 / -075
	max.	800					70	55	100	
::scan_NTU/	min.	0	0	0			0	0		Y04-1-d-000 / -075
TU+UV254+Color	max.	800	300	200			70	55		
::scan_NTU/FTU+TOC_	min.	0			0	0	0			Y05-3-d-000 / -075
q+UV254	max.	800			25	12	70			
::scan_NTU/FTU+TOC_	min.	0	0	0	0	0	0			Y06-3-d-000 / -075
eq+UV254+Color	max.	800	300	200	25	12	70			

chlori::lyser (stainle	ess steel version) for dr	inking water			
		parameter			
		temperature [°C]	free chlorine [mg/l]	total chlorine [mg/l]	part number
chlori::lyser	min.	0	0		E-520-1-s-000
(FCI)	max.	40	2		
chlori::lyser	min.	0		0	E-520-1-s-000
(TCI)	max.	40		2	

ph::lyser for drinking water				
		parameter		
		temperature [°C]	pH [pH]	part number
pH::lyser (pH)	min.	0	4	E-514-2-000
(pH)	max.	40	10	

condu::lyser for drinking	g water			
		parameter		
		temperature [°C]	conductivity [S/cm]	part number
condu::lyser	min.	0	0	E-511-2-000
(conductivity)	max.	40	5000	

	S-08-moni, S-11-basic-plc
P-450- PS-SET-230	pipe::scan base unit: flow cell incl. adapter plate, nano pump, insertion nozzle, vent valve, enclosure pipe::scan cable hub incl. 10 m connection cable to con::cube, con::cube V3 230 V incl. D-303LX, S-08-moni, S-11-basic-plc
P-FTU	FTU with i::scan incl. Autobrush for pipe::scan
P-FTU-COL	FTU + COLOR with i::scan incl. Autobrush for pipe::scan
P-FTU- COL-UV254	FTU + COLOR + UV245 with i::scan incl. Autobrus for pipe::scan
P-FTU- COL-UV254-TOC	FTU + COLOR + UV254 + TOC with i::scan incl. Autobrush for pipe::scan
P-FTU-UV254	FTU + UV254 with i::scan incl. Autobrush for pipe::scan
P-FTU- UV254-TOC	FTU + UV245 + TOC with i::scan incl. Autobrush f pipe::scan
P-FCL	Free Chlorine sensor, 0-2 mg/l, pressure resistant
P-TCL	Total Chlorine sensor, 0-2 mg/l, pressure resistant
P-pH	pH sensor, pressure resistant
P-ORP	ORP sensor, pressure resistant
P-EC	Conductivity sensor, pressure resistant
P-P	Pressure sensor for pipe::scan F-450-PS-P incl. D-315-in-mA

scan versions

article name

S-08-moni, S-11-basic-plc

pipe::scan base unit: flow cell incl. adapter plate,

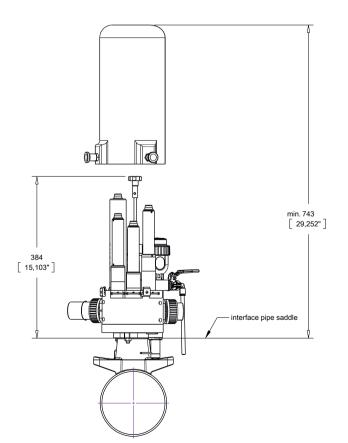
nano pump, insertion nozzle, vent valve, enclosure, pipe::scan cable hub incl. 10 m connection cable to con::cube, con::cube V3 24 Vincl. D-303LX,

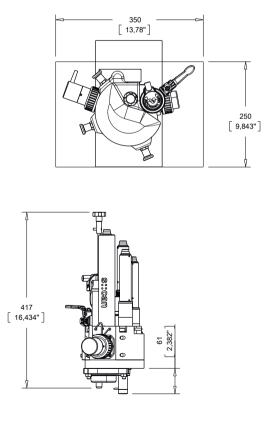
part number

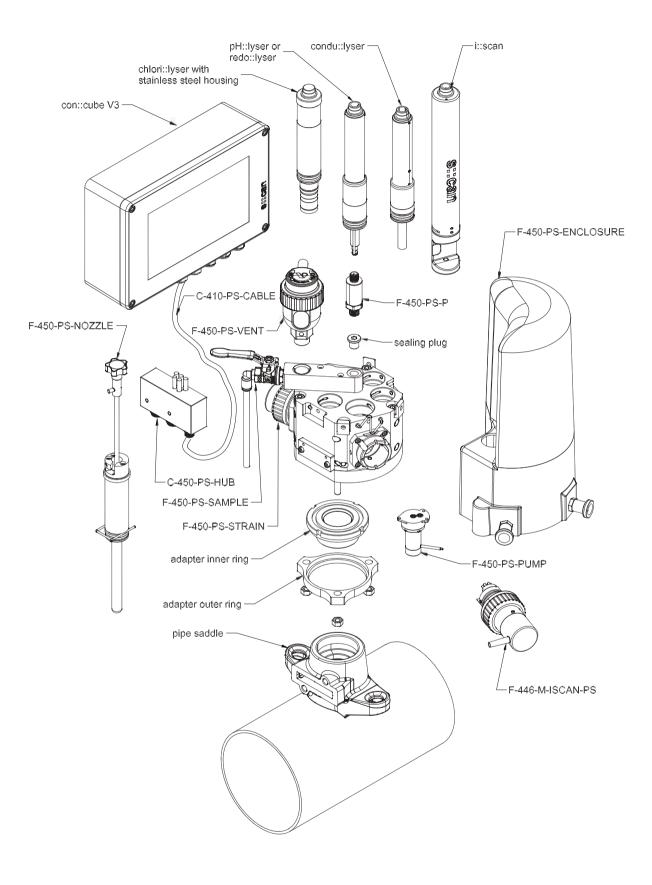
PS-SET-024

P-450-

part number	article name
D-315-xxx	con::cube
S-11-xx-moni	moni::tool Software
F-160-SP-	Hawle shut off pipe saddle DK75 - DK315, incl.
SET-DKxxx	saddle blade
F-160-SP-	Hawle shut off pipe saddle DN80 - DK600, incl.
SET-DNxxx	saddle blade
S-14-vali	vali::tool - s::can data validation software
S-15-ana	ana::tool - s::can event detection software









## **Monitoring Stations**





Monitoring station



Monitoring station

## micro::station

**PAA** 

**TSS** 

Color

рH

**ORP** 

02

03

H<sub>2</sub>S

**Alarms** 

Conductivity

**Temperature** 

**Fingerprints** 

FTU/NTU

The fully modular micro::station combines s::can instruments to a compact and versatile system. It presents a complete solution, as the user only has to connect water supply and -discharge ("plug & measure") in order to receive a previously unheard variety of immediately available information and parameters at no extra cost.

The s::can micro::station is designed for OnLine monitoring of water quality parameters in clean media, such as drinking water. The required components - spectro::lyser, s::can probes and controller - are factory assembled with all required flow cells, mounting fittings and pipework on a compact panel.

micro::station - the s::can solution for water analysis - compact and easy like never before.

## 1 Terminal

con::cube terminal with moni::tool software for data acquisition, data display and station control

## 2 Spectrometer probe

All s::can spectrometer probes are multiparameter instruments that can measure a variety of water quality parameters

### Possible parameters:

AOC, BOD, BTX, COD, color, DOC, FTU/NTU,  $\rm H_2S$ ,  $\rm NO_2$ -N,  $\rm NO_3$ -N,  $\rm O_3$ , TOC, TSS, UV254, Fingerprints and Spectral Alarms, Temperature and Pressure

## 3 Flow cell for spectrometer probe

Including auto brush cleaning device to provide cleaning of the optical measuring windows

## 4 System tubing

Included in panel assembly; Material PU, inside diameter 6 mm, outside diameter 8 mm

## 5 Flow detector

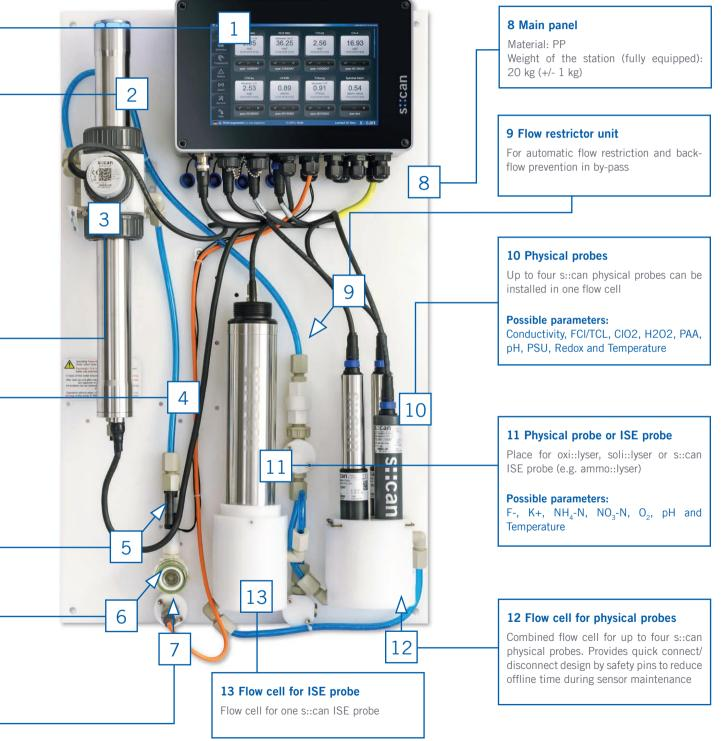
The flow detector is set to give an alarm if the flow rate decreases below a critical value

## 6 Inlet strainer

The inlet strainer ascertains that no coarse material enters the micro::station. With screw cap for sieve removal/cleaning

## 7 Pressure transmitter (optional)

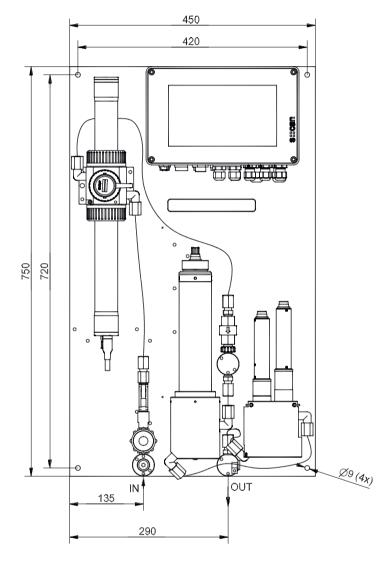
Mounting position for pressure transmitter

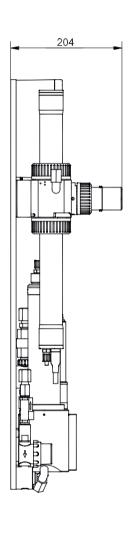


## micro::station

## Options for s::can micro::station

1 Terminal	con::cube V3
	con::lyte
2 Spectrometer probe	spectro::lyser V3
	carbo::lyser V3
	multi::lyser V3
	nitro::lyser V3
	ozo::lyser V3
	uv::lyser V3
	spectro::lyser (UV)
	Spectro::ryser (0 v)
3 Flow cell for spectrometer probe	flow-cell (by-pass fitting), POM-C (for pathlengths from 1 mm to 35 mm)
	flow-cell (by-pass fitting), POM-C (for pathlength 100 mm)
	flow-cell (by-pass fitting) autobrush, POM-C (for pathlength 35 mm)
	flow-cell (by-pass fitting) autobrush, POM-C (for pathlength 100 mm)
4 System tubing	inside diameter 6 mm, outside diameter 8 mm
5 Flow detector	flow detector
6 Inlet strainer	inlet strainer
7 Pressure transmitter	pressure transmitter for micro::station (optional)
8 Main panel	system panel micro::station US
o main paner	system panel micro::station EU
	system panel micro::station add-on module EU
	system panel micro::station add-on module US
9 Flow restrictor unit	automatic flow restrictor unit
	flow adjustment valve
10 Physical probes	pH::lyser
	redo::lyser
	condu::lyser
	chlori::lyser
	chlodi::lyser
	hyper::lyser
	peroxi::lyser
11 Physical probe or ISE probe	ammo::lyser eco
P. Carlo	ammo::lyser pro
	fluor::lyser
	oxi::lyser
	soli::lyser
12 Flow cell for physical probes	flow-cell for up to 4 s::can physical probes, POM-C
22	s::can physical probe flow-cell (by-pass setup), POM-C
13 Flow cell for ISE probe or physical probe	ammo::lyser flow-cell (by-pass setup), POM-C
	oxi::lyser flow-cell





## nano::station

TOC =

SAC

UV254

Color

TCI =

FCI

FTU/NTU

**Transmission** 

CIO2

H202

PAA

Conductivity

На

ORP

**Temperature** 

•

Alarms

The fully modular nano::station combines s::can instruments to a super-compact and versatile system. It presents a complete solution, as the user only has to connect water supply and -discharge ("plug & measure") in order to receive at no extra cost a previously unheard variety of immediately available information and parameters.

The s::can nano::stationwill revolutionize OnLine water quality monitoring: From very cost sensitive applications down to highly resolved "Smart Water Grids", in small unmanned plants, or even in single building protection.

The required components - i::scan, s::can probes and s::can controller - are factory assembled with required flow cells, mounting fittings and pipework on a super-compact panel.

The s::can nano::station - compact, precise and affordable!



nano::station with con::lyte

### 1 Terminal

With con::cube or con::lyte terminal. con::cube is equipped with moni::tool software for data acquisition, data display and station control

### 2 i::scan

One i::scan can be installed on every nano::station

### Possible parameters:

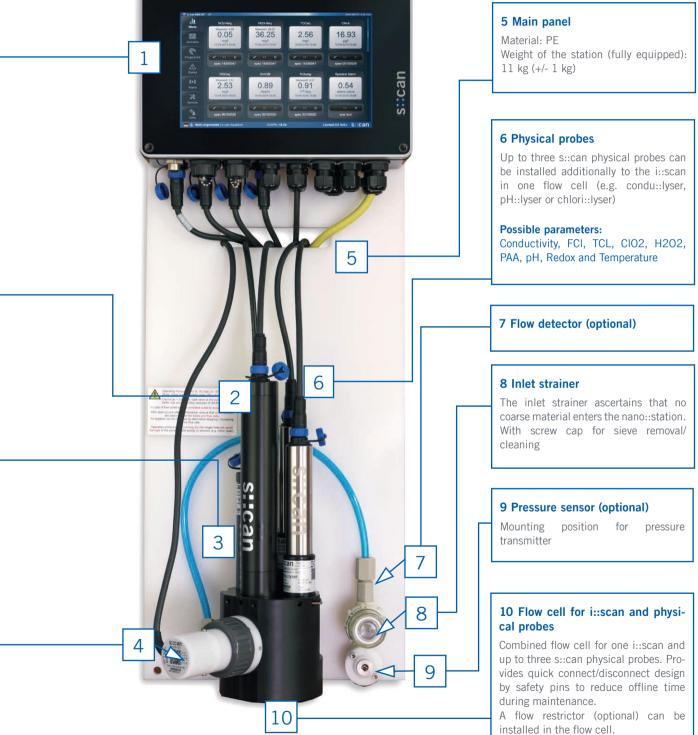
Color, FTU/NTU, UV254, TOC, DOC, Transmission

## 3 System tubing

Included in panel assembly; Material PU, inside diameter 6 mm, outside diameter 8 mm

### 4 Autobrush for i::scan

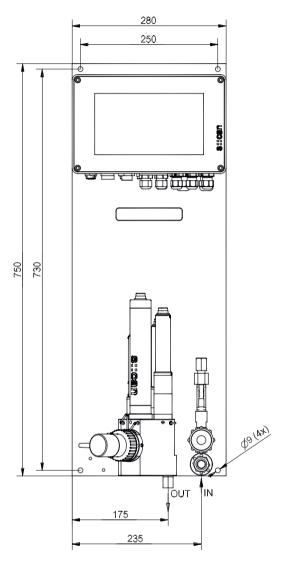
Provides automatic cleaning for i::scan

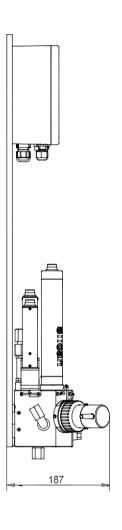


## nano::station

## Options for s::can nano::station

1 Terminal	con::cube V3, con::lyte	
2 i::scan	i::scan	
3 System tubing	inside diameter 6 mm, outside diameter 8 mm	
4 Autobrush	autobrush for i::scan	
5 Main panel	system panel nano::station US or system panel nano::station EU	
6 Physical probes	pH::lyser redo::lyser condu::lyser chlori::lyser chlodi::lyser hyper::lyser peroxi::lyser	
7 Inlet strainer	flow detector (optional)	
8 Inlet strainer	inlet strainer	
9 Pressure transmitter	pressure transmitter for nano::station (optional)	
10 Flow cell for physical probes and i::scan	flow-cell for i::scan and up to 3 s::can physical probes, POM-C	







## Spare Parts & Accessories





Reference electrode and ammonium electrode for ammo::lyser



ruck::sack - brush for submersed installation

## s::can flow-cell (by-pass setup), PVC (wastewater)

- side-by-side stackable flow cells for waste water applications (add-on dimension 177 mm)
- · cleaning with pressurized air possible

technical specification	
housing material	PVC
dimensions (width x height x depth)	ammo::lyser: 117 x 83 x 108 mm i::scan: 177 x 83 x 90 mm oxi::lyser: 177 x 117 x 141 mm physical probe: 177 x 95 x 111 mm spectrometer probe: 177 x 98 x 126 mm
process connection	G 1" inner thread
recomended flow	< 40 l/min
part number	F-48-ammo F-48-iscan F-48-oxi F-48-sensor F-48-spectro



recommended accessories	
part number	article name
F-48-process	process connection 1", PVC

## flow cell autobrush - for spectro::lyser V3 & V2 pathlength 35 mm

- for proper and easy flow-through installation of s::can spectrometer probes
- · for applications with frequent, automatic cleaning
- · cleaning of optical windows with rotating brush without demounting of spectrometer probe

technical specification	
power supply	12 VDC
assembling	ex works
housing material	POM-C
dimensions (width x height x depth)	74 x 132 x 153 mm
weight (min.)	1 kg
process connection	G 1/4"
installation / mounting	flow cell
operating temperature	0 40 °C
operating pressure	0 6 bar
ingress protection class	IP66
part number	F-446-1





recommended accessories		
part number	article name	
F-501-eco-us	System Panel micro::station US	
F-501-eco-eu	System Panel micro::station EU	
F-45-process	process connection 1/4" G	

## flow cell for four s::can physical probes

- for proper and easy flow-through installation of condu::lyser, chlori::lyser, redo::lyser and pH::lyser
- for applications without automatic cleaning in drinking water

technical specification	
housing material	POM-C
dimensions (Ø x I)	106 x 103
weight (min.)	1.05 kg
process connection	G 1/4", hose nozzle 7mm
installation / mounting	flow cell
operating temperature	0 50 °C
operating pressure	0 6 bar
part number	F-45-four

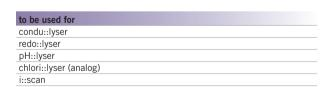
to be used for	
condu::lyser	
redo::lyser	
pH::lyser	
chlori::lyser (analog)	



## i::scan flow cell for up to 3 additional s::can probes

- · for proper and easy flow-through installation of one i::scan and up to three s::scan physical probes
- automatic cleaning with autobrush for i::scan available (optional)

technical specification	
housing material	POM-C
dimensions (Ø x I)	106 x 103
weight (min.)	1 kg (without autobrush)
process connection	G 1/4", hose nozzle 7mm
installation / mounting	flow cell
operating temperature	0 50 °C
operating pressure	0 6 bar
part number	F-46-four-iscan





recommended acc	essories	
part number	article name	
F-501-eco-us	System Panel micro::station US	
F-501-eco-eu	System Panel micro::station EU	
F-45-process	process connection 1/4" G	
F-45-strain	Inlet strainer	
F-446-m-iscan	i::scan autobrush for F-46-flow cells	

## ruck::sack

- · submersible Autobrush for spectrometer probes and i::scan
- exchangeable brushes for spectrometer probe with path length 35, 15, 5 mm and i::scan 35 and 5 mm
- · one basis module (motor unit) for all versions
- · shelter protects the brush from clogging

technical specification	
power supply	12 VDC
power consumption (typical)	150 mA (average)
power consumption (max.)	300 mA
cable length	8 m
housing material	POM-C
dimensions (width x height x depth)	182 x 46 x 36.5 mm
weight (min.)	750 g (incl. cable)
installation / mounting	submersed
operating pressure	0 0.5 bar
ingress protection class	IP68
storage temperature	-20 80 °C
storage humidity	0 95 %
part number	F-146-rs-35, F-146-rs-15, F-146-rs-05, F-146-rs-iscan-35, F-146-rs-iscan-05

	F-146-rs-iscan-35, F-146-rs-iscan-05
to be used for	
Spectrometer Probes	
i::scan	



recommended acce	3301163
part number	article name
F-146-brush-35	brush for ruck::sack 35 mm (spare part)
F-146-brush-15	brush for ruck::sack 15 mm (spare part)
F-146-brush-05	brush for ruck::sack 5 mm (spare part)
F-146-brush-iscan	brush for ruck::sack 35 mm i::scan (spare part)

## simple mounting for i::scan in-pipe installation

 for proper and easy in-pipe installation of one i::scan (for PE, PVC and PP pipes)

technical specification	
nousing material	POM and PP (saddle clamp)
dimensions (width x height x depth)	156 x 175 x 98 mm
veight (min.)	600 g
process connection	pipe outside diameter 110 mm
part number	F-140-iscan

t	to be used for	
i	i::scan	



## pressure mounting for i::scan in-pipe installation (i::scan removal under pressure)

- for proper and easy installation of one i::scan in a pressure pipe
- under pressure drilling of pipes possible (for PE, PVC, DCI, steel and AC pipes)
- the i::scan can be mounted and demounted under pressure without interruption of the water flow

technical specification	
housing material	stainless steel
dimensions (height)	550 mm (max.)
weight (min.)	5 kg
process connection	for DCI, steel and AC pipes: DN80 DN600 (others on request) for PE- and PVC-pipes: pipe outside diameter 75 315 mm
operating pressure	0 12 bar
part number	F-160-iscan

to be used for			
i::scan			





recommended accessories		
part number	article name	
F-160-SP- SET-DKxxx	Hawle shut off pipe saddle DK75 - DK315, incl. saddle blade	
F-160-SP- SET-DNxxx	Hawle shut off pipe saddle DN80 - DK600, incl. saddle blade	

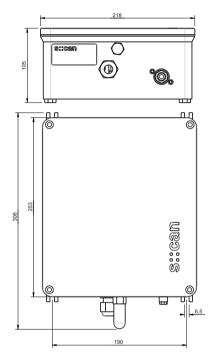
## s::can compressor

- provides compressed air for s::can spectrometer probes, oxi::lyser, soli::lyser and ammo::lyser™
- · removal of fouling using compressed air
- · aluminium housing IP65 for wall mounting
- · optional 12 VDC or 230/110 VAC version available
- · railing-mounting set available

technical specification	
power supply	type B32-230: 230 VAC type B32-110: 110 VAC type B32-012: 12 VDC
power consumption (typical)	AC 100 W DC 60 W (5.2A @ 12V)
power consumption (max.)	AC 100 W DC 180 W (15A @ 12V)
assembling	ex works
housing material	aluminium
dimensions (width x height x depth)	218 x 253 x 105 mm
weight (min.)	4.9 kg
process connection	1/4"
installation / mounting	Mounting bracket d6 / 0.25 dia
operating temperature	-10 40 °C
operating pressure	0 6 bar
ingress protection class	IP65
tank volume	0.4
charging time	typ. 25 sec
sound emission	60dB(A)
maintenance interval	1500 operating hours
storage temperature	-10 60 °C
storage humidity	0 95 %
conformity - EMC	EN 61326-1:2006
conformity - safety	EN 61010-1:2001
part number	B-32-230 B-32-110 B-32-012

to be used for	
ammo::lyser™ pro	
ammo::lyser™ eco	
oxi::lyser™	
spectro::lyser™ (UV)	
carbo::lyser™ II / III - V3	
multi::lyser™ IV - V3	
nitro::lyser™ II - V3	
ozo::lyser II - V3	
uv::lyser V - V3	





recommended ac	recommended accessories	
part number	article name	
B-44 B-44-2	cleaning valve	
C-31-eu	Optional 2 m power cable	
C-31-us	Optional 2 m power cable	

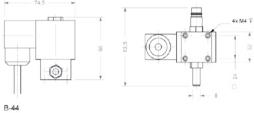
## cleaning valve

- · supports automatic cleaning of measuring elements of von s::can spectrometer probes, oxi::lyser, soli::lyser and ammo::lyser<sup>™</sup>
- · removal of fouling, sediments and clogging using compressed air or -water
- · version B-44-2 specially for use in comination with the s::can compressor

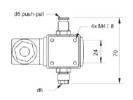
technical specification	
cable length	2.4 m (B-44) 1 m (B-44-2)
assembling	ex works
dimensions (width x height x depth)	85 x 75 x 70 mm
weight (min.)	500 g
process connection	B-44: pressure side DIN 7.2 coupling, at sensor direction ID 3/8" B-44-2: pressure side quick coupling d6x4, at sensor direction push-pull d6x4
ingress protection class	IP65
part number	B-44 B-44-2

recommended a	ccessories	
part number	article name	
B-41	s::can pressure connection set for V2 spectro::lyser and s::can sensors	









Spectrometer infrastructure		
part number	article name	
A-001-s	Inserts for optical pathlength 1 mm, stainless steel	
A-002-s	Inserts for optical pathlength 2 mm, stainless steel	
A-005-s	Inserts for optical pathlength 5 mm, stainless steel	
A-015-s	Inserts for optical pathlength 15 mm, stainless steel	
A-500-s	Inserts for optical pathlength 0.5 mm, stainless steel	
A-005-q	Inserts for optical pathlength 5 mm, stainless steel, special quarz windows	
A-015-q	Inserts for optical pathlength 15 mm, stainless steel, special quarz windows	
A-035-s	Cleaning insert for optical pathlength 35 mm, stainless steel	
E-421-2	Multifunctional slide for pathlength 100 mm	
E-431-1-iscan	multifunctional slide i::scan 35 mm	
E-431-2-iscan	multifunctional slide i::scan 5 mm	
E-421-V3	Multifunctional slide (for spectrometer V3 & V2 pathlength 0,5 mm to 35 mm)	
V3-logger	License fee for integrated data logger in spectro::lyser V3 or G::series V3	

Sensors infrastructure	
part number	article name
E-508-1/2-EL	Chlorine Dioxide electrolyte (spare part)
E-508-1/2-SET	Chlorine Dioxide membrane cap (spare part)
E-509-1/2-EL	Hydrogen Peroxide electrolyte (spare part)
E-509-1/2-SET	Hydrogen Peroxide membrane cap (spare part)
E-510-guard	Electrode protection shelter (spare part)
E-513-ORP	ORP & reference electrode for redo::lyser (spare part)
E-514-pH	pH & reference electrode for pH::lyser (spare part)
E-515-1/2-EL	Peracetic Acid electrolyte (spare part)
E-515-1/2-SET	Peracetic Acid membrane cap (spare part)
E-520-1/2-KIT	Free Chlorine electrolyte and membrane cap (spare parts)
E-525-1/2-KIT	Total Chlorine electrolyte and membrane cap (spare parts)
E-532-ise-K	potassium electrode for ammo::lyser™ (spare part, new)
E-534-ise-NH4	Ammonium electrode for ammo::lyser™ (spare part, new)
E-532-ise-N03	Nitrate electrode for ammo::lyser V1 (spare part, new)
E-532-ise-pH	pH electrode for ammo::lyser V1 (spare part, new)
E-532-ise-ref	reference electrode for ammo::lyser V1 (spare part, new)
E-532-tool	Tool for s::can ISE probes (spare part)
E-533-ise-Cl	Chloride electrode for ammo::lyser V2 (spare part, new)
E-533-ise-K	Potassium electrode for ammo::lyser V2 (spare part, new)
E-535-ise-NH4	Ammonium electrode for ammo::lyser V2 (spare part, new)
E-533-ise-N03	Nitrate electrode for ammo::lyser V2 (spare part, new)
E-533-ise-pH	pH electrode for ammo::lyser V2 (spare part, new)
E-533-ise-ref	Reference electrode for ammo::lyser V2 (spare part, new)
E-542-ise-F	Fluoride electrode for fluor::lyser V1 (spare part, new)
E-543-ise-F	Fluoride electrode for fluor::lyser V2 (spare part, new)
E-632-ise	Refurbishment of ionselective electrodes for s::can ISE probes
E-632-ise-K	Refurbished Potassium electrode for ammo::lyser V1 (spare part, refurbished)
E-634-ise-NH4	Refurbished Ammonium electrode for ammo::lyser V1 (spare part, refurbished)
E-632-ise-N03	Refurbished Nitrate electrode for ammo::lyser V1 (spare part, refurbished)
E-633-ise-K	Refurbished Potassium electrode for ammo::lyser V2 (spare part, refurbished)
E-635-ise-NH4	Refurbished Ammonium electrode for ammo::lyser V2 (spare part, refurbished)
E-633-ise-N03	Refurbished Nitrate electrode for ammo::lyser V2 (spare part, refurbished)

Cleaning & Pressur	leaning & Pressure Devices						
part number	article name						
B-44	Cleaning valve						
B-44-2							
B-32-230	s::can compressor						
B-32-110							
B-32-012							
B-32-m-012	Motor unit for compressor (12 VDC)						
B-32-m-110	Motor unit for compressor (110 VAC)						
B-32-m-230	Motor unit for compressor						
B-32-service	Service kit for s::can compressed air supply						
B-41	s::can pressure connection set for V2 spectro::lyser and s::can sensors						
B-43-2	10 x desiccant						
B-45-V2	PVC clips (spare part for V2 spectro::lyser), set of 2						
B-60-1	Cleaning brush for pathlength < 15 mm						
B-60-2	Cleaning brush for pathlength < 2 mm						
B-61-1	Cleaning agent						

Terminals

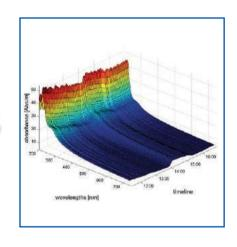
Cables & Power Supply	
part number	article name
C-220-V3	20 m extension cable for s::can spectrometer probe V3 (M12-plug, Ethernet, 12 VDC)
C-210-V3	10 m extension cable for s::can spectrometer probe V3 (M12-plug, Ethernet, 12 VDC)
C-32-MIL	Adapter cable to connect a V2 spectrometer (MIL) to V3 Terminal (M12)
C-32-V3	Adapter cable to connect a V3 spectrometer (M12) to V2 Terminal (MIL Plug)
C-1-010-sensor	1 m connection cable for s::can physical and ISE probes
C-210-sensor	10 m extension cable for s::can physical probes and s::can ISE probes
C-210-spectro	10 m extension cable for s::can™ spectrometer probes
C-220-sensor	20 m extension cable for s::can physical probes and s::can ISE probes
C-220-spectro	20 m extension cable for s::can™ spectrometer probes
C-230-sensor	30 m extension cable for s::can physical probes and s::can ISE probes
C-230-spectro	30 m extension cable for s::can™ spectrometer probes
C-31-eu	Optional 2 m power cable
C-31-us	Optional 2 m power cable
C-41-hub	Distribution box for additional sensors such as i::scan, sensors & ISE probes (3 x IP67 sys plug connections, RS485, 12 VDC) incl. C-1-010-sensor

<b>Operation, Visualisation</b>	Operation, Visualisation and Additional Interfaces						
part number	article name						
D-315-3GLX	Worldwide 3D internet connection via Quad-band HSPA (up to 5.7 Mbps/21 Mbps)						
D-303-LX	Linux Application Licence (obligatory to D-330)						
D-315-antenna-plug	Internal antenna adapter cable and connector, option for con::cube						
D-315-antenna-pro	External, high range antenna option for con::cube, incl. 10 m extension cable						
D-315-in-mA	2 analogue inputs (input module), provides 2 analogue inputs (4-20mA) for integration of 3rd party readings						
D-315-in-relay	2 digital inputs (input module), provides 2 digital IN (5-24V) for integration of 3rd party readings						
D-315-out-mA	2 analogue outputs (output module), provides data transfer to PLC systems						
D-315-out-profibus	provides Profibus DPV0 for data transfer to PLC systems						
D-315-out-relay	4 digital outputs (output module), provides 4 configurable relay contacts 1A						
D-315-out-	SDI 12 (output module), provides SDI 12 for data transfer to PLC systems						
SDI12							
D-319-logger	Datalogger option for con::lyte						
D-319-out-mA	2 x 4 - 20 mA (output module for con::lyte)						
D-319-out-profibus	Profibus (output module for con::lyte)						
D-320-out-mA	License for 3 analog outputs (4-20 mA) for con::lyte pro						
D-320-PID	3 x PID control output for con::lyte D-320						
D-320-out-modbus	Modbus (software license for con::lyte D-320)						

Installation	
part number	article name
F-51	weather shield for s::can terminals
F-110-iscan	carrier i::scan, for easy horizontal attachment
F-110-V3	carrier s::can spectrometer V3 & V2 probe, 45°
F-11-oxi-ammo	carrier oxi::lyser / soli::lyser / s::can ISE probes
F-120-iscan	carrier i::scan, for easy vertical attachment
F-120-V3	carrier s::can spectrometer V3 & V2 probe, vertical attachment
F-12-sensor	carrier s::can physical probes
F-130-iscan	carrier i::scan, for easy 45° attachment
F-140-iscan	simple mounting for i::scan in-pipe installation
F-146-brush-05	brush for ruck::sack 5 mm (spare part)
F-146-brush-15	brush for ruck::sack 15 mm (spare part)
F-146-brush-35	brush for ruck::sack 35 mm (spare part)
F-146-brush-iscan-35	brush for ruck::sack 35 mm ::scan (spare part)
F-146-brush-iscan-05	brush for ruck::sack 5 mm i::scan (spare part)
F-146-retro-05	ruck::sack retrofitting set to 5 mm OPL
F-146-retro-15	ruck::sack retrofitting set to 15 mm OPL
F-146-retro-35	ruck::sack retrofitting set to 35 mm OPL
F-146-rs-35,	ruck::sack
F-146-rs-15,	
F-146-rs-05,	
F-146-rs-iscan-35,	
F-146-rs-iscan-05	
F-15	fixing adapter - stainless steel
F-160-iscan	In-pipe Hawle i::scan fixture (ideal for -000 i::scan version), i::scan removal under pressure, for DN 80-600
	pipes, pipe saddle must be ordered separately!
F-445-2	flow cell - for pathlength 100 mm
F-446-V3	flow cell AutoBrush, POM-C (for spectrometer V3 & V2 pathlength 35 mm)
F-446-2	flow cell autobrush - for spectro::lyser™ pathlength 100 mm
F-446-brush	brush for flow-cell AutoBrush (spare part)
F-446-brush-iscan	brush for flow-cell AutoBrush i::scan (spare part)
F-446-m	brush unit for flow-cell AutoBrush (spare part)
F-446-m-iscan-dw	brush unit for flow-cell Auto-Brush i::scan
F-45-alarm	Flow detector unit
F-45-ammo	flow cell for ammo::lyser™
F-45-flow-1	Automatic flow control unit
F-45-four	flow cell for four s::can physical probes
F-45-oxi	flow cell for oxi::lyser™ and soli::lyser
F-45-process	process connection 1/4" G
F-45-sensor	flow cell for s::can sensor
F-45-strain	Inlet strainer
F-45-valve	Flow adjustment valve
F-46-four-iscan	i::scan flow cell for up to 3 additional s::can probes
F-46-iscan	i::scan flow-cell (by-pass setup), Pom-C, without cleaning
F-48-ammo	ammo::lyser flow-cell (by-pass setup), PVC
F-48-iscan	flow cell for i::scan (waste water), PVC
F-48-oxi	oxi::lyser or soli::lyser flow-cell (by-pass setup), PVC
F-48-process	process connection 1", PVC
F-48-sensor	s::can Sensor flow-cell (by-pass setup), PVC
F-48-V3	spectrometer V3 & V2 flow-cell (bypass setup), PVC
F-500-p	Pressure Sensor for micro::station
F-500-pump	Drinking water pump for micro::station
F-500-service-set	Service set for micro::station
F-501-eco-eu	System Panel micro::station EU
F-501-eco-us	System Panel micro::station US
F-502-eco-eu	System Panel micro::station add-on module EU
F-502-eco-us	System Panel micro::station add-on module US
F-506-panel-eu	System panel nano::station EU
F-506-panel-us	System panel nano::station US
F-508-panel	System panel waste water micro::station
F-160-SPSET-DKxxx	Hawle shut off pipe saddle DK75 - DK315, incl. saddle blade (for PE and PVC pipes)
F-160-SPSET-DNxxx	Hawle shut off pipe saddle DN80 - DK600, incl. saddle blade (for ductile iron pipes)
F-445-V3	Flow-cell (by-pass fitting), Pom-C (for spectrometer V3 & V2 pathlengths from 1 mm to 35 mm)
F-446-V3-ti	Flow-cell (by-pass fitting) AutoBrush, Pom-C (for spectrometer V3 & V2 pathlength 35 mm) titanium version
F-446-2	flow cell autobrush - for spectro::lyser™ pathlength 100 mm
F-110-V3	Carrier s::can spectrometer V3 & V2 probe, for easy 45 degree attachment
F-120-V3	Carrier s::can spectrometer V3 & V2 probe, for easy vertical attachment



## Services & Solutions



## parameter X1

- · individual local calibration by s::can Support
- · based on chemometric methods (PCA/PLS), incl. statement of statistical quality
- · s::can feasibility study A-xf and validated laboratory results are precondition
- · individual quotation from s::can Sales & individual clarification by s::can Support precondition

technical specification	
part number	A-x1

## feasibilty study

- · individual, substance specific spectral analysis by s::can Support
- · prediction of substance-specific range & precision in distilled water
- · considering possible background of solids
- · recommendation of optical pathlength & possible standard applications, incl. scientific report
- · no on-site sampling necessary
- · background of solids required
- · precondition for contamispec validation & parameter X

technical specification							
part number	A-xf						

## 1 hour consulting, data handling

· 1 hour consulting, data handling

technical specification	
part number	I-C

## start up deployment of one s::can monitoring system on site

· start up deployment of one s::can monitoring system on site

technical specification	
part number	1-1

## 1 hour service

· 1 hour service

technical specification	
part number	I-S

## 1 hour engineer, service on site

· 1 hour engineer, service on site

technical specification
nort number

part number I-T

## 3 years service i::scan

· 3-year check and service of i::scan incl. 3-year warranty extension

## technical specification

part number X-03-iscan

## 3 years service spectro::lyser

· 3-year check and service of spectro::lyser incl. 3-year warranty extension

## technical specification

part number X-03-spectro

## assembly of s::can systems

- · mounting of flow-cells on system panel
- · mounting of terminals and additional components on system panel / weather shield
- · wiring of autobrush / cleaning valve / pressure sensor / flow detector
- · obligatory for s::can micro::station

## technical specification

part number X-sys-assy

## configuration of s::can systems

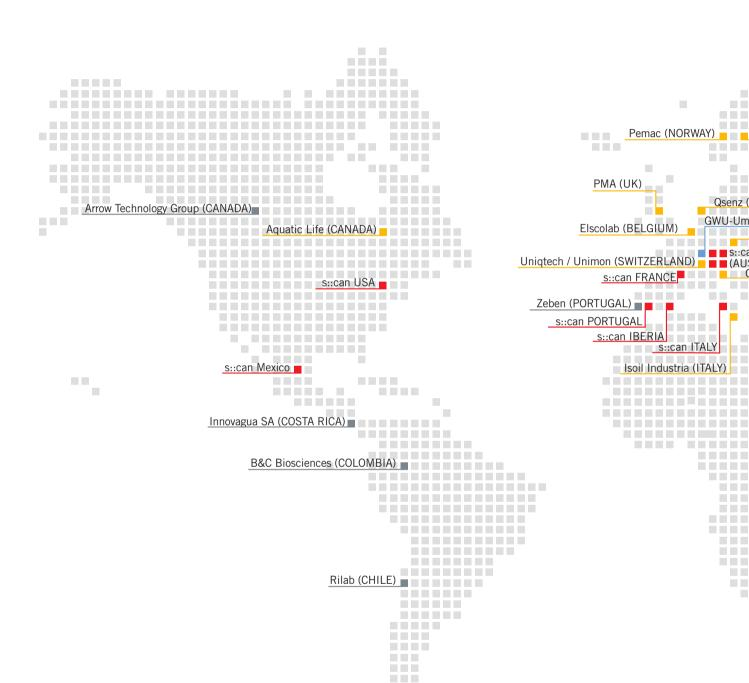
- · initialisation of all s::can probes and initialisation of all parameters
- · initialisation of autobrush / cleaning valve / pressure sensor / flow detector
- · check of system configuration and test certificate

tech	nical	S	pe	CI	tıc	at	ıor	1

part number X-sys-config



## Sales Partners



STATUS :: Headquarters, Representative Office, Affiliate

STATUS :: Platinum Sales PartnerSTATUS :: Gold Sales PartnerSTATUS :: Silver Sales Partner



## s::can Sales Partners

AT	HEADQUARTERS ADDRESS	s::can GmbH Brigittagasse 22-24 1200 Vienna, AUSTRIA	AE	UNITED ARAB EMIRATES	Chemistry For Life Co. LLC
	CONTACT PHONE	Mr. Robert Wurm +43 / 1 / 219 73 93		ADDRESS: CONTACT	Amana Allah Ahli - Deira Al Murur - Dubai Mr. Xavier Craysac
	FAX EMAIL	+43 / 1 / 219 73 93-12 sales@s-can.at		PHONE FAX	+971 4 321 82 20
	WEB	www.s-can.at		EMAIL	+971 4 343 51 58 info@chemistrv-for-life.com
				WEB	http://www.chemistry-for-life.com
CN	CHINA ADDRESS	s::can China Representative Office Rm D/17F Building B, 1118 Changshou Rd. 200042 Shanghai		STATUS AUSTRIA	Gold Sales Partner  Erber Handel
	CONTACT	Mr. Li Xiao		ADDRESS	Linzer Straße 62, 3382 Loosdorf
	PHONE	(+86-21) 34060311		CONTACT PHONE	Mr. Raimund Erber +43 / 664 / 416 12 14
	FAX EMAIL	(+86-21) 34060311-811 lxiao@s-can.cn		FAX	+43 / 2754 / 21 26
	WEB	www.s-can.cn		EMAIL	office@erber.co.at
	STATUS	Representative Office		WEB STATUS	www.erber.co.at Gold Sales Partner (East)
ES	SPAIN ADDRESS	s::can Iberia Sistemas de Medición S.L.U. Ciutat de Granda 28 bis, 1a planta	AT	AUSTRIA	Cell GmbH
	CONTACT	08005 Barcelona Mr. Jordi Raich		ADDRESS PHONE	Rummerweg 1, 5600 St. Johann im Pongau +43 / 6412 / 212 45
	PHONE	+ 34 930 218 447		EMAIL	office@cell.cc
	EMAIL	sales@s-can.es		WEB	www.cell.cc
	WEB STATUS	www.s-can.at Affiliate		STATUS	Gold Sales Partner (West)
		Ailliate	AU	AUSTRALIA	John Morris Group
FR	FRANCE	s::can France SARL		ADDRESS	61-63 Victoria Avenue, Chatswood, NSW 2067
	ADDRESS	370 route de Saint Canadet		PHONE EMAIL	+61 (02) 9496 4200
	CONTACT	13100 Aix en Provence Mr. Philippe Marinot		WEB	info@johnmorrisgroup.com https://www.johnmorrisgroup.com
	PHONE	+ 33 (0) 4 42 20 35 01		STATUS	Gold Sales Partner
	FAX	+ 33 (0) 9 82 25 35 01		DELOUIM	EL LL V
	EMAIL WEB	sales@s-can.fr www.s-can.fr	BE	BELGIUM ADDRESS	Elscolab n.V. Hogenakkerhoekstraat 14, 9150 Kruibeke
	STATUS	Affiliate		CONTACT	Mr. Dirk Vleminckx
				PHONE	+32 / 3 / 250 15 70
IT	ITALY	s::can in Italy		FAX EMAIL	+32 / 3 / 252 87 83 elscolab@elscolab.com
	CONTACT PHONE	Mr. Alessandro Morra +39 333 983 5634		WEB	www.elscolab.com
	EMAIL	amorra@s-can.at		STATUS	Gold Sales Partner
	WEB	www.s-can.at	DC	DILLCADIA	Colontant DC LTD
	STATUS	Regional Sales Manager	В	BULGARIA ADDRESS	Scientact BG LTD 46, Prof. Kiril Popov Str, 1734
MX	MEXICO	s::can in Mexico			Sofia, Studentski Grad
	CONTACT	Efrain Hernández Reyes		CONTACT	Mr. Dimitris Kouvas
	PHONE EMAIL	+52 (55) 4044 8729 sales@s-can.mx		PHONE MOBILE	+359 24 68 48 67 +359 89 36 15 770 - 71
	WEB	www.s-can.mx		EMAIL	bg@scientact.com
	STATUS	Affiliate		WEB	www.scientact.com
DT	DODTLICAL	s::can in Portugal		STATUS	Silver Sales Partner
r i	PORTUGAL CONTACT	Mr. Vincenzo Rocca	CA	CANADA	Arrow Technology Group
	PHONE	+351 91 569 4663		ADDRESS	11432 215 Street (Winterburn Rd.),
	EMAIL	vrocca@s-can.at www.s-can.at		CONTACT	T5S 2Y3, Edmonton, Alberta
	WEB STATUS	Regional Sales Manager		CONTACT PHONE	Lyndon Lobo +1 / 780 / 701 40 50
				FAX	+1 / 780 / 239 83 19
US	USA	s::can Measuring Systems LLC		EMAIL	lyndon@atg.net
	ADDRESS	38C George Leven Drive North Attleboro, MA 02760		WEB STATUS	www.atg.net Silver Sales Partner
	PHONE	+1 (888) 694-3230			Silver Sales i artifer
	FAX	+1 (888) 469-5402	CA	CANADA	Aquatic Life Ltd.
	EMAIL	sales@s-can.us		ADDRESS	34 Alexander Avenue
	WEB STATUS	www.s-can.us Affiliate		CONTACT	ROE 1LO Pinawa, MB Mr. Jeff Simpson
				PHONE	+1 / 204 / 753 52 70
::	REST OF THE WORLD			FAX	+1 / 204 / 753 20 82
	ADDRESS	Brigittagasse 22-24 1200 Vienna		EMAIL WEB	aquatic@aquaticlife.ca www.aquaticlife.ca
	CONTACT	Mr. Robert Wurm		STATUS	Gold Sales Partner
	PHONE	+43 / 1 / 219 73 93			
	FAX	+43 / 1 / 219 73 93-12			
	EMAIL WEB	sales@s-can.at www.s-can.at			
	STATUS	Headquarter			

- STATUS :: Headquarters, Representative Office Affiliate
- STATUS :: Platinum Sales Partner
  STATUS :: Gold Sales Partner
  STATUS :: Silver Sales Partner

СН	SWITZERLAND ADDRESS CONTACT PHONE FAX EMAIL WEB STATUS	Uniqtech /Unimon GmbH Vorbühlstrasse 21, CH-8962 Bergdietikon Ms. Martina Hofer + 41 43 444 95 56 + 41 43 444 95 86 info@unimon.ch www.unimon.ch Gold Sales Partner	GR	GREECE ADDRESS CONTACT PHONE FAX EMAIL WEB STATUS	Scientact SA 16 Kanari St., 55644 Thessaloniki Mr. Dimitris Kouvas +30 / 2310 / 946 126 +30 / 2310 / 947 005 dgk@scientact.com.gr http://www.scientact.com.gr Silver Sales Partner
CL	CHILE ADDRESS CONTACT PHONE FAX EMAIL WEB STATUS	Carlos Rivas Padilla y Cia. Ltda Escanilla 1176, Independencia, Santiago de Chile Mr. Carlos Rivas +56 / 2 / 2688 2010 +56 / 2 / 2688 2010 info@rilab.cl www.rilab.cl Silver Sales Partner	ID	INDONESIA ADDRESS: PHONE FAX EMAIL WEB STATUS	Has Environmental Ruko Mega Cempaka Mas Blok i No.12, Jl. Letjend Soeprapto – Jakarta Pusat +62 21 429 0000-7 +62 21 426 4624 info@has-environmental.com www.has-environmental.com Gold Sales Partner
СО	COLOMBIA ADDRESS CONTACT PHONE FAX EMAIL WEB STATUS	B&C Biosciences Ldta. Cra. 19 No. 58A, 75 Bogota Mr. Jaime Wilson Velandia +57 / 1 / 349 04 75 +57 / 1 / 349 04 78 byc@bycenlinea.com www.bycenlinea.com Silver Sales Partner	IN	INDIA ADDRESS: CONTACT PHONE FAX EMAIL WEB STATUS	Aaxis Nano Technologies SCF 78, 2nd Floor, Phase 2, SAS Nagar District Mohali, State Punjab, 160055 Mr. Sanjeev Gogia +91 / 172 / 5098279 +91 / 9216745369 info@aaxisnano.com www.aaxisnano.com Gold Sales Partner
CR	COSTA RICA ADDRESS CONTACT PHONE FAX EMAIL WEB STATUS	Innovagua SA 100 m Norte de Proursa, Diagonal AyA, Ipís, Goicoechea, 10805 San José Mr. Kenneth Mena +506 / 2245 0269 +506 / 2245 0270 ventas@innovagua.com www.innovagua.com Silver Sales Partner	IL	ISRAEL ADDRESS: CONTACT PHONE EMAIL WEB STATUS	Dionyx Liquid Analysis Ltd. Hasadna 13 Street 4365006 Ra'anana Mr. Leon Foror +972 9 886 6052 leon@dionyx.co.il www.dionyx.co.il Gold Sales Partner
CZ	CZ CZECH REPUBLIK ADDRESS CONTACT PHONE FAX EMAIL WEB STATUS	ECM ECO Monitoring, s. r. o Dobrá 240 73951 Dobrá Mr. Peter Smitek +420 / 558 / 60 17 27 +420 / 558 / 60 17 20 ecmdobra@ecomonitoring.cz www.ecomonitoring.cz Silver Sales Partner	IT	ITALY ADDRESS: CONTACT PHONE FAX EMAIL WEB STATUS	Isoil Industria spa Via F.IIi Gracchi, 27 20092 Cinisello Balsamo MI Mr. Roberto Vesprini +39 02 660 272 38 +39 02 660 272 88 vendite@isoil.it www.isoil.it Gold Sales Partner
DE	GERMANY ADDRESS CONTACT PHONE FAX EMAIL WEB STATUS	GWU-Umwelttechnik GmbH Bonner Ring 9 50374 Erftstadt Mr. Philipp Clemens +49 / 2235 / 955 22-0 +49 / 2235 / 955 22-99 wasser@gwu-group.de www.gwu-group.de Platinum Sales Partner	JP	JAPAN ADDRESS: CONTACT PHONE FAX EMAIL WEB STATUS	Ebara Jitsugyo Co. Ltd. Environmental Measuring Instrument Technology Center 2-3-12 Kurigi, Asao-ku, Kawasaki-shi, 215-0033 Kanagawa Mr. Masahiro Kanai +81 / 44 / 981 05 60 +81 / 44 / 981 05 61 kanai@ejk.co.jp www.ejk.co.jp Gold Sales Partner
FI	FINLAND ADDRESS CONTACT PHONE FAX EMAIL WEB STATUS	Luode Consulting Sinimaentie 10 B 02630 Espoo Mr. Mikko Kiirikki +358 / 40 / 867 83 66 - mikko.kiirikki@luode.net www.luode.net Gold Sales Partner	KR	KOREA ADDRESS CONTACT PHONE FAX EMAIL WEB STATUS	Dong Moon ENT Co., Ltd #501, #503~#505, Woolim e-Biz Center II, 12, Digital-ro 33-gil, Guro-gu, Seoul, 08377 Mr. Song Yo III +82 / 2 / 890 35 91 +82 / 2 / 890 35 90 dongmoonent@naver.com http://www.dongmoonent.co.kr Gold Sales Partner
GB	UNITED KINGDOM ADDRESS: CONTACT PHONE FAX EMAIL WEB STATUS	PMA, Process Measurement & Analysis Ltc Brook Mills House, Carr Lane, Slaithwaite, Huddersfield, West Yorkshire HD7 5BQ Mr. Chris Bristow +44 / 1484 / 84 37 08 +44 / 1483 / 84 36 89 sales@processmeasurement.uk.com www.processmeasurement.uk.com Gold Sales Partner		MALAYSIA ADDRESS CONTACT PHONE FAX EMAIL WEB STATUS	Lab-Environ Instruments Sdn Bhd C-3A-6, Kuchai Exchange, No. 43 Jalan Kuchai Maju 13 58200 Kuala Lumpur Mr. Range Lee Kwong Leng +60 / 3 / 798 434 58 +60 / 3 / 798 317 44 sales@lab-environ.com www.lab-environ.com Gold Sales Partner

NL	NETHERLANDS ADDRESS CONTACT PHONE EMAIL WEB STATUS	Qsenz B.V. Maricoweg 15A 1791 MD - Den Burg - Texel Mr. Ewout Riteco +31 / 222 76 00 16 ewout.riteco@qsenz.nl www.qsenz.nl Gold Sales Partner	SG	SINGAPORE ADDRESS PHONE FAX EMAIL WEB STATUS	Tritech SysEng PTE Ltd. 31 Changi South Avenue 2, Tritech Building +65 62 87 57 10 +65 62 87 08 93 syseng@singnet.com.sg www.syseng.com.sg Silver Sales Partner
NO	NORWAY ADDRESS: CONTACT PHONE FAX EMAIL WEB STATUS	Pemac AS Barstølveien 50F, P.O. Box 9038 4696 Kristiansand Mr. Hallgeir Hallsteinsen +47 / 38 / 05 61 00 +47 / 38 / 05 61 00 hallgeir@pemac.no www.pemac.no Gold Sales Partner	SK	SLOVAKIA ADDRESS: CONTACT PHONE FAX EMAIL WEB STATUS	ECM ECO Monitoring, a. s. Nevädzová 5 82101 Bratislava Mr. Michal Ruzicka +421 / 2 / 43 42 94 17 +421 / 2 / 43 42 74 65 ecm@ecm.sk www.ecomonitoring.com Gold Sales Partner
NZ	NEW ZEALAND ADDRESS: CONTACT PHONE EMAIL WEB STATUS	Aquaero New Zealand Ltd 129 Shackleton Road, Mount Eden Auckland Mr. Tara Okan +64 21 2233920 tara@Aquaero.co.nz https://www.linkedin.com/company/ aquaero-new-zealand/ Gold Sales Partner	TR	TURKEY ADDRESS CONTACT PHONE FAX EMAIL WEB STATUS	Enotek Müh. ve Danismanlik Hiz. Ltd. Sti. Fulya Mah., Şenol Sok. Feride İş Merkezi No:3 D:5, 34394 Şişli/İstanbul / Turkey Su Atıksu Takımı +90 / 212 28 812 58 +90 / 212 27 558 93 suatiksu@enotek.com.tr www.enotek.com.tr Silver Sales Partner
	OMAN ADDRESS: CONTACT PHONE EMAIL WEB STATUS	Chemistry For Life Co. LLC Ghala Industrial Area, P.O BOX 1393 133 Muscat Mr. Xavier Craysac +968 / 990 / 423 70 xavierc@chemistry-for-life.com http://www.chemistry-for-life.com Gold Sales Partner	TW	TAIWAN, CHINA ADDRESS: CONTACT PHONE FAX EMAIL WEB STATUS	Grand Tech (T.F.) Co., Ltd.  18F2, No. 157, Section 2, Wenhua 2nd Road, Linkou District, New Taipei City 244  Mr. Kuan-Yi Ke +886 / 2 / 86 01 36 63 +886 / 2 / 86 01 36 65 grand-tech@grand-tech.com.tw www.grand-tech.com.tw Gold Sales Partner
PT	PORTUGAL ADDRESS: CONTACT PHONE FAX EMAIL WEB STATUS	Zeben – Sistemas Electrónicos Lda. Travessa de Baixo, nº5, 4935-571 Castelo do Neiva, Viana do Cas Mr. Adélio Neto +351 253 818 850 +351 253 818 851 geral@waterfix.pt www.waterfix.pt Silver Sales Partner		SOUTH AFRICA ADDRESS CONTACT PHONE FAX EMAIL WEB	Action Instruments SA CC 7th Floor Everite House, 20 de Korte Street, Braamfontein 2001 Johannesburg Mr. Peter Fleming +27 / 11 / 403 22 47 +27 / 11 / 403 02 87 info@aisa.co.za www.aisa.co.za
RO	ROMANIA ADDRESS CONTACT PHONE EMAIL WEB STATUS	TehnoInstrument Impex Srl Laboratorului Street, no. 31B 100301 Ploiesti jud. Prahova Mr. Sebastian Codescu +40 722 559 754 office@tehnoinstrument.ro www.tehnoinstrument.ro Gold Sales Partner		STATUS	Silver Sales Partner
RU	RUSSIA ADDRESS PHONE EMAIL WEB STATUS	LLC "Ecostroi-Project" 34, Yelizarova Ave., Büro 301, 192148 St. Petersburg +7 / 812 / 333 41 18 I.prokhorenko@europumps.ru ecostroipro.ru Silver Sales Partner			
RU	RUSSIA ADDRESS CONTACT PHONE EMAIL WEB STATUS	Europumps LLC Naya st., 70, BC Zhulebino, 9f 09431 Moscow Mr. Leonid Prokhorenko +7 495 782-3083, add. 133 I.prokhorenko@europumps.ru www.europumps.ru/ Silver Sales Partner			
SE	SWEDEN ADDRESS CONTACT PHONE EMAIL WEB STATUS	Luode Consulting Ronnebyvägen 2, 12152 Johanneshov Mr. Niklas Strömbeck +46 / 70 / 850 96 69 niklas.strombeck@luode.net www.luode.net Gold Sales Partner			

abbreviation list		
est	estimated	
f	filtered	
eq	equivalent	
color app	color apparent	
color tru	color true (filtered)	



All units are in millimeter.
Subject to misprint or typographical errors.
We worked with greatest accuracy though data can be outdated.
We do not take any liability for content and data.
© s::can GmbH
Release: October 2020



### **HEADQUARTERS**

s::can GmbH Brigittagasse 22-24 1200 Vienna, AUSTRIA T: +43 / 1 / 219 73 93 F: +43 / 1 / 219 73 93-12 sales@s-can.at www.s-can.at

## **PORTUGAL**

s::can Contact Portugal Vincenzo Rocca T: +351 91 569 4663 vrocca@s-can.at Status: Regional Sales Manager

### CHINA

Rm D /17F Building B 1118 Changshou Rd. 200042 Shanghai T: (+86-21) 34 06 03 11 F: (+86-21) 34 06 03 11 Ixiao@s-can.cn www.s-can.cn Status: Representative Office

### **SPAIN**

s::can Iberia Sistemas de Medición S.L.U.
Ciutat de Granada 28 bis,
1a Planta, 08005 Barcelona
P: +34 930 218 447
sales@s-can.es
www.s-can.es
Status: Affiliate

### FRANCE

s::can France SARL 370 route de Saint Canadet 13100 Aix en Provence P: + 33 4 42 20 35 01 F: + 33 9 82 25 35 01 sales@s-can.fr www.s-can.fr Status: Affiliate

### USA

s::can Measuring Systems LLC 38C George Leven Drive North Attleboro, MA 02760 T: +1 (888) 694-3230 F: +1 (888) 469-5402 sales@s-can.us www.s-can.us Status: Affiliate

### ITALY

s::can Contact Italien Alessandro Morra T: +39 333 983 5634 amorra@s-can.at Status: Regional Sales Manager

### MEXICO

s::can Mexico Sistemas de Medición S. de R.L. de C.V sales@s-can.mx www.s-can.mx Status: Affiliate

